A Weekly e-Publication by SHAREINVESTOR.com

Seven Malaysian FRIDAY 12 AUGUST 2022 FRIDAY 12 AUGUST 2022 FRIDAY 12 AUGUST 2022 Via email, every Friday Rest Under A Billion 2022 list (page 19)

- O3 LEADERBOARD
- 05 SHARIAH HOT STOCKS
- **06** COMPANY SPOTLIGHT
- O8 SHARIAH MOMENTUM UP STOCKS
- 10 NON SHARIAH HOT STOCKS
- 12 UP TRENDING STOCKS

- 14 GROWTH STOCKS
- 15 DIVIDEND STOCKS
- 16 BROKERS' CALL
- 17 LONG COMPANIES
- 19 MARKET SENTIMENTS
- 25 REGIONAL MARKETS

- 26 BEHIND THE ACTION
- 31 FROM THE OBSERVER
- 36 SPECIAL EVENT
- 39 INSIDER ACTIVITY
- 42 INVESTOR RELATIONS
- 44 CAREERS AT SHAREINVESTOR



Invest with Knowledge

CORPORATE

Managing Director (Malaysia) & Publisher **Edward Stanislaus**

edward@shareinvestor.com

SALES & MARKETING

Director Elizabeth Tan

elizabeth.tan@shareinvestor.com

Online IR Manager Letticia Wong

letticia.wong@shareinvestor.com

Advertising & Sponsorship Sales Manager

Sharon Lee

sharon.lee@shareinvestor.com

MARKET DATA ANALYTICS

(marketdata.my@shareinvestor.com)

Account Manager Heidee Ahmad

heidee.ahmad@shareinvestor.com

Coordinator

Watie Nordin

watie.nordin@shareinvestor.com

MARKET DATA ANALYTICS & EDITORIAL

Market Data & Media Coordinator Silas Emmanuel Joseph

silas.joseph@shareinvestor.com

MARKET DATA ANALYTICS & EDITORIAL

Market Data Analyst Nickson Aw

nickson.aw@shareinvestor.com

MARKETING COMMUNICATIONS

Marcomm Manager Danny Ng

CREATIVE & DESIGN

Andric See Manager Asst. Manager Ivy Yap Web Developer Nurul Atigah Aiman Jasmin Izwan Rusli

IT APPS

Project Manager Amir Yusoff Sr. Software Engineer | Mohd. Qasem Software Engineer Lian Kok Keong

FINANCE, ADMIN & HR

| Shireen Goh Manager Sn. Accounts Executive | Jessie Ho | Ng Jin Yng Accounts Assistant

SHAREINVESTOR HOLDINGS

Chairman | Patrick Daniel **Group CEO** | Christopher Lee **Group COO** | Lim Dau Hee **Group CFO** | Teo Siew May



GIVE A MAN A FISH AND YOU FEED HIM FOR A DAY; TEACH A MAN TO FISH AND YOU FEED HIM FOR A LIFETIME

ShareInvestor Malaysia Sdn. Bhd. (200001023956) (526564-M) (Formerly known as SI Portal.com Sdn. Bhd.) Unit No. DF2-07-03A. Level 7,

Persoft Tower, 6B Persiaran Tropicana, 47410 Petaling Jaya, Selangor Darul Ehsan.

Hotline : 603 7803 1791 : 011 6343 8939 Mobile : 603 7803 1792 Fax

Website: www.ShareInvestor.com.my

www.ShareInvestorHoldings.com www.Facebook.com/ShareInvestorMalaysia

ADVERTISEMENT ENQUIRY

bulthaup takes care of the details so that you can enjoy a harmonious environment.





XTRA

XTRA FURNITURE SDN BHD The Gardens Mall, Mid Valley City 2nd flr unit 236 + 237 kitchen@xtrafurniture.com xtrafurniture.com/bulthaup fb.com/bulthaupmalaysia



www.shareinvestor.com - market data at your fingertips



ShareInvestor WebPro (www.shareinvestor.com/my) Prices > Stock Prices > Bursa > click Stocks tab

- 1. mouse over Ranking > select Top Active > all Shariah stocks are denoted with an [S] > mouse over Column Layout > select Edit Customs > select Name > select Volume > select Last Done Price > Mouse Over Column Layout > select Custom
- 2. mouse over Ranking > select Top Turnover > all Shariah stocks are denoted with an [S] > mouse over Column Layout > select Edit Customs > select Name > select Last Done Price > select Value > Mouse Over Column Layout > select Custom
- 3. mouse over Ranking > select Top Gainers (Over 5 Trading Days) > mouse over Column Layout > select Edit Customs > select Name > select Last Done Price > select 5 Days Change > select 5 Days % Change > Mouse Over Column Layout > select Custom
- 4. mouse over Ranking > select Top Losers (Over 5 Trading
- 5. mouse over Ranking > select Top % Gainers (Over 5 Trading Days)
- 6. mouse over Ranking > select Top % Losers (Over 5 Trading

Shariah Top Actives (as at Yesterday)

Name	Price (RM)	Volume
MTRONIC [S]	0.050	1,543,892
SFPTECH [S]	1.130	740,246
G3 [S]	0.030	698,146
GPACKET [S]	0.055	572,566
TOPGLOV [S]	0.925	533,977
MYEG [S]	0.800	501,433
SAPNRG [S]	0.050	493,672
DNEX [S]	0.890	462,092
LGMS [S]	0.960	418,185
CYPARK [S]	0.435	381,546

Shariah Top Turnover (as at Yesterday

Name	Duine (DA4)	
Name	Price (RM)	Value (RM)
SFPTECH [S]	1.130	78,729,951
PMETAL [S]	4.890	58,814,610
HARTA [S]	2.280	54,077,493
TOPGLOV [S]	0.925	49,613,282
PCHEM [S]	8.780	46,762,141
INARI [S]	2.930	46,365,743
DNEX [S]	0.890	41,217,079
LGMS [S]	0.960	40,563,711
MYEG [S]	0.800	39,885,167
TM [S]	5.590	29,079,215

Top Gainers (over 5 Trading days as at Yesterday)

10 0 0 0 0 0 0 0 0	mading days as a	
Name	Price (RM)	Change (RM)
DLADY	33.000	+0.700
F&N	23.020	+0.600
NESTLE	135.800	+0.600
HEIM	24.380	+0.580
TEXCHEM	3.500	+0.440
BKAWAN	23.800	+0.400
HLFG	19.700	+0.340
CARLSBG	23.180	+0.300
HARISON	5.680	+0.290
THETA	0.960	+0.280

Top % Gainers (over 5 Trading days as at Yesterday)

Name	Price (RM)	Change (%)
EAH	0.010	+100.00
THETA	0.960	+41.18
DGB	0.020	+33.33
EATECH	0.040	+33.33
SWSCAP	0.260	+30.00
GCE	0.390	+27.87
PUC	0.025	+25.00
TALAMT	0.025	+25.00
SFPTECH	1.130	+22.83
KPSCB	0.610	+20.79

Top Losers (over 5 Trading days as at Yesterday)

Name	Price (RM)	Change (RM)
PETDAG	22.000	-0.900
HARTA	2.280	-0.520
CHINHIN	5.010	-0.360
HAPSENG	7.280	-0.300
MSC	2.020	-0.300
MPI	32.200	-0.280
BAT	10.220	-0.260
BURSA	6.370	-0.200
QL	5.050	-0.190
MRDIY	2.150	-0.170

Top % Losers (over 5 Trading days as at Yesterday)

Name	Price (RM)	Change (%)
MTRONIC	0.050	-33.33
ZENTECH	0.020	-33.33
GOCEAN	0.015	-25.00
IMPIANA	0.015	-25.00
LSH	0.450	-25.00
JOE	0.020	-20.00
EURO	0.130	-18.75
HARTA	2.280	-18.57
SNTORIA	0.120	-17.24
BIOHLDG	0.110	-15.38

Disclaimer: The information on this page is provided as a service to readers. It does not constitute financial advice and/or any investment recommendations. Past performance is not indicative of future

PURNE



SAPPHIRE

Purnell Asia

Tel.: +65.9817.3378

Email: sales.sg@purnellwatches.com

Purnell_Official

www.purnellwatches.com





Price & Volume Distribution Charts (as at Yesterday)

Technical Analysis

DEFINITION: Shariah compliant stocks with Technical Analysis showing 5-days & 10-days Moving Average Price below Yesterday's Close over past 3 days and with Volume Spike.

CHART GUIDE: Volume Distribution Chart is a statistical interpretation of the current sentiment on each stock in graphical format. The highest bar categorized as >150k is likely to be traded by institutions or super dealers, while the lowest bar categorized as <15k usually represents retail investors. "Buy Up" refers to more buyers snatching up the lots queued at selling price. "Sell Down" refers to sellers selling their shares to the buying queue





ShareInvestor WebPro > Screener > Market Screener (FA &

TA)>select BURSA>add criteria

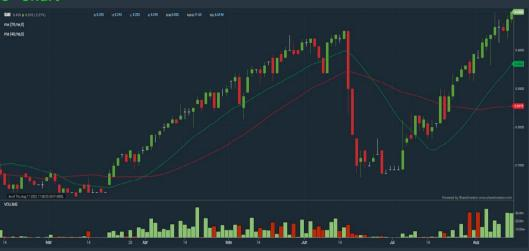
- Technical Analysis Conditions tab select (i) Moving Average Below Close (ii) Volume Spike
- Fundamental Analysis Conditions tab >select (iii) Revenue
 Prices & Other Conditions tab > select (iv) Is Shariah Compliant
- Technical Analysis Conditions tab select (v) Moving Average
- Technical Analysis Conditions tab select (vii) Moving Average

B. Conditions (Criteria Filters)

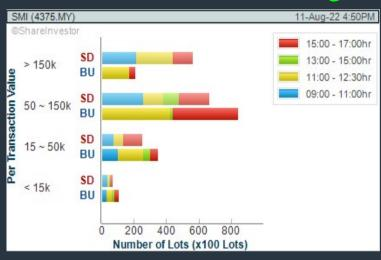
- 1. Moving Average Below Close select (MA) type (5) below close price for type (3) days
- 2. Volume Spike Volume type (1) greater than type (5) days average
- 3. Revenue ("000) select (more than) type (1) for the past select (1) financial year(s)
- 4. Is Shariah Compliant select Yes
- 5. Moving Average Below Close select (MA) type (10) below close price for type (3) days
- Last Done Price select (more than) type (0.3)
- 7. Moving Average Below Close select (EMA) type (5) below close price for type (3) days
- > click Save Template > Create New Template type (Shariah Hot Stocks) > click Create
- > click Save Template as > select Shariah Hot Stocks >
- > Sort By: Select (Vol) Select (Desc)
- > Mouse over stock name > Charts > click C2 Charts or Volume Distribution

SOUTH MALAYSIA INDUSTRIES BERHAD (4375)

C² Chart



Analysis

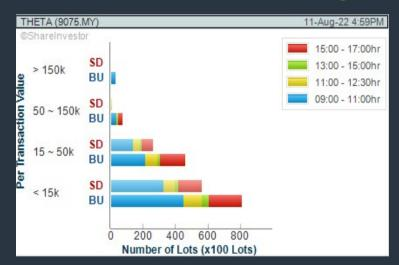


THETA EDGE BERHAD (9075)

C² Chart







SWIFT HAULAGE BERHAD (5303)

C² Chart





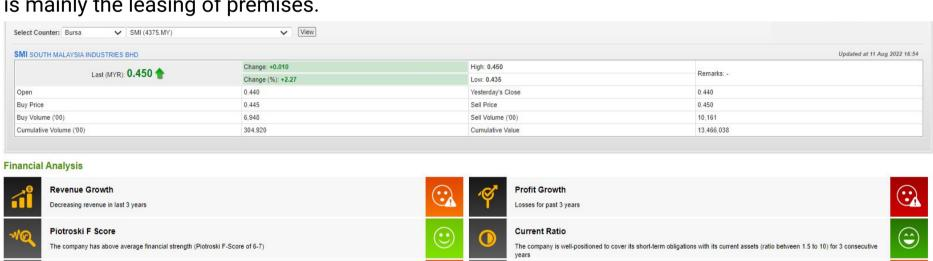


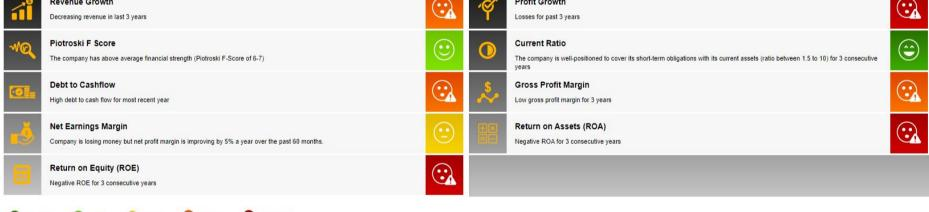
Disclaimer: The information on this page is provided as a service to readers. It does not constitute financial advice and/or any investment recommendations. Past performance is not indicative of future

COMPANY BACKGROUND

South Malaysia Industries Berhad is principally engaged in property and investment holding, trading, property development and the provision of management services while its subsidiary companies are principally involved in property development, car park management and operation, manufacturing and trading of assorted wires and leasing of premises. The Group's property development projects and car park sites are located in Kelana Jaya, Selangor and Ipoh, Perak while its wire factory is located in Tampoi, Johor. With the cessation of the Group's cinema business in China in 2013, the operation in China is mainly the leasing of premises.





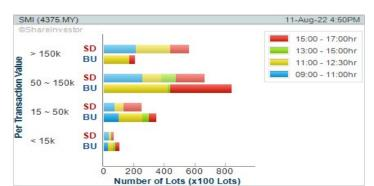






Key Statistics with Total Shareholder Returns

Period		Dividend Received Capital Appreciation		Total Shareholder Return	
	5 Days		+0.035	•	+8.43 %
Short Term Return	10 Days		+0.070	_	+18.42 %
	20 Days		+0.140		+45.16 %
3 Months Medium Term Return 6 Months	3 Months	9	+0.085	_	+23.29 %
	6 Months		+0.200		+80.00 %
	1 Year		+0.255		+130.77
	2 Years		+0.295		+190.32
ong Term Return	3 Years		+0.300		+200.00
	5 Years	-	+0.230		+104.55
nnualised Return	Annualised			_	+15.39 5



Disclaimer: The information on this page is provided as a service to readers. It does not constitute financial advice and/or any investment recommendations. Past performance is not indicative of future results. We assume no liability for damages resulting from or arising out of the use of such information. It would be best if you did your own research to make your personal investment decisions wisely or consult a licenced investment advisor.





Smiley Grid

Are you struggling to analyse financial information? Do you find financial data overwhelming?

Worry not, introducing our NEW feature, Smiley Grid

Smiley Grid makes the Factsheet fast and easy to understand.

It is a shortcut where key financial data have now been interpreted for you, and presented in easy-to-understand, colour coded icons.











With just a glance, you can easily identify strong or weak areas of a particular counter.

We do the analysis so you can make faster decisions.



Sign up for our 9 Days Free Trial and give it a try

9-Days FREE TRIAL WORTH

Inve**s**t

Price & Volume Distribution Charts (as at Yesterday)

Technical Analysis

DEFINITION: Shariah compliant stocks with Technical Analysis showing Bullish Momentum and Price Uptrend. The share price closed at the highest price yesterday. The typical price was higher than the previous day's typical price.

CHART GUIDE: Volume Distribution Chart is a statistical interpretation of the current sentiment on each stock in graphical format. The highest bar categorized as >150k is likely to be traded by institutions or super dealers, while the lowest bar categorized as <15k usually represents retail investors. "Buy Up" refers to more buyers snatching up the lots queued at selling price. "Sell Down" refers to sellers selling their shares to the buying queue.

SHAREINVESTOR **WEBPR** step-by-step GUIDE

ShareInvestor WebPro > Screener > Market Screener (FA &

TA)>select BURSA>add criteria

A. Criteria

- · Fundamental Analysis Conditions tab >select (i) Revenue · Technical Analysis Conditions tab select (ii) Average Volume
- Prices & Other Conditions tab > select (iii) Last Done Price
- Prices & Other Conditions tab > select (iv) Is Shariah Compliant Technical Analysis Conditions tab select (v) RSI Overbought
- Technical Analysis Conditions tab select (vi) Moving Average
- · Technical Analysis Conditions tab select (vii) CCI Overbought
- **B. Conditions (Criteria Filters)**
- 1. Revenue ("000) select (more than) type (1) for the past select (1) financial year(s)
- 2. Average Volume type (1) days average volume greater than type
- 3. Last Done Price select (more than) type (0.3)
- 4. Is Shariah Compliant select Yes 5. RSI Overbought select RSI 1 above 99 for 1 days
- 6. Moving Average Below Close select (MA) type (10) below close
- 7. CCI Overbought select CCI (2) above (0) for (1) days
- > click Save Template > Create New Template type (Shariah Momentum Up Stocks) > click Create
- click Save Template as > select Shariah Momentum Up Stocks > click Save
- > click Screen Now (may take a few minutes)

Sort By: Select (Vol) Select (Desc) Mouse over stock name > Charts > click C2 Charts tab

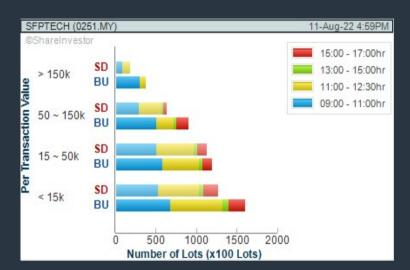
or Volume Distribution

Analysis

SFP TECH HOLDINGS BERHAD (0251)

C² Chart

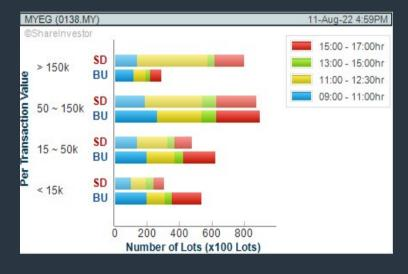




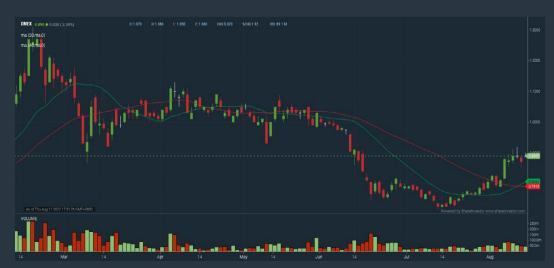
MY E.G. SERVICES BERHAD (0138) C² Chart



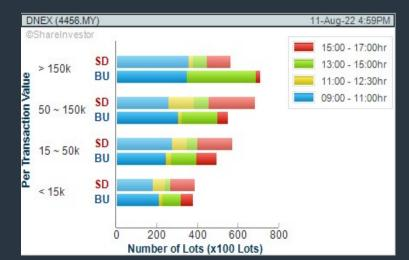




DAGANG NEXCHANGE BERHAD (4456) C² Chart







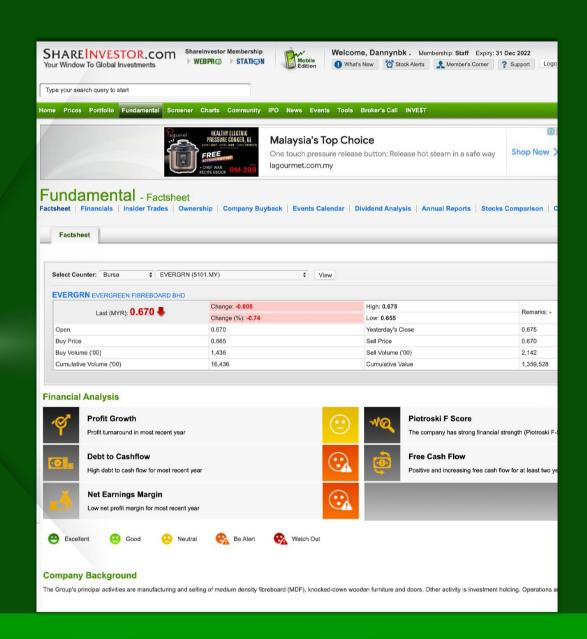
Disclaimer: The information on this page is provided as a service to readers. It does not constitute financial advice and/or any investment recommendations. Past performance is not indicative of future results. We assume no liability for damages resulting from or arising out of the use of such information. It would be best if you did your own research to make your personal investment decisions

COMPANY ANALYSIS AT YOUR FINGERTIPS

Click the Analysis buttons to access the Factsheets of any company featured on the Hot Stocks, Momentum-Up, Up-Trending, Growth and Dividend Stocks pages.

Invest with knowledge





Company Background Candlestick Chart

Current Price

Key Statistics

Peer Comparison **Total Shareholder** Returns

Price Movements

IPO performance

Financial Reports

Historical Price Data

Latest News

More



Analysis



Price & Volume Distribution Charts (as at Yesterday)

Technical Analysis

DEFINITION: Stocks with Technical Analysis showing 5-days & 10-days Moving Average Price below Close over past 1 days and with Volume Spike

CHART GUIDE: Volume Distribution Chart is a statistical interpretation of the current sentiment on each stock in graphical format. The highest bar categorized as >150k is likely to be traded by institutions or super dealers, while the lowest bar categorized as <15k usually represents retail investors. "Buy Up" refers to more buyers snatching up the lots queued at selling price. "Sell Down" refers to sellers selling their shares to the buying queue.



ShareInvestor WebPro > Screener > Market Screener (FA & TA) > select BURSA > add criteria

- > click Add Criteria
- Technical Analysis Conditions tab select (i) Moving Average Below Close (ii) Volume Spike
- · Fundamental Ánalysis Conditions tab >select (iii) Revenue
- · Prices & Other Conditions tab > select (iv) Is Shariah Compliant Technical Analysis Conditions tab select (v) Moving Average Relow Close
- Prices & Other Conditions tab > select (vi) Last Done Price
- · Technical Analysis Conditions tab select (vii) Moving Average

B. Conditions (Criteria Filters)

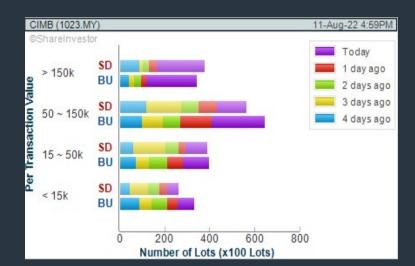
- . Moving Average Below Close select (MA) type (5) below close price for type (3) days
- 2. Volume Spike Volume type (1) greater than type (5) days average
- 3. Revenue ("000) select (more than) type (1) for the past select (1) financial year(s)
- 4. Is Shariah Compliant select NO
- 5. Moving Average Below Close select (MA) type (10) below close price for type (1) days
- 6. Last Done Price select (more than) type (0.3)
 7. Moving Average Below Close select (EMA) type (5) below close
- > click Save Template > Create New Template type (Non-Shariah Hot Stocks) > click Create
- click Save Template as > select Non-Shariah Hot Stocks > click Save
- Sort By: Select (Vol) Select (Desc)
- Mouse over stock name > Charts > click C² Charts tab

Analysis

CIMB GROUP HOLDINGS BERHAD (1023)

C² Chart



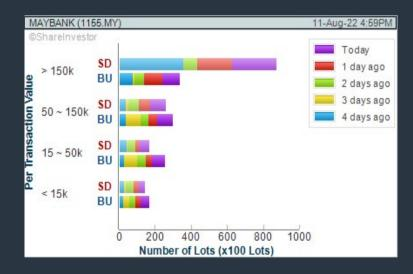


MALAYAN BANKING BERHAD (1155)

C² Chart





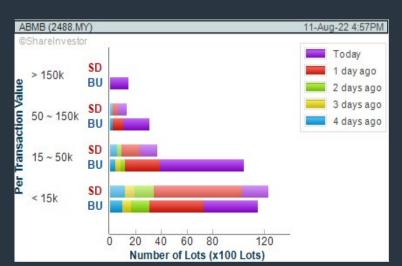


ALLIANCE BANK MALAYSIA BERHAD (2488)

C² Chart







Disclaimer: The information on this page is provided as a service to readers. It does not constitute financial advice and/or any investment recommendations. Past performance is not indicative of future







Color is the essence of light, and light is the essence of life.

Felipe Pantone



Archibald Anniversary Limited Edition

Pelle Frau® Impact Less leather

XTRA

X-TRA FURNITURE SDN BHD

The Gardens Mall, Mid Valley City, Lot S-236 & 237, 2nd floor, Lingkaran Syed Putra, 59200 Kuala Lumpur +603 2282 9088 | living@xtrafurniture.com www.xtrafurniture.com







Price & Volume Distribution Charts (Over 5 trading days as at Yesterday)

Technical Analysis

DEFINITION: Stocks with Technical Analysis showing Bullish Momentum and Price Uptrend

CHART GUIDE: Volume Distribution Chart is a statistical interpretation of the current sentiment on each stock in graphical format. The highest bar categorized as >150k is likely to be traded by institutions or super dealers, while the lowest bar categorized as <15k usually represents retail investors. "Buy Up" refers to more buyers snatching up the lots queued at selling price. "Sell Down" refers to sellers selling their shares to the buying queue.

SHARFINVESTOR **WEBPR** step-by-step

ShareInvestor WebPro > Screener > Market Screener (FA & TA) >

select BURSA > add criteria

- > click Add Criteria
- Fundamental Analysis Conditions tab >select (i) Revenue
- · Technical Analysis Conditions tab select (ii) Moving Average
- Technical Analysis Conditions tab select (iii) Average Volume
- Prices & Other Conditions tab > select (iv) Last Done Price Technical Analysis Conditions tab select (v) Moving Average
- Technical Analysis Conditions tab select (v) Moving Average

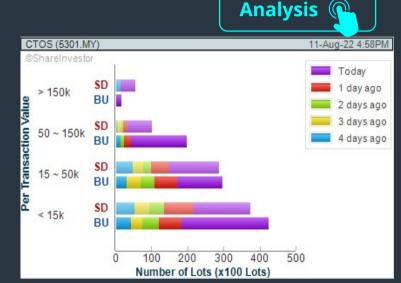
B. Conditions

- 1. Revenue select (more than) type (1) for the past select (1) financial
- 2. Moving Average Below Close select (MA) type (20) below close price for type (1) days
- 3. Average Volume type (5) days average volume type (10000) lots
- 4. Last Done Price select (more than) type (0.3) 5. Moving Average Below Close - select (MA) type (10) below close
- 6. Moving Average Bullish Crossover select (MA) type (5) crossed above select (MA) type (10)
- > click Save Template > Create New Template type (Non-Shariah Up-Trending Stocks) > click Create Click Save Template As > select Non-Shariah Up Trending
- > click Screen Now (may take a few minutes) Sort By: Select (Vol) Select (Desc)
- Mouse over stock name > Charts > click C2 Charts tab

CTOS DIGITAL BERHAD (5301)

C² Chart



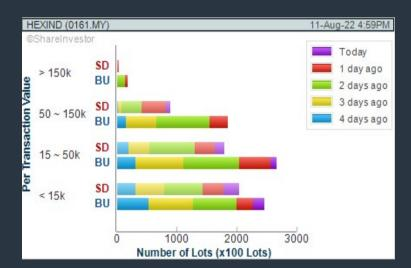


HEXTAR INDUSTRIES BERHAD (0161)

C² Chart







NCT ALLIANCE BERHAD (0056)

C² Chart







Disclaimer: The information on this page is provided as a service to readers. It does not constitute financial advice and/or any investment recommendations. Past performance is not indicative of future





Fundamentals

- **→** Factsheets
- **→** Financials
- Insider Trades



- **→**Trade Summary Matrix
- **→Quote Movements**
- →5 Levels Market Depth
- Historical Price Download

Brought to you as a collaborative effort by ShareInvestor and Bursa Malaysia, **BursaStation Professional** is designed with you, the user, in mind, as a user-friendly yet full of powerful features that will appeal to investors/traders who need instant access to fundamental, technical, and trading data, anytime, anywhere. **BursaStation Professional** is a state-of-the-art Stock Market Tracker with Charting Software that places in your hands the power to make better investment decisions.

CLICK HERE TO START YOUR 14-DAYS FREE TRIAL



Price & Total Shareholder Return (as at Yesterday)

Fundamental Analysis

DEFINITION: Company revenue is growing and making good quality of earnings with positive Free Cash Flow.

CHART GUIDE: Total Shareholder Return (TSR) combines share price appreciation and distributions paid to show the total return to the shareholder expressed as a percentage.



ShareInvestor WebPro > Screener > Market Screener (FA & TA) > select BURSA > add criteria

- A.Criteria
- 1.Fundamental Analysis Conditions tab >select (i) Free Cash Flow, (ii) Revenue Growth, (iii) Gross Profit (Earnings) Margin, (iv) Quality of Earnings, (v) Total Shareholder Returns,
- > click Add Criteria
- 2. Fundamental Analysis Conditions tab > select (vi) Total Shareholder Returns
- > click Add Criteria

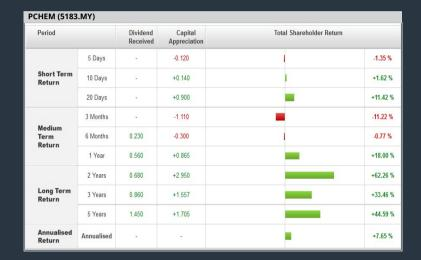
B.Conditions (Criteria Filters)

- 1.Free Cash Flow select (more than) type (1) for the past select (1) financial year(s)
- 2. Revenue Growth select (more than) type (1) for the past select (1) financial year(s)
- 3. Gross Profit (Earnings) Margin select (more than) type (30) % for the past select (1) financial year(s)
- 4.Quality of Earnings select (more than) type (1) for the past select (1) financial year(s) 5.Total Shareholder Return - - select (more than) type (5) % for the
- past select (3) financial year(s) 6.Total Shareholder Return - select (more than) type (5) % for the past select (5) financial year(s)
- > click Save Template > Create New Template type (Growth Companies) > click Create
- > click Save Template as > select Growth Companies > click Save
- > click Screen Now (may take a few minutes)
- > Sort By: Select (Revenue Growth) Select (Desc)
- > Mouse over stock name > Factsheet > looking for **Total Shareholder Return**



PETRONAS CHEMICALS GROUP BERHAD (5183)





TA ANN HOLDINGS BERHAD (5012)





Destant		District	C!!	T-+-I Chh-Id D-	
Period		Dividend Capital Received Appreciation		Total Shareholder Return	
	5 Days		+0.050		+1.28
Short Term Return	10 Days		+0.310	•	+8.52
	20 Days		+0.240	•	+6.47
	3 Months	0.100	-1.880	_	-30.53
Medium Term Return	6 Months	0.150	+0.150	•	+7.89
Keturn	1 Year	0.350	+1.350		+65.38
	2 Years	0.600	+1.120		+60.78
Long Term Return	3 Years	0.650	+1.780		+111.9
	5 Years	0.800	+0.450		+35.71
Annualised Return	Annualised				+6.30

MENANG CORPORATION (M) BERHAD (1694)





/IENANG (1694.MY)					
Period		Dividend Capital Received Appreciation		Total Shareholder Return	
	5 Days	12	+0.010		+1.87 %
Short Term Return	10 Days		+0.025		+4.81 %
	20 Days	-	+0.025		+4.81 %
	3 Months	-	-0.040	•	-6.84 %
Medium Term Return	6 Months	-	+0.065	_	+13.54 %
	1 Year	-	+0.074	_	+15.71 %
	2 Years		+0.111		+25.58 %
Long Term Return	3 Years		+0.237		+76.95 %
	5 Years	1.	+0.107		+24.43 %
Annualised Return	Annualised	-		•	+4.47 %

Disclaimer: The information on this page is provided as a service to readers. It does not constitute financial advice and/or any investment recommendations. Past performance is not indicative of future



Price & Total Shareholder Return (as at Yesterday)

Fundamental Analysis

DEFINITION: Company is paying out dividend with low or moderate leverage.

CHART GUIDE: Total Shareholder Return (TSR) combines share price appreciation and distributions paid to show the total return to the shareholder expressed as a percentage.





ShareInvestor WebPro > Screener > Market Screener (FA & TA) > select BURSA > add criteria

A. Criteria

- > click Add Criteria
- Fundamental Analysis Conditions tab >select (i) Dividend Yield Fundamental Analysis Conditions tab >select (ii) Dividend Payout
- (Historical) Fundamental Analysis Conditions tab >select (iii) Total Debt To
- Fundamental Analysis Conditions tab >select (iv) Total Shareholder Returns
- Fundamental Analysis Conditions tab >select (v) Total Shareholder Returns
- Fundamental Analysis Conditions tab / >select (vi) CAGR of Dividend Per Share
- Fundamental Analysis Conditions tab >select (vii) CAGR of Dividend Per Share

B. Conditions (Criteria Filters)

- 1. Dividend Yield select (more than) type (1) % for the past select (1)
- 2. Dividend Payout (Historical) select (between) type (0.5) to type (1) times for the past select (1) financial year(s)
- 3. Total Debt to Equity select (less than) type (1) for the past select
- 4. Total Shareholder Return - select (more than) type (5) % for the past select (3) financial year(s)
- 5. Total Shareholder Return - select (more than) type (5) % for the
- past select (5) financial year(s)
- (30) % for the past select (5) financial year(s)
 7. CAGR of Dividend Per Share - select (more than) type (1) % for the past select (5) financial year(s)
- > click Save Template > Create New Template type (Dividend Companies) > click Create
- > click Save Template as > select Dividend Companies >
- > click Screen Now (may take a few minutes)
- > Sort By: Select (Dividend Yield) Select (Desc)
- > Mouse over stock name > Factsheet > looking for Total Shareholder Return

Analysis

FORMOSA PROSONIC INDUSTRIES (9172)

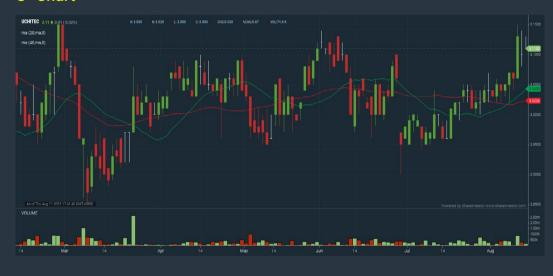
C² Chart



Period		Dividend Capital Received Appreciation		Total Shareholder Return	
	5 Days	-	+0.020		+0.67 %
Short Term Return	10 Days		+0.070	l,	+2.40 %
	20 Days	-	+0.320		+11.99 9
	3 Months		-0.180	1	-5.68 %
Medium Term Return	6 Months	0.200	-0.510		-8.86 %
Return	1 Year	0.200	+0.110	•	+10.76
	2 Years	0.340	+1.620		+143.07
Long Term Return	3 Years	0.450	+1.350		+109.76
	5 Years	0.630	+1.840		+214.78
Annualised Return	Annualised				+25.78 %

UCHI TECHNOLOGIES BERHAD (7100)

C² Chart





UCHITEC (7100.MY)					
Period	Period		Capital Appreciation	Total Shareholder Return	
	5 Days	2	+0.070	ľ	+2.30 %
Short Term Return	10 Days		+0.090	1	+2.98 %
	20 Days		+0.110	ı	+3.67 %
	3 Months	0.110	+0.140	•	+8.42 %
Medium Term Return	6 Months	0.110	+0.090	•	+6.62 %
Return	1 Year	0.200	+0.020		+7.12 %
	2 Years	0.370	+0.510		+33.85 %
Long Term Return	3 Years	0.530	+0.360		+32.36 %
	5 Years	0.920	+1.318		+124.89 %
Annualised Return	Annualised	-	-	-	+17.60 %

KIM LOONG RESOURCES BERHAD (5027)

C² Chart





Period		Dividend Capital Received Appreciation		Total Shareholder Return	
	5 Days	0.050	-0.030	l l	+1.18 %
Short Term Return	10 Days	0.050	+0.010		+3.61 %
	20 Days	0.050	+0.030	•	+4.88 %
3 Month	3 Months	0.050	-0.270	_	-11.34 %
Medium Term	6 Months	0.050	-0.060		-0.58 %
Return	1 Year	0.170	+0.235		+28.22
	2 Years	0.240	+0.378		+47.83
Long Term Return	3 Years	0.270	+0.579		+77.82
	5 Years	0.510	+0.500		+86.32
Annualised Return	Annualised				+13.25

Disclaimer: The information on this page is provided as a service to readers. It does not constitute financial advice and/or any investment recommendations. Past performance is not indicative of future

BROKERS' CALL

Week: 05 August - 11 August 2022





APEX	See More	Call	Target Price	Release Date
Hartalega Holdings Berhad (5168)		BUY	RM2.57	10 Aug 2022
AMINVESTMENT BANK	See More	Call	Target Price	Release Date
PPB Group Berhad (4065)		BUY	RM19.30	08 Aug 2022
Alliance Bank Malaysia Berhad (2488)		BUY	RM4.60	09 Aug 2022
Lagenda Properties Berhad (7179)		BUY	RM1.88	10 Aug 2022
BIMB SECURITIES SDN BHD	See More	Call	Target Price	Release Date
GHL Systems Berhad (0021)		BUY	RM1.30	10 Aug 2022
Velesto Energy Berhad (5243)		BUY	RM0.28	11 Aug 2022
CGS CIMB	See More	Call	Target Price	Release Date
Genetec Technology Berhad (0104)		ADD	RM4.30	08 Aug 2022
KENANGA	See More	Call	Target Price	Release Date
JHM Consolidation Bhd (0127)		MARKET PERFORM	RM1.30	09 Aug 2022
TSH Resources Berhad (9059)		OUTPERFORM	RM1.90	10 Aug 2022
Boustead Plantations Berhad (5254)		OUTPERFORM	RM1.00	11 Aug 2022
MALACCA SECURITIES SDN	BHD See More	Call	Target Price	Release Date
SLP Resources Berhad (7248)		HOLD	RM0.92	08 Aug 2022
Hartalega Holdings Berhad (5168)		HOLD	RM2.61	10 Aug 20222
MIDF	See More	Call	Target Price	Release Date
IOI Corporation Berhad (1961)		BUY	RM6.00	08 Aug 2022
KLCC Prop&Reits-Stapled Sec (5235SS)		NEUTRAL	RM7.15	10 Aug 2022
Swift Haulage Berhad (5303)		BUY	RM1.18	11 Aug 2022
UOB KAYHIAN	See More	Call	Target Price	Release Date
Guan Chong Berhad (5102)		BUY	RM2.99	08 Aug 2022
Edaran Berhad (5036)		BUY	RM0.87	09 Aug 2022
Gabungan AQRS Berhad (5226)		BUY	RM0.445	10 Aug 2022

LONG COMPANIES

FRIDAY AUG 12, 2022 **Inveșt** | 17

DEFINITION: Top 10 stocks with Technical Analysis plus Pattern Matching by 60 pre-defined indicators by the system showing a higher probability of bullish sentiment on the share price.



ShareInvestor WebPro > Screener > Predefined TA Screens > select market BURSA > Most Long Signals > click Scan Results or mouse over each company

M.

SWS CAPITAL BERHAD (7186.MY)

SWSCAP

Price updated at 11 Aug 2022 16:56

1 0 260	Change: +0.015	Volume: 88,971
Last: 0.260	Change (%): +6.12	Range: 0.245 - 0.270

TA Scanner Results based on historical data up to 11 Aug 2022

Condition	Signal	Explanation
Bollinger Band: High Above Upper Bollinger Band	Neutral	 High above upper bollinger band(20,2). Average volume(5) is above 100,000.
DM: Bullish Directional Movement	Long	-DI(14) crossed below +DI(14)
Donchian Channels: High Above Upper Donchian Channels	Long	High crossed above the upper Donchian Channel(14,4)
Parabolic SAR: Bearish Parabolic SAR Reversal	Neutral	 Parabolic SAR 1 day ago above close price day ago for the last 5 days. Parabolic SAR below close price
RSI: Short Term RSI 30 Bullish Crossover	Long	1. RSI(20) crossed above 30 within the last 1 day and RSI(20) 1 day ago below 30 for the last 5 days. 2. Volume above average volume(125). 3. Average volume(5) is above 100,000.
RSI: Short Term RSI 50 Bullish Crossover	Long	1. RSI(20) crossed above 50 within the last 1 day and RSI(20) 1 day ago below 50 for the last 5 days. 2. Volume above average volume(125). 3. Average volume(5) is above 100,000.
Volume: Consecutive Days Of Increasing Average Volume	Long	Average Volume(20) has been increasing over the last 2 weeks. Average volume(20) is above 100000
Volume: Volume Spike	Long	 Volume is more than 500% above average volume(10). Volume above 200000. Close price above 0.10



JADE MARVEL GROUP BERHAD (7043.MY)

JADEM

Price updated at 11 Aug 2022 16:49

Last: 0.835	Change: +0.010	Volume: 220,906
Last: 0.633	Change (%): +1.21	Range: 0.825 - 0.840

TA Scanner Results based on historical data up to 11 Aug 2022

Condition	Signal	Explanation
Bollinger Band: Bullish Lower Bollinger Band Support	Long	 Low 1 day ago below lower bollinger band(20,2). Close above close 1 day ago. Average volume(5) is above 100,000.
Bollinger Band: Low Below Lower Bollinger Band	Neutral	 Low below lower bollinger band(20,2). Average volume(5) is above 100,000.
Candlestick: Bullish Harami Cross	Long	Bullish: Harami Cross
Candlestick: Indecision Doji	Neutral	Indecision: Doji
MA: Short Term Bearish Moving Average Crossover	Short	MA(10) crossed below MA(15) within the last 1 day.
MACD: Bearish MACD Crossover	Short	1. MACD(12,26) diff line crossed below the MACD(12,26) signal line. 2. MACD Histogram(12,26) is below 0.
Volume: 10 Days large value Buy Up trade	Long	1. 150K value Buy Up greater than Sell Down by 20% for 10 days. 2. 50K-100K value Buy Up greater than Sell Down by 20% for 10 days. 3. Average volume(10) is above 1000000
Volume: 5 Days large value Buy Up trade	Long	1. 150K value Buy Up greater than Sell Down by 20% for 5 days. 2. 50K-100K value Buy Up greater than Sell Down by 20% for 5 days. 3. Average volume(10) is above 1000000
Williams %R: Bullish Williams %R	Long	1. Williams %R(26) between -80 and -100. 2. Average volume(5) is above 100,000.

PEKAT GROUP BERHAD (0233.MY)

PEKAT

Price updated at 11 Aug 2022 16:55

Last: 0.485	Change: -0.005	Volume: 28,333
Last: 0.465	Change (%): -1.02	Range: 0.485 - 0.515

TA Scanner Results based on historical data up to 11 Aug 2022

Condition	Signal	Explanation
Bollinger Band: Bullish Long Term Volatility Breakout and Trending	Long	Close price above upper bollinger band(33,1). Volume above average volume(50). Average volume(50) is above 300,000.
Bollinger Band: Bullish Short Term Volatility Breakout and Trending	Long	 Close price above upper bollinger band(33,1). Volume above average volume(10). Average volume(10) is above 300,000.
Bollinger Band: High Above Upper Bollinger Band	Neutral	1. High above upper bollinger band(20,2). 2. Average volume(5) is above 100,000.
Donchian Channels: High Above Upper Donchian Channels	Long	High crossed above the upper Donchian Channel(14,4)
RSI: Short Term RSI 50 Bullish Crossover	Long	1. RSI(20) crossed above 50 within the last 1 day and RSI(20) 1 day ago below 50 for the last 5 days. 2. Volume above average volume(125). 3. Average volume(5) is above 100,000.
Volume: Volume Spike	Long	 Volume is more than 500% above average volume(10). Volume above 200000. Close price above 0.10
Williams %R: Bearish Williams %R	Short	1. Williams %R(26) between 0 and -20. 2. Average volume(5) is above 100,000.



KIM TECK CHEONG CONSOLIDATED BERHAD (0180.MY)

KTC

Price updated at 11 Aug 2022 16:50

	Change: -	Volume: 1,412
Last: 0.130	Change (%): -	Range: 0.130 - 0.135

TA Scanner Results based on historical data up to 11 Aug 2022

TA Scanner Results based on historical data up to 11 Aug 2022			
Condition	Signal	Explanation	
Bollinger Band: High Above Upper Bollinger Band	Neutral	1. High above upper bollinger band(20,2). 2. Average volume(5) is above 100,000.	
CCI: Bearish CCI Overbought And Reversing	Short	1. CCI(26) above 100 and CCI(26) 1 day ago increasing for the last 3 days. 2. CCI(26) below CCI(26) 1 day ago	
DM: Bullish Directional Movement	Long	-DI(14) crossed below +DI(14)	
Donchian Channels: High Above Upper Donchian Channels	Long	High crossed above the upper Donchian Channel (14,4)	
MA: Bullish Price Crossover	Long	Close price crossed above MA(40) within the last 1 day. Previous day close price is below the MA(10) for the last 5 days	
MACD: Bullish MACD Crossover	Long	1. MACD(12,26) diff line crossed above the MACD(12,26) signal line. 2. MACD Histogram(12,26) is above 0.	
RSI: Short Term RSI 50 Bullish Crossover	Long	1. RSI(20) crossed above 50 within the last 1 day and RSI(20) 1 day ago below 50 for the last 5 days. 2. Volume above average volume(125). 3. Average volume(5) is above 100,000.	

Disclaimer:

The information on this page is provided as a service to readers. It does not constitute financial advice and/or any investment recommendations. Past performance is not indicative of future results. We assume no liability for damages resulting from or arising out of the use of such information. It would be best if you did your own research to make your personal investment decisions wisely or consult a licenced investment advisor.





AMMB HOLDINGS BERHAD (1015.MY)

AMBANK

Price updated at 11 Aug 2022 16:58

Last: 4.080	Change: +0.150	Volume: 73,645
Last: 4.000	Change (%): +3.82	Range: 3.940 - 4.140

TA Scanner Results based on historical data up to 11 Aug 2022

Condition	Signal	Explanation
Bollinger Band: Bullish Short Term Volatility Breakout and Trending	Long	1. Close price above upper bollinger band(33,1). 2. Volume above average volume(10). 3. Average volume(10) is above 300,000.
Bollinger Band: High Above Upper Bollinger Band	Neutral	 High above upper bollinger band(20,2). Average volume(5) is above 100,000.
Donchian Channels: High Above Upper Donchian Channels	Long	High crossed above the upper Donchian Channel (14,4)
Historical Volatility: Decreasing Historical Volatility	Neutral	Historical Volatility(100,365) decreasing for the last 10 days
Price: New 52 Week High	Long	1. Stock reach a new 52 week high. 2. Average volume(30) is above 50000.
Volume: 10 Days large value Sell Down trade	Short	1. 150K value Sell Down greater than Buy Up by 20% for 10 days. 2. 50K-100K value Sell Down greater than Buy Up by 20% for 10 days. 3. Average volume(10) is above 1000000
Volume: 5 Days large value Buy Up trade	Long	1. 150K value Buy Up greater than Sell Down by 20% for 5 days. 2. 50K-100K value Buy Up greater than Sell Down by 20% for 5 days. 3. Average volume(10) is above 1000000
Williams %R: Bearish Williams %R	Short	1. Williams %R(26) between 0 and -20. 2. Average volume(5) is above 100,000.



HEXTAR INDUSTRIES BERHAD (0161.MY)

HEXIND

Price updated at 04 Aug 2022 16:59

	Change: -	Volume: 81,453
Last: 0.370	Change (%): -	Range: 0.805 - 0.820

rice updated at 11 Aug 2022 16:59

Condition	Signal	Explanation
Bollinger Band: Bullish Long Term Volatility Breakout and Trending	Long	 Close price above upper bollinger band(33,1). Volume above average volume(50). Average volume(50) is above 300,000.
Bollinger Band: Bullish Short Term Volatility Breakout and Trending	Long	 Close price above upper bollinger band(33,1). Volume above average volume(10). Average volume(10) is above 300,000.
MA: Medium Term Bullish Moving Average Crossover	Long	MA(25) crossed above MA(50) within the last 1 day.
Volume: 10 Days large value Sell Down trade	Short	1. 150K value Sell Down greater than Buy Up by 20% for 10 days. 2. 50K-100K value Sell Down greater than Buy Up by 20% for 10 days. 3. Average volume(10) is above 1000000
Volume: 5 Days large value Sell Down trade	Short	1. 150K value Sell Down greater than Buy Up by 20% for 5 days. 2. 50K-100K value Sell Down greater than Buy Up by 20% for 5 days. 3. Average volume(10) is above 1000000



KUALA LUMPUR KEPONG BERHAD (2445.MY)

Price updated at 11 Aug 2022 16:55

	Change: -0.040	Volume: 12,756
Last: 22.400	Change (%): -0.18	Range: 22.460 - 22.720

TA Scanner Results based on historical data up to 11 Aug 2022

Condition	Signal	Explanation
Bollinger Band: Bullish Long Term Volatility Breakout and Trending	Long	 Close price above upper bollinger band(33,1). Volume above average volume(50). Average volume(50) is above 300,000.

TEXCHEM RESOURCES BERHAD (8702.MY)

TEXCHEM

Price updated at 04 Aug 2022 16:56

Last: 3.500	Change: +0.310	Volume: 20,781	
Last: 3.300	Change (%): +9.72	Range: 3.260 - 3.590	

TA Scanner Results based on historical data up to 11 Aug 2022

Condition	Signal	Explanation
Bollinger Band: Bullish Long Term Volatility Breakout and Trending	Long	 Close price above upper bollinger band(33,1). Volume above average volume(50). Average volume(50) is above 300,000.
Bollinger Band: Bullish Short Term Volatility Breakout and Trending	Long	 Close price above upper bollinger band(33,1). Volume above average volume(10). Average volume(10) is above 300,000.
Donchian Channels: High Above Upper Donchian Channels	Long	High crossed above the upper Donchian Channel(14,4)
Williams %R: Bearish Williams %R	Short	1. Williams %R(26) between 0 and -20. 2. Average volume(5) is above 100,000.



HONG LEONG FINANCIAL GROUP BERHAD (1082.MY)

HLFG

Price updated at 11 Aug 2022 16:50

Last: 10 700	Change: +0.400	Volume: 3,605
Last: 19.700	Change (%): +2.07	Range: 19.320 - 19.860

TA Scanner Results based on historical data up to 11 Aug 2022

Condition	Signal	Explanation
DM: Bullish Directional Movement	Long	-DI(14) crossed below +DI(14)
Donchian Channels: High Above Upper Donchian Channels	Long	High crossed above the upper Donchian Channel (14,4)
MA: Medium Term Bullish Moving Average Crossover	Long	MA(25) crossed above MA(50) within the last 1 day.



TAN CHONG MOTOR HOLDINGS BERHAD (4405.MY)

TCHONG

Price updated at 11 Aug 2022 11:38

Last: 1.130	Change: -0.030	Volume: 30	
Last: 1.130	Change (%): -2.59	Range: 1.100 - 1.130	

TA Scanner Results based on historical data up to 11 Aug 2022

Condition	Signal	Explanation
DM: Bullish Directional Movement	Long	-DI(14) crossed below +DI(14)
Donchian Channels: High Above Upper Donchian Channels	Long	High crossed above the upper Donchian Channel(14,4)
MA: Bullish Price Crossover	Long	Close price crossed above MA(40) within the last 1 day. Previous day close price is below the MA(10) for the last 5 days

Disclaimer:

The information on this page is provided as a service to readers. It does not constitute financial advice and/or any investment recommendations. Past performance is not indicative of future results. We assume no liability for damages resulting from or arising out of the use of such information. It would be best if you did your own research to make your personal investment decisions wisely or consult a licenced investment advisor.

Condition	Signal	Explanation	
Bollinger Band: Bullish Short Term Volatility Breakout and Trending	Long	 Close price above upper bollinger band(33,1). Volume above average volume(10). Average volume(10) is above 300,000. 	
Candlestick: Bullish Engulfing Long		Bullish: Engulfing	
Williams %R: Bearish Williams %R	Short	1. Williams %R(26) between 0 and -20. 2. Average volume(5) is above 100,000.	

SEVEN MALAYSIAN COMPANIES MAKE IT TO FORBES ASIA'S BEST UNDER A BILLION 2022 LIST

even Malaysian companies have made it to the Forbes Asia's Best Under A Billion 2022 list. The annual list highlights 200 Asia-Pacific public companies with less than US\$1 billion in sales and consistent top- and bottom-line growth. The seven Malaysian companies are CE Technology, D&O Green Technologies Bhd, Greatech Technology Bhd, Kim Loong Resources Bhd, Tashin Holdings Bhd, UG Healthcare and ViTrox Corp Bhd.

In the list released on Tuesday (Aug 9), Forbes said that as Covid-19 restrictions ease across the Asia-Pacific and people adapt to the new normal, this year's annual Best Under A Billion list highlights the shift to discretionary spending. It said while healthcare and pharmaceuticalrelated companies were standouts last year, the post-pandemic return to daily life has benefitted apparel makers, mall operators, restaurants, consumer electronics and entertainment companies, among others.



Forbes said this year's list includes 75 returnees from the prior year, reflecting their resiliency in a fast-changing environment.

Methodology - Forbes said the list is meant to identify companies with long-term sustainable performance across a variety of metrics. From a universe of 20,000 publicly traded companies in the Asia-Pacific region with annual sales above US\$10 million and below US\$1 billion, these 200 companies were selected. The companies on the list, which is unranked, were selected based on a composite score that incorporated their overall track record in measures such as debt, sales and earningsper-share growth over both the most recent fiscal one- and three-year periods, and the strongest one- and five-year average returns on equity.

Aside from quantitative criteria, qualitative screens were used as well, such as excluding companies with serious governance issues, questionable accounting, environmental concerns, management issues or legal troubles. State-controlled and subsidiaries of larger companies were also excluded. The criteria also ensured a geographic diversity of companies from across the region.

The list uses full-year annual results, based on the latest publicly available figures as of July 11, 2022.

NAME	COUNTRY/TERRITORY	SALES	NET INCOME	MARKET VALUE
CE Technology	Malaysia	\$31 M	\$9 M	\$87 M
D&O Green Technologies	Malaysia	\$204 M	\$27 M	\$1.13 B
Greatech Technology	Malaysia	\$97 M	\$34 M	\$1.1 B
Kim Loong Resources	Malaysia	\$410 M	\$33 M	\$425 M
Tashin Holdings	Malaysia	\$94 M	\$15 M	\$43 M
UG Healthcare	Malaysia	\$251 M	\$88 M	\$102 M
ViTrox	Malaysia	\$164 M	\$41 M	\$1.68 B

Source: Forbes Asia

MALAYSIA'S FIRMING ECONOMIC RECOVERY **ALLOWS FOR** RECALIBRATION OF POLICY SUPPORT -AMRO

ccording to the ASEAN+3 Macroeconomic Research Office (AMRO) in their 2022 Annual Consultation Report on Malaysia, the Malaysian economy is recovering strongly from the COVID-19 disruptions in 2021 and early 2022. The report was based on AMRO's virtual **Annual Consultation Visit to Malaysia** in January – February 2022, and data and information available up to April 29, 2022.

Protected by its high vaccination rate, continuing nationwide inoculation program, and adequate healthcare capacity, Malaysia has progressively reopened its economy despite the resurgence of infections by the Omicron variant in early 2022. Economic growth should firm up further with the country's transition to the endemic phase of COVID-19 from



the beginning of April. In this respect, accommodative policy settings can be recalibrated to build more buffers against future shocks and safeguard financial stability.

ECONOMIC DEVELOPMENTS AND OUTLOOK

The economy is on track to expand by 6.0 percent in 2022 after growth firmed up in Q1 on the back of a strong rebound in private consumption and buoyant exports. Headline inflation is set to increase moderately to 3.0 percent in 2022 from 2.5 percent in 2021, reflecting the partial passthrough of higher global food and energy prices to consumer prices.

Robust trade, strong foreign investment inflows, and an SDR allocation from the IMF, have allowed Bank Negara Malaysia (BNM) to build up its reserves buffer in 2021. The improvement in the reserves position has strengthened BNM's capacity to withstand volatility shocks in capital flows.

RISKS AND VULNERABILITIES

COVID-19 remains a serious threat to the economic recovery. Although a tail-risk, the emergence of more virulent vaccine-resistant COVID-19 variants could once again prompt stringent mobility restrictions if a surge in cases risks overwhelming the healthcare system. At the same time, the economic outlook is shrouded by a new set of headwinds. The war in Ukraine and a more aggressive monetary policy tightening by the United States and the European Union have exposed Malaysia to the risks of higher inflation and a global economic slowdown. Heightened inflationary pressures could persist due to prolonged disruptions in global supply chains. Meanwhile, aggressive monetary policy tightening in the U.S. and E.U. amidst the ongoing war in Ukraine, could trigger a slump in global demand, including for Malaysia's exports.

Aggressive rate hikes by the U.S. Federal Reserve also present financing challenges to the Malaysian economy as bond yields rise in tandem



with the U.S. bond yields. On a positive note, the strong earnings recovery, larger cash buffers and lower leverage particularly for larger corporates provide comfort that corporate sector balance sheets would remain robust against increasing refinancing costs.

POLICY RECOMMENDATIONS

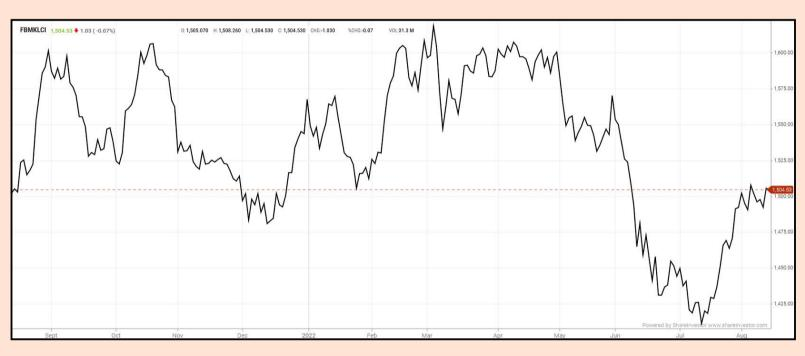
While supportive fiscal policy remains critical to narrow the disparity across sectors, a faster pace of fiscal consolidation over the medium term is warranted to safeguard fiscal sustainability. AMRO welcomes the increase in expenditure in the 2022 budget, with more targeted support to vulnerable groups and greater allocation to development expenditure, while lowering the fiscal deficit to-GDP ratio. As the recovery becomes more firmly entrenched, tax reforms—especially with regard to indirect taxes—could be implemented, starting in 2023, to boost fiscal revenue and facilitate a faster reduction of the high debt-to-GDP ratio.

BNM has started to normalize monetary policy, a welcome move given the strong rebound in economic activity and elevated global inflationary pressures. The policy rate, which was raised from a record low, has scope to increase further as the output gap continues to narrow and inflation continues to rise. Meanwhile, the gradual phasing out of the loan relief schemes in 2022 comes at an appropriate time as business and labor market conditions continue to improve. Loan impairments could emerge as a result, but the banks should be able to withstand the credit losses given their ample buffers and pre-emptive provisioning.

Lastly, proactive initiatives to facilitate foreign direct investments and to mitigate the impact of climate change are highly commendable and should be sustained to propel the economy to a progressively more sustainable path. It would be critical to ensure the timely realization of investment commitments while strengthening workforce upskilling programs and the domestic financing ecosystem. At the same time, stepping up disaster preparedness and speeding up the implementation of policies that incentivize the shift to low-carbon domestic activities would place Malaysia on a strong footing to deal with the risks surrounding climate change.

EYE ON THE MARKETS

This week, on Friday (12Aug), the Ringgit opened at 4.4475 against the USD from 4.4595 on Monday (8Aug). Meanwhile, the Ringgit was 3.2461 to the Sing Dollar on Friday (5Aug). On Monday (8Aug), the FBM KLCI opened at 1501.58. As at Friday (12Aug) 10:00am, the FBM KLCI is up 2.95 points for the week at 1504.53. Over in US, the overnight Dow Jones Industrial Average closed up 27.16 points (+0.08%) to 33,336.67 whilst the NASDAQ shed 74.89 points (-0.58%) to 12,779.91.



KLCI 1 Year Chart



Invest |25

Over 5 trading days



- ShareInvestor WebPro (www.shareinvestor.com/my)
- Price > Stock Prices
 Select Market: NASDAQ / NYSE / IDX / SET / HKEX / SGX (One bourse at a time)
 select Stocks Tab

4. select Ranking Top Gainers or Top Losers (Over 5 Trading Days)
5. Mouse over Column Layout > select Edit Customs > select Name > select Last Done Price > select 5 Days Change > select 52 Weeks High > select 52 Weeks Low > Mouse Over Column Layout > select Custom

NASDAQ (USD)

Top Gainers						
Name	Last Done	Change Over 5 Days	52 Weeks High	52 Weeks Low		
KARUNA THERAPEUTICS INC	261.310	+126.910	257.000	92.260		
BOOKING HOLDINGS INC	2,063.760	+116.510	2,715.660	1,669.340		
SHOCKWAVE MEDICAL INC	281.520	+62.120	267.303	113.360		
SVB FINANCIAL GROUP	455.210	+38.950	763.220	355.371		
FIRST CITIZENS BANCSHARES INC NRTH	827.500	+37.590	947.710	598.010		

Top Losers				
Name	Last Done	Change Over 5 Days	52 Weeks High	52 Weeks Low
TESLA INC	859.890	-66.010	1,243.490	620.570
LAM RESEARCH CORP	497.460	-34.390	731.849	375.870
KLA CORPORATION	372.750	-24.650	457.120	282.830
BIONTECH SE SPON ADS EACH REP 1 ORD SHS	158.590	-21.850	464.000	117.080
MODERNA INC	171.810	-22.370	497.490	115.610

NYSE (USD)

rop damers				
Name	Last Done	Change Over 5 Days	52 Weeks High	52 Weeks Low
BERKSHIRE HATHAWAY INC	445,301.990	+5773.070	544,389.260	396,500.000
TEXAS PACIFIC LAND CORPORATION	1,744.600	+103.050	1,886.040	946.290
DILLARDS INC	292.750	+54.370	416.710	167.030
MARKEL CORP	1,217.840	+35.980	1,519.245	1,162.000
AUTOZONE INC	2,230.830	+35.640	2,267.400	1,503.300

Top Losers				
Name	Last Done	Change Over 5 Days	52 Weeks High	52 Weeks Low
AMTD DIGITAL INC SPON ADS EACH REP 0.4 ORD SHS	214.000	-507.230	2,555.300	12.050
CABLE ONE INC	1,343.210	-28.440	2,136.135	1,049.810
BIO RAD LABORATORIES INC	518.950	-20.070	818.600	465.000
MEDIFAST INC	132.020	-16.030	242.570	125.180
HCI GROUP INC	58.130	-12.610	139.800	55.930

IDX (Rupiah)

Top Gainers				
Name	Last Done	Change Over 5 Days	52 Weeks High	52 Weeks Low
VALE INDONESIA TBK.	6,925.000	+825.000	8,800.000	4,240.000
BANK NEGARA INDONESIA (PERSERO) TBK.	8,525.000	+525.000	9,900.000	4,990.000
MERDEKA COPPER GOLD TBK.	4,470.000	+500.000	5,800.000	2,360.954
BANK BISNIS INTERNASIONAL TBK.	4,320.000	+420.000	6,000.000	56.670
FKS MULTI AGRO TBK.	7,300.000	+400.000	16,850.000	5,025.000

TOP LOSETS				
Name	Last Done	Change Over 5 Days	52 Weeks High	52 Weeks Low
INDO TAMBANGRAYA MEGAH TBK.	37,600.000	-1,800.000	41,275.000	15,075.000
INTI BANGUN SEJAHTERA TBK.	8,575.000	-1,425.000	10,900.000	3,420.000
INDO KORDSA TBK.	8,375.000	-1,350.000	13,750.000	5,500.000
UNITED TRACTORS TBK.	31,900.000	-1,300.000	34,050.000	18,575.000
INDOINTERNET TBK.	20,100.000	-600.000	33,400.000	18,300.000

SET (Thai Baht)

Top Gainers				
Name	Last Done	Change Over 5 Days	52 Weeks High	52 Weeks Low
INSURE	348.000	+181.000	348.000	22.000
NSI	120.500	+25.500	131.000	76.000
DELTA	554.000	+12.000	790.000	287.000
SFP	130.000	+11.000	162.000	100.000
ВН	190.000	+6.500	197.000	123.000

lop Losers				
Name	Last Done	Change Over 5 Days	52 Weeks High	52 Weeks Low
KCE	57.000	-8.500	95.000	52.250
ото	12.300	-5.400	19.400	4.293
мтс	45.750	-5.000	65.000	40.250
DITTO	55.250	-4.000	94.000	15.500
STANLY	167.500	-4.000	198.500	165.000

HKEX (HKD)

Top Gainers				
Name	Last Done	Change Over 5 Days	52 Weeks High	52 Weeks Low
BEIGENE LTD	118.800	+14.800	278.600	73.800
IN TECHNICAL PRODUCTIONS HLDS LTD	10.500	+10.000	11.040	0.500
SUNNY OPTICAL TECHNOLOGY GROUP	121.500	+9.700	258.000	93.550
ANGELALIGN TECHNOLOGY INC	150.000	+8.300	409.000	100.000
ORIENT OVERSEAS INT	263.600	+7.000	284.800	111.300

Top Losers				
Name	Last Done	Change Over 5 Days	52 Weeks High	52 Weeks Low
JD.COM INC	221.200	-24.800	365.000	160.100
NOAH HOLDINGS PRIVATE WEALTH AND AS	261.000	-13.800	286.400	240.800
LI AUTO INC	124.300	-10.000	165.300	67.300
BYD COMPANY LIMITED	286.000	-9.000	333.000	165.000
HONG KONG EXCHANGES & CLEARING	348.000	-8.800	515.000	314.000

SGX (SGD)

Top Gainers				
Name	Last Done	Change Over 5 Days	52 Weeks High	52 Weeks Low
DBS	33.470	+1.060	37.490	29.180
JMH USD	54.740	+0.710	62.100	49.980
VENTURE	18.130	+0.570	19.630	16.240
JARDINE C&C	31.420	+0.520	32.000	18.930
AZEUS	6.500	+0.250	10.060	3.380

Top Losers				
Name	Last Done	Change Over 5 Days	52 Weeks High	52 Weeks Low
NIO INC. USD OV	19.840	-0.510	25.350	14.200
UOB	27.410	-0.430	33.330	25.280
DIGILIFE TECH	1.620	-0.160	2.110	1.140
SAMUDERASHIPPING	1.060	-0.150	1.270	0.357
ASCENT BRIDGE ^A	0.800	-0.110	1.440	0.770

Disclaimer: The information on this page is provided as a service to readers. It does not constitute financial advice and/or any investment recommendations. Past performance is not indicative of future results. We assume no liability for damages resulting from or arising out of the use of such information. It would be best if you did your own research to make your personal investment decisions wisely or consult a licenced investment advisor.

ARELIEF RALLY



Pankaj C Kumar

Pankaj is a former **CIO** and Head of Research, presently focused on economic, market and corporate analyses. The views expressed here are entirely the writer's own.

ith the US headline inflation and core Consumer Price Index (CPI) easing, rising by 8.5% and 5.9% y-o-y in July, and a tad lower than the market forecast of 8.7% and 6.1% print respectively, global markets cheered as the lower inflation prints suggest that the Federal Reserve will be under reduced pressure to be ultra-hawkish in its efforts to contain inflation, which has resulted in the relentless increase in interest rates. However, although the core inflation reading was also better than expected, the pace of increase was flat when compared with the preceding month's print of the same rate of growth. The lower inflation readings allowed markets to post strong rallies on Wednesday while Asian markets generally closed firmer across the region on the back of Wall Street gains.

ECONOMY

Out of the US, the July jobs numbers were another blow-out as Non-Farm Payrolls came in 528,000, more than double the median 258,000 estimated

BEHIND THE ACTION



by economists, while the unemployment rate too dropped to 3.5%, a 50year low, against a forecast of 3.6%. The strong data had raised bets that the Federal Reserve may go for a 75-bps hike in its September meeting although this has now been re-adjusted following the slower headline inflation readings on Wednesday.

China's external trade data released on Sunday beat expectations, rising by 18% y-o-y against an estimate of a 14.1% gain, but imports growth was much slower than expected, rising by just 2.3% y-o-y compared with a 4% increase that was expected. However, July imports growth was much better than the preceding month's pace of a 1% increase. China too saw easing inflationary pressure as the July headline CPI and Producer Price Index (PPI), which came in at a y-o-y growth rate of 2.7% and 4.2%, was lower than the market expectations of 2.9% and 4.8% growth respectively.

Meanwhile, Indonesia's 2Q GDP grew by 5.4% y-o-y, well ahead of the market's median estimate of a 5.2% gain, driven by strong domestic demand and strong performance from the external sector on the back of firm commodity prices. Philippines 2Q GDP growth too was relatively strong, registering a growth of 7.4% y-o-y but missed the expected 8.4% rise that economists were looking for and was slower than the preceding quarter's y-o-y growth of 8.2%. In other news, Thailand's July headline CPI remained elevated, rising by 7.6% y-o-y, although a tad lower than the preceding month's pace of 7.7%. However, the core CPI continued to climb, this time rising by 3.0% y-o-y from June's increase of 2.5%. Bank of Thailand finally yielded to market pressure and raised its benchmark interest rate by 25bps to 0.75%. The Philippines too saw headline inflation sustaining its high readings with an increase of 6.4% y-o-y in July against 6.1% in June.

Locally, Malaysia's international reserves as at July 29, 2022 rose by US\$2.2bil to US\$109.2bil. In ringgit terms, the reserves stood at RM480.77bil, up RM9.73bil or 2.1% from RM471.04bil as at July 15, 2022. In other news, the Malaysian Rubber Glove Manufacturers

Association estimated that the glove industry suffered losses of about RM1.8bil from 2020 to 2022 due to the US Custom and Border Protection (CBP) sanctions on six glove companies. Meanwhile, Deputy Finance Minister revealed that the Employees Provident Fund members withdrew a total of RM145bil across various withdrawal schemes over the past two years. In addition, due to the withdrawals, some 52% or 6.62mil members aged under 55 years have savings of less than RM10,000 in their accounts, of which some 3.2mil of them have savings of less than RM1,000 each.

In other economic news, Malaysia's unemployment rate fell by 0.1 percentage points to 3.8% in June 2022 as the number of employed persons improved by 0.04mil to 15.94mil while the number of unemployed Malaysians dropped by 7,100 persons to 630,600. Meanwhile, Manufacturing Sales continued to increase at a robust rate as the June sales surged 23.4% y-o-y to RM153.5bil as all sectors registered y-o-y gains of between 11.8% and as high as 47.5% for the Transport Equipment and Other Manufacturers sector. Other data saw the June Industrial Production Index (IPI) rising by 12.1% y-o-y, led by a 14.5% and 14.1% y-o-y surge in the Manufacturing and Electricity sectors respectively, while the Mining sector improved by just 2.1% y-o-y. Plantation sector statistics too were released this week, which showed a 7.7% m-o-m increase in palm oil stocks to 1.77mil metric tonnes (MT) as palm oil production rose by 1.8% m-o-m to 1.57mil MT. Year-to-date, palm oil production remains flat, down by 0.4% y-o-y to 9.84mil MT but the stock level is 18.5% higher y-o-y.

The Wholesale and Retail Sales data for July too were relatively strong as total sales surged 44% y-o-y to RM132.8bil, mainly due to the low base effect as a result of the Movement Control Order 3.0 that started on June 1, 2021, which primarily impacted motor vehicle sales then. Compared with a year ago, Wholesale Trade rose by 19.3% to RM60.5bil, while Retail Trade increased 38.4% y-o-y to RM56.2bil.

CORPORATE

KSL Holdings is buying 84.09 acres of landbank in Mukim Pulai, Johor Bahru from Tropicana Corporation for RM109.9mil or RM30psf. Hextar Industries (HIB) is buying a 100% stake in a fertilizer manufacturing business from its major shareholder Hextar Holdings Sdn. Bhd. for RM480mil via the issuance of 1.6mil new HIB shares at RM0.30 per share. The sale of the four urban highways is set to go through as shareholders of Gamuda and Litrak have approved the proposed sale to Amanat Lebuhraya Rakyat for RM4.477bil.

Meanwhile, TDM has been ordered to pay RM275.1mil to the National Accounts of Indonesia for fire incidents caused by its plantation subsidiary companies in West Kalimantan. Nevertheless, TDM will be appealing against the order made by the Court of Sintang. In another legal tussle involving Malaysia Airports and Capital A, subsidiaries both parties have now decided to drop their respective legal proceedings against each other.

EQUITY

Global markets were mostly firmer as the lower-than-expected headline inflation prints prompted investors to turn "risk-on" as investors perceived inflation has peaked. Markets mostly rose with gains of between 0.5% to as much as 3.4% on the Taiwan Stock Exchange Weighted Index, while markets that fell saw marginal losses of between 0.1% and 0.5%. Locally, the KLCI closed the week mostly mixed as the benchmark index gave up 2.15 pts or 0.1% to close at 1,505.56 pts, dragged by selling pressure in the two index-linked glove stocks, Hartalega and Top Glove, which fell by 18.6% and 8.4% respectively week-on-week.

For the week ended August 10, foreigners stepped-up their net buying interest with an inflow of RM357.3mil while retailers too were net buyers with an outflow of RM64.6mil. Local institutions remained net sellers with an outflow of RM421.9mil.

EYE ON WEEK AHEAD

Later today, Bank Negara will be releasing the 2Q 2022 GDP data with the market looking at a headline growth of 6.7%, mainly driven by strong manufacturing performance and a pickup in domestic demand. Over in the US, the August preliminary University of Michigan Consumer Sentiment Index is due, with the market expecting a slight pick-up to 52.5 from 51.5 in July.

On Monday, August 15, China will be releasing the July IPI and Retail Sales, which are expected to see some improvement with a reading of 4.5% and 5.0% from 3.9% and 3.1% in June respectively. The cumulative Fixed Asset Investments for the first seven months of 2022 is also due, which is expected to register an increase of 6.2% y-o-y. On Tuesday, August 16, the US will release key housing data with the July Building Permits and Housing Starts report. On Wednesday, August 17, the Reserve Bank of New Zealand (RBNZ) is expected to announce another 50bps hike in its Cash Rate to 3.0% from 2.5%, although there is a strong likelihood that the RBNZ will turn less hawkish thereafter on easing inflationary pressures. On the same day, all eyes will also turn to the US as the July Retail Sales are due, with the market looking at a flattish growth of 0.1% m-o-m. In addition, the Federal Reserve Open Committee (FOMC) meeting minutes too will likely be of interest to investors as they may provide further details as to the Fed's assessment of its rate hikes as well as its plan to shrink the size of its balance sheet.

Pankaj is a former CIO and Head of Research, presently focused on economic, market and corporate analyses. The views expressed here are entirely the writer's own.



Learn how to identify Hot Stocks using Technical Analysis (TA) and Fundamental Analysis (FA)

SIGN UP FOR Invest IT'S FREE!!!





STOCK MARKET **HEADWINDS IN** 2H2022



Devanesan Evanson

Chief Executive Officer, Minority Shareholders Watch Group

t a glance, Bursa Malaysia-listed companies seem to have priced in the numerous headwinds predicted for 2022 - from the prolonging Russia-Ukraine conflict to the US Federal Reserve's aggressive stance on interest rate hikes. These challenges have overwhelmed the stronger economic growth as Malaysia reopened its international borders on 1 April 2022 and even the surge in foreign fund inflows.

HISTORICAL MARKET DOWNTURNS IN MALAYSIA

On 13 July, the FBM KLCI fell to its year-to-date (YTD) low of 1,411 points. As of end-July, the benchmark index was down 4.8% YTD or 13% from its post-COVID-19 peak level of 1,685 points on 12

FROM THE OBSERVER



December 2020. Since 1995, the average duration of a Malaysian market downturn had been 13.6 months with the longest being 23 months.

An analysis by CGS-CIMB Research revealed that the Malaysian market may have peaked on 12 December 2020 and appears to be on a downtrend after having fallen 13% from its peak. Tracking the key sectoral index during the previous market downturn periods, it was found that the construction, property, finance and small-cap sectors (local cyclical sectors) tended to underperform the FBM KLCI. Sectors that tend to perform better against the benchmark index in most instances during past market downturns are consumer, technology, telco, healthcare, and utilities. It was also observed that the technology and transport sectors have gained the most since their COVID-19 lows (166% and 70% respectively) while the real estate investment trust and utilities sectors have gained the least (3% and 10% respectively). Sectors that have pared down most of their gains from previous COVID-19 peaks were the healthcare, energy, and construction sectors (between 16% and 56%).

KEY EVENTS TO WATCH IN 2H2022

Here are some headwinds that minority shareholders or retail investors should be wary of, given that the wise have always cautioned against assuming that there are no crocodiles lurking in calm waters. Although the FBM KLCI has firmed up from its YTD low of 1,411 points on 13 July, the market may not have bottomed out yet due to elevated risks from worldwide inflationary pressure, further interest rate hikes, a slowdown in China's economic growth, and escalating sanctions related to the Russia-Ukraine conflict. What more with the recent tensions between China and the US over Taiwan. As such, it is expected that market sentiment will remain weak with downside risk in third quarter of 2022 as markets attempt to price in peak US interest rates.

Thereafter, the market could be range-bound with potential upside if concerns over rate hikes or US recession risks subside and earnings risks for Malaysian corporates have been priced in. This could offer trading



opportunities for investors looking for bargains in the stock market over the medium term. Some positive news for the local bourse is the return of foreign workers, better-than-expected tourist arrivals, easing inflationary pressure, a resolution to some of the ESG (environmental, social and governance) concerns relating to forced labour, and hopefully, a marketfriendly Budget 2023. Moreover, there is additional liquidity for domestic institutional funds like the Employees Provident Fund (EPF) following the end of its unprecedented one-off withdrawal schemes which totalled RM141 billion.

OTHER KEY EVENTS TO WATCH OUT FOR IN THE 2H2022 ARE:

- Monetary policy decisions of central banks
- Potential fiscal stimulus measures to avert global slowdown/ recession
- Potential 15th General Election (GE15) and its outcome
- Results seasons in August 2022 and November 2022
- 5G development
- Risk of any major COVID-19 or other outbreaks that may lead to imposition of lockdowns.

Overall, the market is expected to be volatile throughout the 2H2022 as it adjusts to the various challenges.

BENEFICIARIES OF A WEAKER RINGGIT

The ringgit has depreciated by 6.3% YTD to RM4.425 against the greenback. Historically, a weaker ringgit tends to be negative for the FBM KLCI as it will trigger an outflow of foreign funds. Nevertheless, analysts opine that the ringgit depreciation is probably nearing the end as the market has priced in the US Fed's hawkish stance and China's bearish outlook. On top of that, the return of foreign tourists should bring in the much needed inflows. This should benefit hospitality players.

A weak ringgit generally benefits exporters – from palm oil producers to rubber gloves, technology, oil and gas (O&G), shipping, furniture, timber and food or manufacturing companies with a high proportion of export earnings or where Malaysia has a competitive edge in terms of land, power, labour costs and investment incentives. On the same note, this is also positive for companies that earn a high proportion of their revenue from foreign subsidiaries (e.g., IHH Healthcare Berhad, PPB Group Berhad and MISC Berhad). On the contrary, a weak ringgit is a bane for auto players, airlines and consumer products companies if they are not able to pass on the higher costs to consumers due to weak demand. Other key losers of a weaker ringgit are companies with high foreign shareholding and high costs denominated in foreign currencies.

BENEFICIARIES OF OPR HIKES

The overnight policy rate (OPR) currently stands at 2.25% after two consecutive hikes in 2022 by Bank Negara Malaysia (BNM). CGS-CIMB Research expects BNM to further raise the benchmark rate by another 25bps in September to end 2022 with a rate of 2.50%, followed by another two 25bps hikes in 1H 2023. The research house foresees BNM to remain steadfast in policy normalisation even if that means a greater divergence from the more hawkish US Fed. In its view, BNM's key focus is to prioritise domestic growth and address inflationary pressures and it will utilise other approaches to handle currency volatility. Overall, OPR hikes are positive for banks with potential expansion in net interest margin. Companies with high net cash balances could also benefit from higher interest income. However, rise in interest rate is negative for cyclical sectors such as property, auto and consumer due to a decrease in consumers' disposable income. A rate hike is also negative for companies with high borrowings due to higher interest expense.

POTENTIAL GE15 BENEFICIARIES

Another major market risk for investors is the impending general election. Highly regulated sectors or companies dependent on government



contracts are likely to see higher volatility pre-election and could potentially benefit post-election if there is more policy clarity. They include telcos, utilities, e-government service providers, contractors and selected consumer-related companies given that the Government is likely to implement market-friendly policies like cash hand-outs and subsidies to assist consumers.

ECONOMIC OUTLOOK

Notwithstanding the headwinds ahead, analysts generally assign positive outlooks on Malaysia's economic growth. CGS-CIMB Research maintained its 2022 GDP growth forecast of 6.2% while projecting the economy to expand 5.0% in 2023. After recording better-than-expected GDP growth of 5.0% y-o-y in 1Q 2022 (3.2% in 2021), the research house expects a continual outperformance in the following quarters. Extensive subsidies have provided room for consumer spending despite rising inflationary pressure. That said, Malaysia's economic growth may see signs of moderation towards the end of 2022 with challenges ahead such as the withdrawal of extraordinary policy support, the implementation of more targeted subsidy schemes, domestic political risks and global economic headwinds.

FURTHER FISCAL CONSOLIDATION

The Malaysian government is expected to maintain its fiscal deficit projection at 6.0% of GDP in 2022 despite the Finance Ministry's recent guide of a record high subsidy bill of RM77.3 billion for 2022 compared to the budgeted RM33 billion announced in Budget 2022. However, there are views that the government may consolidate its fiscal position in 2023, in view of the implementation of tax reform measures to broaden the government's revenue base and a re-orientation of fuel subsidy mechanism should commodity prices remain elevated. Moreover, the government has indicated that a targeted fuel subsidy mechanism is in the works with the re-introduction of Goods and Service Tax (GST) currently being studied.

Swan hosts

EXCLUSIVE 1920's

THEMED NETWORKING EVENT

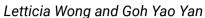
Sdn Bhd recently held a private networking party themed 1920's Prohibition, at Circa Bar in Bukit Damansara, Kuala Lumpur. The boudoir styled venue, enhanced by the musical stylings of DJ Jai Kahn, took guests from



Tammy Chan, Lim, Intan Maizura, Bingley Sim, Stefani Wan and Sasha Nordin

the business world, back to a time of changing social perspectives, the "Jazz Age" and the start of the women's rights movement. Familiar faces in the corporate world who attended the event include Gan Kim Khoon of AmInvestment, Bingley Sim of CIMB Investment,







Terrence Foo and Yap Jia Min



Chow Pui Hee



John Gilbert

Tee Sze Chiah of Maybank Investment, Denny Oh of Public Invest.

Stefani Wan, Director and founder of Swan Consultancy said "The servicegoal for all our clients, is to fit their unique strategic plan. Each is a special business which we provide a tailored PR and IR program. The core management team of Kah Jin Gan and Fintan Ng help to deliver this customisation. Networking is an integral part of the tailoring process, where we are able to connect our clients to each other and get to know them through



Charlene Chai, Chih Yi May, Ang Jie Yee, Kang Ai Na and Ong Chiao Wern



Jayden Pang, Brandon Tan and Jayden Tan



Chih Yi May, Lee Lisa and Ang Jia Yee



Lye Thim Loong and Kahjin Gan



Low Yii Chin, Mandy Onn, Aileen Tan and Lee Chin Hui



Chai Woon Hou



Loui Low, Charlene Chai and Ahmad Tarmidzi Mohd Sofie



Risen Jayaseelan and Dirk Quinten



Syruu Lim and Theo Mei Yee







Angeline Lee, Gan Teng Yi, Syruu Lim, Theo Mei Yee, Lee Shixi, Goh Yao Yan, Stanley Seow, Tan Heng Hui, and Dennis Tan



Ramesh Manimekalanandan, Gan Kim Khoon and Vincent Lau



Risen Jayaseelan and Fintan Ng



Tee Kim Xiong and Sabrina Halim



Ronnie Tan and Denny Oh

a fun event." Dinner and drinks, fortune telling and a photo booth were part of the entertainment for the night where in keeping with the theme, prohibition of negativity was promoted to make-way for future prosperity.

In its fourth year of business, Swan Consultancy continues to gain a client base of listed companies, lifestyle brands and more. The event also saw a silent vote by guests where 14 winners walked away with titles like "Great Gatsby", "Hemmingway", "Fashionista", "Wiseguy", "The Tough Guy", "The Sheik", "The Party Queen", "The Bee's Knees", "The Gangsta", "Calmer of Storms", "The Cool Cat", "The Hotsy-Totsy", "The Looker" and "The Doll" Award.



Stefani Wan and Agnes Wong



Dirk Quinten, Stefani Wan and Kim Wan

INSIDER ACTIVITY

Notice Period is 31 July 2022 - 06 August 2022

FRIDAY AUG 12, 2022 **Inveșt** | 39

DEFINITION: Insider Activity shows the trades made by substantial shareholders or directors of the company. Purchases by the directors and company share buyback may indicate the share price is undervalued and brings confidence to the price trend of the share price.



ShareInvestor WebPro > Fundamental > Insider Trades > click Search tab > Select Bursa > click Stock name > scroll up and leave at <Select Counter> Type Date Range for Announcement Date > click Search

Notice Period is 31 July 2022 - 06 Aug	

Effective Change Date Stock Name		Buyer/ Seller Name [Classification]	Bought No. of Shares / (Sold) After Trade ['000] ['000]		Effective Change Date	Stock Name	Buyer/ Seller Name [Classification]	Bought / (Sold) ['000]	No. of S After T ['00	Γrade	
	Nume		Total	Total	% Held		Name		Total	Total	% Held
02 Aug 2022 - 03 Aug 2022	3A	MR TEO KWEE HOCK [SSH]	-428	48,974	10.015	05 Aug 2022 - 05 Aug 2022	BORNOIL	MT 23 RESOURCES LTD [SSH]	28,880	561,726	6.488
29 Jul 2022 - 29 Jul 2022	3A	MR TEO KWEE HOCK [SSH]	-491	49,402	10.102	05 Aug 2022 - 05 Aug 2022	BORNOIL	DATO AWANG BIN AHMAD @ AWANG ARIFFIN [SSH]	28,880	561,726	6.488
02 Aug 2022 - 02 Aug 2022	ABMB	EMPLOYEES PROVIDENT FUND BOARD [SSH]	-98 -76	167,562	10.824	03 Aug 2022 - 03 Aug 2022	BORNOIL	DATUK JOSEPH LEE YOK MIN @ AMBROSE [DIR/CEO]	50	1,430,857	17.12
01 Aug 2022 - 01 Aug 2022 29 Jul 2022 - 29 Jul 2022	ABMB	EMPLOYEES PROVIDENT FUND BOARD [SSH] EMPLOYEES PROVIDENT FUND BOARD [SSH]	-185	167,660 167,736	10.83	03 Aug 2022 - 03 Aug 2022 03 Aug 2022 - 03 Aug 2022	BORNOIL	AA DAMAI SENTRAL SDN BHD [SSH] JANE BINTI RANJAH [SSH]	6,560 6,560	532,846 532,846	6.375
28 Jul 2022 - 28 Jul 2022	ABMB	EMPLOYEES PROVIDENT FUND BOARD [SSH]	-184	167,922	10.847	03 Aug 2022 - 03 Aug 2022	BORNOIL	DATO AWANG BIN AHMAD @ AWANG ARIFFIN [SSH]	6,560	532,846	6.375
27 Jul 2022 - 27 Jul 2022	ABMB	EMPLOYEES PROVIDENT FUND BOARD [SSH]	-282	168,106	10.859	03 Aug 2022 - 03 Aug 2022	BORNOIL	MT 23 RESOURCES LTD [SSH]	6,560	532,846	6.375
28 Jul 2022 - 28 Jul 2022	AEON	EMPLOYEES PROVIDENT FUND BOARD [SSH]	566	148,147	10.552	02 Aug 2022 - 02 Aug 2022	BURSA	EMPLOYEES PROVIDENT FUND BOARD [SSH]	241	78,973	9.758
02 Aug 2022 - 02 Aug 2022	ALLIANZ	EMPLOYEES PROVIDENT FUND BOARD [SSH]	2	12,336	6.932	01 Aug 2022 - 01 Aug 2022	BURSA	EMPLOYEES PROVIDENT FUND BOARD [SSH]	46	78,732	9.728
01 Aug 2022 - 01 Aug 2022	ALLIANZ	EMPLOYEES PROVIDENT FUND BOARD [SSH]	0.4	12,333	6.93	29 Jul 2022 - 29 Jul 2022	BURSA	EMPLOYEES PROVIDENT FUND BOARD [SSH]	152	78,686	9.723
28 Jul 2022 - 28 Jul 2022	ALLIANZ	EMPLOYEES PROVIDENT FUND BOARD [SSH]	15	12,333	6.93	03 Aug 2022 - 03 Aug 2022	CAELY	MISS KOO CHEN YENG [DIR/CEO]	10,000	49,382	19.122
27 Jul 2022 - 27 Jul 2022 02 Aug 2022 - 02 Aug 2022	ALLIANZ	EMPLOYEES PROVIDENT FUND BOARD [SSH] EMPLOYEES PROVIDENT FUND BOARD [SSH]	308	12,318 335,886	6.922 10.145	03 Aug 2022 - 03 Aug 2022	CAELY	MISS KOO CHEN YENG [SSH]	10,000	49,382	19.122
02 Aug 2022 - 02 Aug 2022 01 Aug 2022 - 01 Aug 2022	AMBANK	EMPLOYEES PROVIDENT FUND BOARD [SSH] EMPLOYEES PROVIDENT FUND BOARD [SSH]	300	335,577	10.145	03 Aug 2022 - 03 Aug 2022	CAELY	DATO SRI TEE YAM [SSH]	10,000	49,381	19.122 5.432
29 Jul 2022 - 29 Jul 2022	AMBANK	EMPLOYEES PROVIDENT FUND BOARD [SSH]	1,000	335,277	10.127	03 Aug 2022 - 03 Aug 2022 01 Aug 2022 - 01 Aug 2022	CAELY	DATO' WIRA NG CHUN HAU [SSH] MISS KOO CHEN YENG [DIR/CEO]	5,500	14,027 39,382	15.249
28 Jul 2022 - 28 Jul 2022	AMBANK	EMPLOYEES PROVIDENT FUND BOARD [SSH]	1,000	334,277	10.096	01 Aug 2022 - 01 Aug 2022	CAELY	DATO' SRI TEE YAM [SSH]	5,500	39,381	15.249
27 Jul 2022 - 27 Jul 2022	AMBANK	EMPLOYEES PROVIDENT FUND BOARD [SSH]	1,000	333,277	10.066	01 Aug 2022 - 01 Aug 2022	CAELY	DATO' WIRA NG CHUN HAU [SSH]	-5,500	28,027	10.853
02 Aug 2022 - 02 Aug 2022	AMEDIA	MR CHIN HOW SAM [DIR/CEO]	65	967	0.31	01 Jul 2022 - 01 Jul 2022	CAELY	MISS KOO CHEN YENG [SSH]	5,500	39,382	15.249
02 Aug 2022 - 04 Aug 2022	ANCOMNY	DATO' SIEW KA WEI [SSH]	51	185,454	21.636	27 Jul 2022 - 27 Jul 2022	CAELY	DATO' SRI TEE YAM [SSH]	4,500	33,882	13.12
02 Aug 2022 - 04 Aug 2022	ANCOMNY	DATO SIEW KA WEI [DIR/CEO]	51	185,454	21.636	27 Jul 2022 - 27 Jul 2022	CAELY	MISS KOO CHEN YENG [SSH]	4,500	33,882	13.12
02 Aug 2022 - 02 Aug 2022	ANCOMNY	MR SIEW KA KHEONG [SSH]	-495	50,113	5.847	27 Jul 2022 - 27 Jul 2022	CAELY	MISS KOO CHEN YENG [DIR/CEO]	4,500	33,881	13.12
02 Aug 2022 - 02 Aug 2022	ANCOMNY	MR SIEW KA KHEONG [DIR/CEO]	-495	50,113	5.847	04 Aug 2022 - 04 Aug 2022	CBIP	DATUK LIM CHAI BENG [SSH]	20	179,029	37.458
02 Aug 2022 - 02 Aug 2022 02 Aug 2022 - 02 Aug 2022	ANCOMNY	SIEW NIM CHEE & SONS SDN. BHD. [SSH] DATO SIEW KA WEI [DIR/CEO]	-495 15	48,291 42,398	5.634 26.71	04 Aug 2022 - 04 Aug 2022	CBIP	DATUK LIM CHAI BENG [DIR/CEO]	20	179,029	37.458
02 Aug 2022 - 02 Aug 2022	ANCOMNY	MR SIEW KA KHEONG [DIR/CEO]	-710	8,581	5.406	03 Aug 2022 - 03 Aug 2022 03 Aug 2022 - 03 Aug 2022	CBIP	DATUK LIM CHAI BENG [DIR/CEO] DATUK LIM CHAI BENG [SSH]	236	179,009 179,009	37.454 37.454
01 Aug 2022 - 01 Aug 2022	ANCOMNY	MR LEE CHEUN WEI [DIR/CEO]	45	18,705	11.784	02 Aug 2022 - 02 Aug 2022	CBIP	DATUK LIM CHAI BENG [DIR/CEO]	97	179,009	37.404
29 Jul 2022 - 29 Jul 2022	ANCOMNY	SIEW NIM CHEE & SONS SDN. BHD. [SSH]	-1,500	48,786	5.691	02 Aug 2022 - 02 Aug 2022	CBIP	DATUK LIM CHAI BENG [SSH]	97	178,773	37.404
01 Aug 2022 - 01 Aug 2022	ANCOMNY	DATO SIEW KA WEI [DIR/CEO]	12	42,383	26.689	01 Aug 2022 - 01 Aug 2022	CBIP	DATUK LIM CHAI BENG [DIR/CEO]	52	178,676	37.384
29 Jul 2022 - 29 Jul 2022	ANCOMNY	MR SIEW KA KHEONG [SSH]	-1,500	50,608	5.905	01 Aug 2022 - 01 Aug 2022	CBIP	DATUK LIM CHAI BENG [SSH]	52	178,676	37.384
28 Jul 2022 - 01 Aug 2022	ANCOMNY	DATO' SIEW KA WEI [SSH]	184	185,403	21.631	01 Aug 2022 - 01 Aug 2022	CGB	MR CHEW HIAN TAT [SSH]	6,500	38,140	30.565
28 Jul 2022 - 01 Aug 2022	ANCOMNY	DATO SIEW KA WEI [DIR/CEO]	184	185,403	21.631	01 Aug 2022 - 01 Aug 2022	CGB	MR CHEW HIAN TAT [DIR/CEO]	6,500	38,140	30.565
29 Jun 2022 - 29 Jun 2022	ANCOMNY	MR SIEW KA KHEONG [DIR/CEO]	-1,500	50,608	5.905	01 Aug 2022 - 01 Aug 2022	CGB	MR LEE CHEE VUI [DIR/CEO]	-6,500	14,728	11.802
28 Jul 2022 - 28 Jul 2022	APM	DATO' TAN HENG CHEW [DIR/CEO]	2,402	104,308	53.356	01 Aug 2022 - 01 Aug 2022	CGB	MR SOO YU CHAI [SSH]	-6,500	14,728	11.802
01 Aug 2022 - 02 Aug 2022 01 Aug 2022 - 02 Aug 2022	ASIAFLE	ABIGAIL P. JOHNSON [SSH] FMR LLC [SSH]	-14	12,826 12,826	6.585	01 Aug 2022 - 01 Aug 2022	CGB	RYRT HOLDINGS SDN. BHD. [SSH]	-6,500	14,728	11.802
01 Aug 2022 - 02 Aug 2022 01 Aug 2022 - 02 Aug 2022	ASIAFLE	FIDELITY MANAGEMENT & RESEARCH COMPANY LLC [SSH]	-14	12,128	6.383	01 Aug 2022 - 01 Aug 2022	CGB CHHB-WB	MR LEE CHEE VUI [SSH] TAN SRI LEE KIM TIONG @ LEE KIM YEW [SSH]	-6,500 -2,000	14,728 67,005	11.802 52.211
28 Jul 2022 - 28 Jul 2022	ASIAFLE	FMR LLC [SSH]	-21	12,840	6.593	03 Aug 2022 - 03 Aug 2022 03 Aug 2022 - 03 Aug 2022	CHHB-WB	TAN SRI LEE KIM TIONG @ LEE KIM YEW [DIR/CEO]	-2,000	67,005	52.211
28 Jul 2022 - 28 Jul 2022	ASIAFLE	ABIGAIL P. JOHNSON [SSH]	-21	12,840	6.593	02 Aug 2022 - 02 Aug 2022	CIHLDG	DATO' SUKUMARAN S/O RAMASAMY [DIR/CEO]	42	3,650	2.253
28 Jul 2022 - 28 Jul 2022	ASIAFLE	FIDELITY MANAGEMENT & RESEARCH COMPANY LLC [SSH]	-21	12,142	6.234	01 Aug 2022 - 01 Aug 2022	CIMB	KUMPULAN WANG PERSARAAN (DIPERBADANKAN) [SSH]	1,000	713,510	6.81
27 Jul 2022 - 27 Jul 2022	ASIAFLE	FMR LLC [SSH]	-1	12,861	6.603	28 Jul 2022 - 28 Jul 2022	CIMB	EMPLOYEES PROVIDENT FUND BOARD [SSH]	-3,104	1,677,510	16.02
27 Jul 2022 - 27 Jul 2022	ASIAFLE	ABIGAIL P. JOHNSON [SSH]	-1	12,861	6.603	29 Jul 2022 - 29 Jul 2022	CIMB	KUMPULAN WANG PERSARAAN (DIPERBADANKAN) [SSH]	330	712,510	6.8
27 Jul 2022 - 27 Jul 2022	ASIAFLE	FIDELITY MANAGEMENT & RESEARCH COMPANY LLC [SSH]	-1	12,163	6.245	27 Jul 2022 - 27 Jul 2022	CIMB	EMPLOYEES PROVIDENT FUND BOARD [SSH]	-2,740	1,680,613	16.05
02 Aug 2022 - 02 Aug 2022	AXIATA	EMPLOYEES PROVIDENT FUND BOARD [SSH]	-121	1,535,678	16.734	28 Jul 2022 - 28 Jul 2022	CIMB	KUMPULAN WANG PERSARAAN (DIPERBADANKAN) [SSH]	-315	712,180	6.8
01 Aug 2022 - 01 Aug 2022	AXIATA	EMPLOYEES PROVIDENT FUND BOARD [SSH]	-292	1,535,799	16.736	26 Jul 2022 - 26 Jul 2022	CIMB	KUMPULAN WANG PERSARAAN (DIPERBADANKAN) [SSH]	-2,000	712,495	6.8
29 Jul 2022 - 29 Jul 2022 28 Jul 2022 - 28 Jul 2022	AXIATA	EMPLOYEES PROVIDENT FUND BOARD [SSH] EMPLOYEES PROVIDENT FUND BOARD [SSH]	-1,000 -1,534	1,536,092 1,537,092	16.739 16.75	25 Jul 2022 - 25 Jul 2022	CIMB	EMPLOYEES PROVIDENT FUND BOARD [SSH]	51	1,683,353	16.07
02 Aug 2022 - 02 Aug 2022	AXREIT	EMPLOYEES PROVIDENT FUND BOARD [SSH]	467	265,085	16.153	22 Jul 2022 - 22 Jul 2022 21 Jul 2022 - 21 Jul 2022	CIMB	EMPLOYEES PROVIDENT FUND BOARD [SSH] EMPLOYEES PROVIDENT FUND BOARD [SSH]	-5,000 -5,000	1,683,302 1,688,302	16.07 16.12
01 Aug 2022 - 01 Aug 2022	AXREIT	EMPLOYEES PROVIDENT FUND BOARD [SSH]	396	264,618	16.125	01 Aug 2022 - 01 Aug 2022	CLMT	EMPLOYEES PROVIDENT FUND BOARD [SSH]	-246	291,191	13.511
02 Aug 2022 - 02 Aug 2022	AXREIT	KUMPULAN WANG PERSARAAN (DIPERBADANKAN) [SSH]	191	178,928	10.903	01 Aug 2022 - 01 Aug 2022	CMSB	GENERAL DATO' SERI DIRAJA TAN SRI (DR.) MOHD ZAHIDI BIN	100	100	0.009
29 Jul 2022 - 29 Jul 2022	AXREIT	EMPLOYEES PROVIDENT FUND BOARD [SSH]	450	264,222	16.101			HAJI ZAINUDDIN (RETIRED) [DIR/CEO]			
04 Aug 2022 - 04 Aug 2022	BAUTO	KUMPULAN WANG PERSARAAN (DIPERBADANKAN) [SSH]	-728	61,740	5.312	02 Aug 2022 - 02 Aug 2022	CRG	DATO' SRI CHIANG FONG YEE [DIR/CEO]	50	275,416	34.185
03 Aug 2022 - 03 Aug 2022	BAUTO	LEMBAGA TABUNG HAJI [SSH]	100	58,238	5.011	02 Aug 2022 - 02 Aug 2022 28 Jul 2022 - 28 Jul 2022	CRG	DATO' SRI CHIANG FONG YEE [SSH] EMPLOYEES PROVIDENT FUND BOARD [SSH]	1,025	201,777 143,241	25.045 6.201
02 Aug 2022 - 02 Aug 2022	BAUTO	LEMBAGA TABUNG HAJI [SSH]	100	58,138	5.002	27 Jul 2022 - 27 Jul 2022	CTOS	EMPLOYEES PROVIDENT FUND BOARD [SSH]	1,606	142,217	6.157
03 Aug 2022 - 03 Aug 2022 02 Aug 2022 - 02 Aug 2022	BAUTO	KUMPULAN WANG PERSARAAN (DIPERBADANKAN) [SSH] KUMPULAN WANG PERSARAAN (DIPERBADANKAN) [SSH]	-500 -500	62,468 62,968	5.375 5.418	01 Aug 2022 - 01 Aug 2022	DAYANG	URUSHARTA JAMAAH SDN. BHD. [SSH]	-2,723	88,495	7.64
02 Aug 2022 - 02 Aug 2022 01 Aug 2022 - 01 Aug 2022	BAUTO	KUMPULAN WANG PERSARAAN (DIPERBADANKAN) [SSH]	-300	63,468	5.461	01 Aug 2022 - 01 Aug 2022	DLADY	CITIGROUP NOMINEES (TEMPATAN) SDN BHD EMPLOYEES	-0.5	7,075	11.054
01 Aug 2022 - 02 Aug 2022	BESHOM	MADAM TAN KENG SONG [SSH]	73	79,405	26.46			PROVIDENT FUND BOARD [SSH]			
01 Aug 2022 - 02 Aug 2022	BESHOM	MR TAN KENG KANG [DIR/CEO]	73	78,922	26.298	03 Aug 2022 - 03 Aug 2022	DPHARMA	PERMODALAN NASIONAL BERHAD [SSH]	-200	409,893	43.045
01 Aug 2022 - 02 Aug 2022	BESHOM	MADAM PHAN VAN DENH [SSH]	73	78,922	26.299	03 Aug 2022 - 03 Aug 2022 29 Jul 2022 - 29 Jul 2022	DPHARMA DPHARMA	YAYASAN PELABURAN BUMIPUTRA [SSH] PERMODALAN NASIONAL BERHAD [SSH]	-200 2,359	409,893	43.045 43.066
01 Aug 2022 - 02 Aug 2022	BESHOM	MR TAN KENG KANG [SSH]	73	78,922	26.298	29 Jul 2022 - 29 Jul 2022	DPHARMA	YAYASAN PELABURAN BUMIPUTRA [SSH]	2,359	410,093	43.066
02 Aug 2022 - 02 Aug 2022	ВІМВ	EMPLOYEES PROVIDENT FUND BOARD [SSH]	296	296,486	13.756	03 Aug 2022 - 03 Aug 2022	DSONIC	DATUK HAJI ABU HANIFAH BIN NOORDIN [SSH]	1,626	201,637	7.04
01 Aug 2022 - 01 Aug 2022	вімв	EMPLOYEES PROVIDENT FUND BOARD [SSH]	99	296,190	13.743	29 Jul 2022 - 29 Jul 2022	DSONIC	URUSHARTA JAMAAH SDN. BHD. [SSH]	-60	264,496	9.234
28 Jul 2022 - 28 Jul 2022	BIMB	EMPLOYEES PROVIDENT FUND BOARD [SSH]	500	296,091	13.738	28 Jul 2022 - 28 Jul 2022	DSONIC	URUSHARTA JAMAAH SDN. BHD. [SSH]	-29	264,556	9.236
27 Jul 2022 - 27 Jul 2022	BIMB	EMPLOYEES PROVIDENT FUND BOARD [SSH]	450	295,591	13.715	01 Aug 2022 - 01 Aug 2022	DSONIC	DATUK HAJI ABU HANIFAH BIN NOORDIN [SSH]	3,945	200,012	6.983
01 Aug 2022 - 01 Aug 2022	BJFOOD	TAN SRI DATO' SERI VINCENT TAN CHEE YIOUN [SSH]	-2,000	196,285	55.358	28 Jul 2022 - 28 Jul 2022	DSONIC	MR CHEW BEN [SSH]	-6,000	247,304	8.634
28 Jul 2022 - 28 Jul 2022 01 Aug 2022 - 01 Aug 2022	BJFOOD BJLAND	TAN SRI DATO' SERI VINCENT TAN CHEE YIOUN [SSH] BERJAYA CORPORATION BERHAD [SSH]	100	198,285 3,739,722	76.003	27 Jul 2022 - 27 Jul 2022	DSONIC	URUSHARTA JAMAAH SDN. BHD. [SSH]	-100	264,585	9.237
01 Aug 2022 - 01 Aug 2022 01 Aug 2022 - 01 Aug 2022	BJLAND	BERJAYA GROUP BERHAD [SSH]	-32,800	3,321,662	67.506	02 Aug 2022 - 02 Aug 2022	ECOFIRS	MR TAN YOU TIONG [SSH]	-1,500	164,194	14.107
01 Aug 2022 - 01 Aug 2022	BJLAND	TERAS MEWAH SDN BHD [SSH]	-32,800	936,489	19.032	02 Aug 2022 - 02 Aug 2022	ECOFIRS	ASPIREWELL SDN BHD [SSH]	-1,500	84,500	7.26
01 Jul 2022 - 01 Aug 2022	BJLAND	TAN SRI DATO' SERI VINCENT TAN CHEE YIOUN [SSH]	10,800	4,081,463	82.948	03 Aug 2022 - 03 Aug 2022	EG EG	DATO' KANG PANG KIANG [SSH]	252 252	59,250 59,250	14.836
05 Aug 2022 - 05 Aug 2022	BORNOIL	AA DAMAI SENTRAL SDN BHD [SSH]	28,880	561,726	6.488	03 Aug 2022 - 03 Aug 2022 02 Aug 2022 - 02 Aug 2022	F&N	DATO' KANG PANG KIANG [SSH] EMPLOYEES PROVIDENT FUND BOARD [SSH]	252	48,082	13.109
05 Aug 2022 - 05 Aug 2022	BORNOIL	JANE BINTI RANJAH [SSH]	28,880	561,726	6.488					,,,,,	

Disclaimer: The Information in Insider Activity is extracted from www.shareinvestor.com/fundamental/insider_trades. The information on this page is provided as a service to readers. It does not constitute financial advice and/or any investment recommendations. We assume no liability for damages resulting from or arising out of the use of such information. Whilst every effort is made to ensure accuracy, the information presented is not the official record of shareholder filings. Readers are advised to read the original filings on the Bursa Malaysia website at www.bursamalaysia.com"







StromWatch Asia Tele:+65.9817.3378 Email:ll.stromasia@gmail.com <u>www.stromwatch.swiss</u>

Notice Period is 31 July 2	022 - 06 Aug	nist 2022			
		,,,,,,,,,,,,,,,,,,,,,,,,,,,,,,,,,,,,,,,	Bought / (Sold)	No. of Shares After Trade	
Effective Change Date	Stock Name	Buyer/ Seller Name [Classification]	['000]	['00	0]
			Total	Total	% Held
01 Aug 2022 - 01 Aug 2022 29 Jul 2022 - 29 Jul 2022	F&N F&N	EMPLOYEES PROVIDENT FUND BOARD [SSH] EMPLOYEES PROVIDENT FUND BOARD [SSH]	25 8	48,058 48,033	13.103 13.096
02 Aug 2022 - 02 Aug 2022	FFB	EMPLOYEES PROVIDENT FUND BOARD [SSH]	533	105,494	5.678
01 Aug 2022 - 01 Aug 2022 29 Jul 2022 - 29 Jul 2022	FFB FFB	EMPLOYEES PROVIDENT FUND BOARD [SSH] EMPLOYEES PROVIDENT FUND BOARD [SSH]	-140 -154	104,961 105,102	5.649 5.657
28 Jul 2022 - 28 Jul 2022	FFB	EMPLOYEES PROVIDENT FUND BOARD [SSH]	500	105,256	5.665
26 Jul 2022 - 28 Jul 2022 02 Aug 2022 - 02 Aug 2022	FGV GAMUDA	FEDERAL LAND DEVELOPMENT AUTHORITY (FELDA) [SSH] KUMPULAN WANG PERSARAAN (DIPERBADANKAN) [KWAP]	3,220 -630	2,956,243 202,594	81.034 7.93
29 Jul 2022 - 29 Jul 2022	GAMUDA	[SSH] EMPLOYEES PROVIDENT FUND BOARD (EPF BOARD) [SSH]	-114	377,244	14.77
01 Aug 2022 - 01 Aug 2022	GAMUDA	KUMPULAN WANG PERSARAAN (DIPERBADANKAN) [KWAP]	-599	203,225	7.96
02 Aug 2022 - 02 Aug 2022	GASMSIA	[SSH] EMPLOYEES PROVIDENT FUND BOARD [SSH]	490	65,680	5.115
29 Jul 2022 - 29 Jul 2022	GASMSIA	EMPLOYEES PROVIDENT FUND BOARD [SSH]	183	65,190	5.077
29 Jul 2022 - 29 Jul 2022 29 Jul 2022 - 29 Jul 2022	GCAP	MR LEE POH HIN [SSH] MR LEE YEE LONG [SSH]	127 127	32,049 30,581	9.993 9.535
02 Aug 2022 - 02 Aug 2022 01 Aug 2022 - 01 Aug 2022	GENP GENP	EMPLOYEES PROVIDENT FUND BOARD [SSH] EMPLOYEES PROVIDENT FUND BOARD [SSH]	50 29	112,083 112,033	12.493 12.487
29 Jul 2022 - 29 Jul 2022	GENP	EMPLOYEES PROVIDENT FUND BOARD [SSH]	26	112,004	12.484
28 Jul 2022 - 28 Jul 2022	GENP GTRONIC	EMPLOYEES PROVIDENT FUND BOARD [SSH]	29	111,978	12.481
03 Aug 2022 - 05 Aug 2022 02 Aug 2022 - 02 Aug 2022	HARTA	MR NG KWENG CHONG [DIR/CEO] EMPLOYEES PROVIDENT FUND BOARD [SSH]	-418	39,542 247,480	5.9 7.22
01 Aug 2022 - 01 Aug 2022	HARTA	EMPLOYEES PROVIDENT FUND BOARD [SSH]	-1,131	247,898	7.232
29 Jul 2022 - 29 Jul 2022 28 Jul 2022 - 28 Jul 2022	HARTA	EMPLOYEES PROVIDENT FUND BOARD [SSH] EMPLOYEES PROVIDENT FUND BOARD [SSH]	-1,000 -175	249,029 250,029	7.265 7.295
27 Jul 2022 - 27 Jul 2022	HARTA	EMPLOYEES PROVIDENT FUND BOARD [SSH]	-271	250,205	7.3
02 Aug 2022 - 02 Aug 2022 01 Aug 2022 - 01 Aug 2022	HLBANK HLBANK	EMPLOYEES PROVIDENT FUND BOARD [SSH] EMPLOYEES PROVIDENT FUND BOARD [SSH]	932 341	214,156 213,224	10.263 10.219
01 Aug 2022 - 01 Aug 2022 29 Jul 2022 - 29 Jul 2022	HLBANK	EMPLOYEES PROVIDENT FUND BOARD [SSH] EMPLOYEES PROVIDENT FUND BOARD [SSH]	433	213,224	10.219
28 Jul 2022 - 28 Jul 2022	HLBANK	EMPLOYEES PROVIDENT FUND BOARD [SSH]	380	212,450	10.182
27 Jul 2022 - 27 Jul 2022 01 Aug 2022 - 01 Aug 2022	HLBANK	EMPLOYEES PROVIDENT FUND BOARD [SSH] DATO RICHARD WEE LIANG HUAT @ RICHARD WEE LIANG	-16,900	212,070 1,044,273	10.163 24.343
01 Aug 2022 - 01 Aug 2022	HUBLINE	CHIAT [SSH] DATO RICHARD WEE LIANG HUAT @ RICHARD WEE LIANG	-16,900	1,044,273	24.343
		CHIAT [DIR/CEO]			
01 Aug 2022 - 01 Aug 2022 28 Jul 2022 - 28 Jul 2022	IGBCR	BNDM INCORPORATED HOLDINGS SDN. BHD. [SSH] TAN CHIN NAM SDN BHD ("TCNSB") [SSH]	-16,900 6,924	1,044,201 1,639,523	70.424
28 Jul 2022 - 28 Jul 2022	IGBCR	DATO SERI ROBERT TAN CHUNG MENG [DIR/CEO]	6,924	1,495,820	64.251
28 Jul 2022 - 28 Jul 2022 28 Jul 2022 - 28 Jul 2022	IGBCR IGBCR	DATO' SERI ROBERT TAN CHUNG MENG [SSH] MISS PAULINE TAN SUAT MING [SSH]	6,924	1,495,820 1,494,717	64.251 64.204
28 Jul 2022 - 28 Jul 2022	IGBCR	TAN KIM YEOW SDN BHD [SSH]	6,924	1,490,490	64.022
28 Jul 2022 - 28 Jul 2022	IGBCR	WAH SEONG (MALAYA) TRADING CO. SDN BHD [SSH]	6,924	1,422,754	61.112
28 Jul 2022 - 28 Jul 2022 04 Aug 2022 - 04 Aug 2022	IGBCR IGBREIT	IGB BERHAD [SSH] KUMPULAN WANG PERSARAAN (DIPERBADANKAN) [SSH]	6,924	1,220,675 263,626	52.433 7.357
03 Aug 2022 - 03 Aug 2022	IGBREIT	KUMPULAN WANG PERSARAAN (DIPERBADANKAN) [SSH]	45	263,602	7.356
29 Jul 2022 - 29 Jul 2022 29 Jul 2022 - 29 Jul 2022	IGBREIT	DATO SERI ROBERT TAN CHUNG MENG [DIR/CEO] DATO SERI ROBERT TAN CHUNG MENG [SSH]	3,756 3,756	1,948,710 1,948,710	54.385 54.385
29 Jul 2022 - 29 Jul 2022	IGBREIT	MR TONY TAN CHOON KEAT [SSH]	3,756	1,933,437	53.959
29 Jul 2022 - 29 Jul 2022 29 Jul 2022 - 29 Jul 2022	IGBREIT	TAN KIM YEOW SENDIRIAN BERHAD [SSH] IGB BERHAD [SSH]	3,756 3,756	1,932,437 1,917,347	53.931 53.51
02 Aug 2022 - 02 Aug 2022	IHH	EMPLOYEES PROVIDENT FUND BOARD [SSH]	-1,075	845,678	9.603
01 Aug 2022 - 01 Aug 2022	IHH	EMPLOYEES PROVIDENT FUND BOARD [SSH]	-574	846,754	9.616
29 Jul 2022 - 29 Jul 2022 28 Jul 2022 - 28 Jul 2022	IHH	EMPLOYEES PROVIDENT FUND BOARD [SSH] EMPLOYEES PROVIDENT FUND BOARD [SSH]	-2,016 -1,714	847,328 849,344	9.622 9.645
27 Jul 2022 - 27 Jul 2022	IHH	EMPLOYEES PROVIDENT FUND BOARD [SSH]	-460	851,058	9.664
01 Aug 2022 - 01 Aug 2022 29 Jul 2022 - 29 Jul 2022	IJM	URUSHARTA JAMAAH SDN BHD [SSH] URUSHARTA JAMAAH SDN BHD [SSH]	268 480	216,124 215,856	6.131
28 Jul 2022 - 28 Jul 2022	IJM	URUSHARTA JAMAAH SDN BHD [SSH]	1,188	215,376	6.11
02 Aug 2022 - 02 Aug 2022 01 Aug 2022 - 01 Aug 2022	INARI	EMPLOYEES PROVIDENT FUND BOARD [SSH] EMPLOYEES PROVIDENT FUND BOARD [SSH]	736 -334	328,287 327,551	8.853 8.833
29 Jul 2022 - 29 Jul 2022	INARI	EMPLOYEES PROVIDENT FUND BOARD [SSH]	-1,024	327,885	8.842
01 Aug 2022 - 01 Aug 2022	INARI	KUMPULAN WANG PERSARAAN (DIPERBADANKAN) [SSH]	2,191	352,957	9.518
28 Jul 2022 - 28 Jul 2022 27 Jul 2022 - 27 Jul 2022	INARI	EMPLOYEES PROVIDENT FUND BOARD [SSH] EMPLOYEES PROVIDENT FUND BOARD [SSH]	2,388	328,909 326,522	8.869 8.805
02 Aug 2022 - 02 Aug 2022	IOICORP	EMPLOYEES PROVIDENT FUND BOARD [SSH]	-968	667,566	10.746
01 Aug 2022 - 01 Aug 2022 29 Jul 2022 - 29 Jul 2022	IOICORP	EMPLOYEES PROVIDENT FUND BOARD [SSH] EMPLOYEES PROVIDENT FUND BOARD [SSH]	-3,000 -280	668,534 671,534	10.761
28 Jul 2022 - 28 Jul 2022	IOICORP	EMPLOYEES PROVIDENT FUND BOARD [SSH]	-36	671,814	10.814
02 Aug 2022 - 02 Aug 2022 02 Aug 2022 - 02 Aug 2022	IVORY	DATO' LOW ENG HOCK [DIR/CEO] DATO' LOW ENG HOCK [SSH]	-3,031 -3,031	235,101 235,101	47.972 47.972
02 Aug 2022 - 02 Aug 2022 02 Aug 2022 - 02 Aug 2022	IVORY	MR OOI CHOI KIAT [SSH]	2,000	30,149	6.152
03 Aug 2022 - 03 Aug 2022	JADEM	DATO SRI CHONG WEI CHUAN [SSH]	800	26,327	8.026
03 Aug 2022 - 03 Aug 2022 03 Aug 2022 - 03 Aug 2022	JADEM JADEM	X INFINITY HOLDING SDN BHD [SSH] X INFINITY GROUP BERHAD [SSH]	800	22,935 22,935	6.992 6.992
03 Aug 2022 - 03 Aug 2022	JADEM	DATO: KHOO YIK CHOU [DIR/CEO]	900	16,338	4.981
02 Aug 2022 - 02 Aug 2022 02 Aug 2022 - 02 Aug 2022	JADEM JADEM	DATO SRI CHONG WEI CHUAN [SSH] X INFINITY HOLDING SDN BHD [SSH]	-100 -100	25,527 22,135	7.782 6.748
02 Aug 2022 - 02 Aug 2022	JADEM	X INFINITY GROUP BERHAD [SSH]	-100	22,135	6.748
01 Aug 2022 - 01 Aug 2022 01 Aug 2022 - 01 Aug 2022	JADEM JADEM	DATO SRI CHONG WEI CHUAN [SSH] X INFINITY GROUP BERHAD [SSH]	-1,750 -1,750	25,627 22,235	7.812 6.778
01 Aug 2022 - 01 Aug 2022	JADEM	X INFINITY HOLDING SDN BHD [SSH]	-1,750	22,235	6.778
01 Aug 2022 - 01 Aug 2022 02 Aug 2022 - 02 Aug 2022	JIANKUN KAB	DATO' SAIFUL NIZAM BIN MOHD YUSOFF D.I.M.P [DIR/CEO] GAT SUCCESS (M) SDN. BHD. [SSH]	-1,940 -10,000	12,000 101,540	4.9 5.616
02 Aug 2022 - 02 Aug 2022 02 Aug 2022 - 02 Aug 2022	KAB	CHERRY ANNE TONG CHUN LING [SSH]	-10,000	101,540	5.616
02 Aug 2022 - 02 Aug 2022	KAB	EVEREST PAVILION SDN. BHD. [SSH]	-10,000	101,540	5.616
02 Aug 2022 - 02 Aug 2022 02 Aug 2022 - 02 Aug 2022	KLCC	EMPLOYEES PROVIDENT FUND BOARD [SSH] EMPLOYEES PROVIDENT FUND BOARD [SSH]	175 175	181,279 181,279	10.041
02 Aug 2022 - 02 Aug 2022	KLK	EMPLOYEES PROVIDENT FUND BOARD [SSH]	-68	117,571	10.905
01 Aug 2022 - 01 Aug 2022 29 Jul 2022 - 29 Jul 2022	KLK	EMPLOYEES PROVIDENT FUND BOARD [SSH] EMPLOYEES PROVIDENT FUND BOARD [SSH]	37 -74	117,639 117,602	10.911
28 Jul 2022 - 28 Jul 2022	KLK	EMPLOYEES PROVIDENT FUND BOARD [SSH] EMPLOYEES PROVIDENT FUND BOARD [SSH]	82	117,602	10.908
27 Jul 2022 - 27 Jul 2022	KLK	EMPLOYEES PROVIDENT FUND BOARD [SSH]	94	117,594	10.907
02 Aug 2022 - 02 Aug 2022 01 Aug 2022 - 01 Aug 2022	KOSSAN	EMPLOYEES PROVIDENT FUND BOARD [SSH] EMPLOYEES PROVIDENT FUND BOARD [SSH]	-1,103 1,396	148,320 149,423	5.813 5.856
29 Jul 2022 - 29 Jul 2022	KOSSAN	EMPLOYEES PROVIDENT FUND BOARD [SSH]	172	148,027	5.801
28 Jul 2022 - 28 Jul 2022 27 Jul 2022 - 27 Jul 2022	KOSSAN	EMPLOYEES PROVIDENT FUND BOARD [SSH] EMPLOYEES PROVIDENT FUND BOARD [SSH]	-1,311	147,855 147,797	5.795 5.792

Colora (Colorado Colorado)MARCHAN (Colorado Colorado Colorado)ACT (Colorado Colorado)ACT (Colorado)ACT (Notice Period is 31 July 20	022 – 06 Aug	gust 2022			
ProbabilityProbabilityApper Selement (Selement Case)probabilityprobabilityprobability□ Para Darrich RoginalNameAmerican Selement (Selement Case)20123.00020122012□ Para Darrich RoginalAmerican Selement (Selement Case)20123.00020122012□ Para Darrich RoginalAmerican Selement (Selement Case)20123.00020122012□ Para Darrich Roginal4012American Selement (Selement Case)3.00020122012□ Para Darrich Roginal4012American Selement (Selement Case)3.0002012 <td< th=""><th></th><th></th><th></th><th></th><th></th><th></th></td<>						
ChartMarchMarchMarchMarchMarchMarchMarchMarchMarchMarchMarchMarchMarchMarchMarchMarchMarchMarchMarchMarchMarchMarchMarchMarchMarchMarchMarchMarchMarchMarchMarchMarchMarchMarchMarchMarchMarchMarchMarchMarchMarchMarchMarchMarchMarchMarchMarchMarchMarchMarchMarchMarchMarchMarchMarchMarchMarchMarchMarchMarchMarchMarchMarchMarchMarchMarchMarchMarchMarchMarchMarchMarchMarchMarchMarchMarchMarchMarchMarchMarchMarchMarchMarchMarchMarchMarchMarchMarchMarchMarchMarchMarchMarchMarchMarchMarchMarchMarchMarchMarchMarchMarchMarchMarchMarchMarchMarchMarchMarchMarchMarchMarchMarchMarchMarchMarchMarchMarchMarchMarchMarchMarchMarchMarchMarchMarchMarchMarchMarchMarchMarchMarchMarchMarchMarchMarchMarchMarchMarchMarchMarchMarchMarchMarch	Effective Change Date		Buyer/ Seller Name [Classification]			
DescriptionModernment interestable process of the programment of the process of the pr		Name		Total	Total	
CompanyCompanyCompanyCompanyCompanyCompanyCompanyCompanyCompanyCompanyCompanyCompanyCompanyCompanyCompanyCompanyCompanyCompanyCompanyCompanyCompanyCompanyCompanyCompanyCompanyCompanyCompanyCompanyCompanyCompanyCompanyCompanyCompanyCompanyCompanyCompanyCompanyCompanyCompanyCompanyCompanyCompanyCompanyCompanyCompanyCompanyCompanyCompanyCompanyCompanyCompanyCompanyCompanyCompanyCompanyCompanyCompanyCompanyCompanyCompanyCompanyCompanyCompanyCompanyCompanyCompanyCompanyCompanyCompanyCompanyCompanyCompanyCompanyCompanyCompanyCompanyCompanyCompanyCompanyCompanyCompanyCompanyCompanyCompanyCompanyCompanyCompanyCompanyCompanyCompanyCompanyCompanyCompanyCompanyCompanyCompanyCompanyCompanyCompanyCompanyCompanyCompanyCompanyCompanyCompanyCompanyCompanyCompanyCompanyCompanyCompanyCompanyCompanyCompanyCompanyCompanyCompanyCompanyCompanyCompanyCompanyCompanyCompanyCompanyCompanyCompanyCompany <t< td=""><td>03 Aug 2022 - 03 Aug 2022</td><td>MAVRANK</td><td>AMANAHRAYA TRIISTEES RERHAD - AMANAH SAHAM</td><td>1.836</td><td>4 004 132</td><td></td></t<>	03 Aug 2022 - 03 Aug 2022	MAVRANK	AMANAHRAYA TRIISTEES RERHAD - AMANAH SAHAM	1.836	4 004 132	
CHAPTION NOTICES BERNOLDS PROPER DEPO DEPO DE PORT D	03 Aug 2022 - 03 Aug 2022	WATBANK		1,030	4,004,132	33.431
MAYMATHER MERCENTER FROM DEAD REGIONCRITCAL STATESCRITCAL STATES <t< td=""><td>02 Aug 2022 - 02 Aug 2022</td><td>MAYBANK</td><td></td><td>2,264</td><td>4,002,296</td><td>33.436</td></t<>	02 Aug 2022 - 02 Aug 2022	MAYBANK		2,264	4,002,296	33.436
1.0.IMMORITIAN DISTRICTURE PROPRIES PROCESSED (1972)1.0.1.1.1.1.1.1.1.1.1.1.1.1.1.1.1.1.1.1	01 Aug 2022 - 01 Aug 2022	MAYBANK		-3,000	1,611,162	13.46
ADAIDEDY-ADDRESSMARCHES PROMERT FOR SORDERSADDRESSADDRESSADDRESSADDRESSADDRESSADDRESSADDRESSADDRESSADDRESSADDRESSADDRESSADDRESSADDRESSADDRESSADDRESSADDRESSADDRESSADDRESSADDRESSADDRESSADDRESSADDRESSADDRESSADDRESSADDRESSADDRESSADDRESSADDRESSADDRESSADDRESSADDRESSADDRESSADDRESSADDRESSADDRESSADDRESSADDRESSADDRESSADDRESSADDRESSADDRESSADDRESSADDRESSADDRESSADDRESSADDRESSADDRESSADDRESSADDRESSADDRESSADDRESSADDRESSADDRESSADDRESSADDRESSADDRESSADDRESSADDRESSADDRESSADDRESSADDRESSADDRESSADDRESSADDRESSADDRESSADDRESSADDRESSADDRESSADDRESSADDRESSADDRESSADDRESSADDRESSADDRESSADDRESSADDRESSADDRESSADDRESSADDRESSADDRESSADDRESSADDRESSADDRESSADDRESSADDRESSADDRESSADDRESSADDRESSADDRESSADDRESSADDRESSADDRESSADDRESSADDRESSADDRESSADDRESSADDRESSADDRESSADDRESSADDRESSADDRESSADDRESSADDRESSADDRESSADDRESSADDRESSADDRESSADDRESSADDRESSADDRESSADDRESSADDRESSADDRESSADDRESSADDRESSADDRESSADDRESSADDRESSADDRESSADDRESSADDRESSADDRESSADDRESSA		MAYBANK		1,525	4,000,032	33.417
MATTER PROPERTY OF THE PROPERT	00 1 10000 00 1 10000	MANUSANII		1.004	1 (14160	10.405
SAME TOWER TOWER STATES STATES AND TOWER				-		
ΣΕΙΑΝΙΚΕΙΑΝΟΝΕΙΑΝΟΝΕΙΑΝΟΝΕΙΑΝΟΝΕΙΑΝΟΝΕΙΑΝΟΝΕΙΑΝΟΝΕΙΑΝΟΝΕΙΑΝΟΝΕΙΑΝΟΝΕΙΑΝΟΝΕΙΑΝΟΝΕΙΑΝΟΝΕΙΑΝΟΝΕΙΑΝΟΝΕΙΑΝΟΝΕΙΑΝΟΝΕΙΑΝΟΝΕΙΑΝΟΝΕΙΑΝΟΝΕΙΑΝΟΝΕΙΑΝΟΝΕΙΑΝΟΝΕΙΑΝΟΝΕΙΑΝΟΝΕΙΑΝΟΝΕΙΑΝΟΝΕΙΑΝΟΝΕΙΑΝΟΝΕΙΑΝΟΝΕΙΑΝΟΝΕΙΑΝΟΝΕΙΑΝΟΝΕΙΑΝΟΝΕΙΑΝΟΝΕΙΑΝΟΝΕΙΑΝΟΝΕΙΑΝΟΝΕΙΑΝΟΝΕΙΑΝΟΝΕΙΑΝΟΝΕΙΑΝΟΝΕΙΑΝΟΝΕΙΑΝΟΝΕΙΑΝΟΝΕΙΑΝΟΝΕΙΑΝΟΝΕΙΑΝΟΝΕΙΑΝΟΝΕΙΑΝΟΝΕΙΑΝΟΝΕΙΑΝΟΝΕΙΑΝΟΝΕΙΑΝΟΝΕΙΑΝΟΝΕΙΑΝΟΝΕΙΑΝΟΝΕΙΑΝΟΝΕΙΑΝΟΝΕΙΑΝΟΝΕΙΑΝΟΝΕΙΑΝΟΝΕΙΑΝΟΝΕΙΑΝΟΝΕΙΑΝΟΝΕΙΑΝΟΝΕΙΑΝΟΝΕΙΑΝΟΝΕΙΑΝΟΝΕΙΑΝΟΝΕΙΑΝΟΝΕΙΑΝΟΝΕΙΑΝΟΝΕΙΑΝΟΝΕΙΑΝΟΝΕΙΑΝΟΝΕΙΑΝΟΝΕΙΑΝΟΝΕΙΑΝΟΝΕΙΑΝΟΝΕΙΑΝΟΝΕΙΑΝΟΝΕΙΑΝΟΝΕΙΑΝΟΝΕΙΑΝΟΝΕΙΑΝΟΝΕΙΑΝΟΝΕΙΑΝΟΝΕΙΑΝΟΝΕΙΑΝΟΝΕΙΑΝΟΝΕΙΑΝΟΝΕΙΑΝΟΝΕΙΑΝΟΝΕΙΑΝΟΝΕΙΑΝΟΝΕΙΑΝΟΝΕΙΑΝΟΝΕΙΑΝΟΝΕΙΑΝΟΝΕΙΑΝΟΝΕΙΑΝΟΝΕΙΑΝΟΝΕΙΑΝΟΝΕΙΑΝΟΝΕΙΑΝΟΝΕΙΑΝΟΝΕΙΑΝΟΝΕΙΑΝΟΝΕΙΑΝΟΝΕΙΑΝΟΝΕΙΑΝΟΝΕΙΑΝΟΝΕΙΑΝΟΝΕΙΑΝΟΝΕΙΑΝΟΝΕΙΑΝΟΝΕΙΑΝΟΝΕΙΑΝΟΝΕΙΑΝΟΝΕΙΑΝΟΝΕΙΑΝΟΝΕΙΑΝΟΝΕΙΑΝΟΝΕΙΑΝΟΝΕΙΑΝΟΝΕΙΑΝΟΝΕΙΑΝΟΝΕΙΑΝΟΝΕΙΑΝΟΝΕΙΑΝΟΝΕΙΑΝΟΝΕΙΑΝΟΝΕΙΑΝΟΝΕΙΑΝΟΝΕΙΑΝΟΝΕΙΑΝΟΝΕΙΑΝΟΝΕΙΑΝΟΝΕΙΑΝΟΝΕΙΑΝΟΝΕΙΑΝΟΝΕΙΑΝΟΝΕΙΑΝΟΝΕΙΑΝΟΝΕΙΑΝΟΝΕΙΑΝΟΝΕΙΑΝΟΝΕΙΑΝΟΝΕΙΑΝΟΝΕΙΑΝΟΝΕΙΑΝΟΝΕΙΑΝΟΝΕΙΑΝΟΝΕΙΑΝΟΝΕΙΑΝΟΝΕΙΑΝΟΝΕΙΑΝΟΝΕΙΑΝΟΝΕΙΑΝΟΝΕΙΑΝΟΝΕΙΑΝΟΝΕΙΑΝΟΝΕΙΑΝΟΝΕΙΑΝΟΝΕΙΑΝΟΝΕΙΑΝΟΝΕΙΑΝΟΝΕΙΑΝΟΝΕΙΑΝΟΝΕΙΑΝΟΝΕΙΑΝΟΝΕΙΑΝΟΝΕΙΑΝΟΝΕΙΑΝΟΝΕΙΑΝΟΝΕΙΑΝΟΝΕΙΑΝΟΝΕΙΑΝΟΝΕΙΑΝΟΝΕΙΑΝΟΝΕΙΑΝΟΝΕΙΑΝΟΝΕΙΑΝΟΝΕΙΑΝΟΝΕΙΑΝΟΝΕΙΑΝΟΝΕΙΑΝΟΝΕΙΑΝΟΝΕΙΑΝΟΝΕΙΑΝΟΝΕΙΑΝΟΝΕΙΑΝΟΝΕΙΑΝΟΝΕΙΑΝΟΝΕΙΑΝΟΝΕΙΑΝΟΝΕΙΑΝΟΝΕΙΑΝΟΝΕΙΑΝΟΝΕΙΑΝΟΝΕΙΑΝΟΝΕΙΑΝΟΝΕΙΑΝΟΝΕΙΑΝΟΝΕΙΑΝΟΝΕΙΑΝΟΝΕΙΑΝΟΝΕΙΑΝΟΝΕΙΑΝΟΝΕΙΑΝΟΝΕΙΑΝΟΝΕΙΑΝΟΝΕΙΑΝΟΝΕΙΑΝΟΝΕΙΑΝΟΝΕΙΑΝΟΝΕΙΑΝΟΝΕΙΑΝΟΝΕΙΑΝΟΝΕΙΑΝΟΝΕΙΑΝΟΝΕΙΑΝΟΝΕΙΑΝΟΝΕΙΑΝΟΝΕΙΑΝΟΝΕΙΑΝΟΝΕΙΑΝΟΝΕΙΑΝΟΝΕΙΑΝΟΝΕΙΑΝΟΝΕΙΑΝΟΝΕΙΑΝΟΝΕΙΑΝΟΝΕΙΑΝΟΝΕΙΑΝΟΝΕΙΑΝΟΝΕΙΑΝΟΝΕΙΑΝΟΝΕΙΑΝΟΝΕΙΑΝΟΝΕΙΑΝΟΝΕΙΑΝΟΝΕΙΑΝΟΝΕΙΑΝΟΝΕΙΑΝΟΝΕΙΑΝΟΝΕΙΑΝΟΝΕΙΑΝΟΝΕΙΑΝΟΝΕΙΑΝΟΝΕΙΑΝΟΝΕΙΑΝΟΝΕΙΑΝΟΝΕΙΑΝΟΝΕΙΑΝΟΝΕΙΑΝΟΝΕΙΑΝΟΝΕΙΑΝΟΝΕΙΑΝΟΝΕΙΑΝΟΝΕΙΑΝΟΝΕΙΑΝΟΝΕΙΑΝΟΝΕΙΑΝΟΝΕΙΑΝΟΝΕΙΑΝΟΝΕΙΑΝΟΝΕΙΑΝΟΝΕΙΑΝΟΝΕΙΑΝΟΝΕΙΑΝΟΝΕΙΑΝΟΝΕΙΑΝΟΝΕΙΑΝΟΝΕΙΑΝΟΝΕΙΑΝΟΝΕΙΑΝΟΝΕΙΑΝΟΝΕΙΑΝΟΝΕΙΑΝΟΝΕΙΑΝΟΝΕΙΑΝΟΝΕΙΑΝΟΝΕΙΑΝΟΝΕΙΑΝΟΝΕΙΑΝΟΝΕΙΑΝΟΝΕΙΑΝΟΝΕΙΑΝΟΝΕΙΑΝΟΝΕΙΑΝΟΝΕΙΑΝΟΝΕΙΑΝΟΝΕΙΑΝΟΝΕΙΑΝΟΝΕΙΑΝΟΝΕΙΑΝΟΝΕΙΑΝΟΝΕΙΑΝΟΝΕΙΑΝΟΝΕΙΑΝΟΝΕΙΑΝΟΝΕΙΑΝΟΝΕΙΑΝΟΝΕΙΑΝΟΝΕΙΑΝΟΝΕΙΑΝΟΝΕΙΑΝΟΝΕΙΑΝΟΝΕΙΑΝΟΝΕΙΑΝΟΝΕΙΑΝΟΝΕΙΑΝΟΝΕΙΑΝΟΝΕΙΑΝΟΝΕΙΑΝΟΝΕΙΑΝΟΝΕΙΑΝΟΝΕΙΑΝΟΝΕΙΑΝΟΝΕΙΑΝΟΝΕΙΑΝΟΝΕΙΑΝΟΝΕΙΑΝΟΝΕΙΑΝΟΝΕΙΑΝΟΝΕΙΑΝΟΝΕΙΑΝΟΝΕΙΑΝΟΝΕΙΑΝΟΝΕΙΑΝΟΝΕΙΑΝΟΝΕΙΑΝΟΝΕΙΑΝΟΝΕΙΑΝ						
MAYADEZION AND ARTES MATERIA MERCENERA (SERVICE) CERTIS MERCENERA (SERVICE) CERT	200012022 200012022	WAT DANK			0,530,007	00.404
ADMITTADMITTADMITTADMITTADMITTADMITTADMITTADMITTADMITTADMITTADMITTADMITTADMITTADMITTADMITTADMITTADMITTADMITTADMITTADMITTADMITTADMITTADMITTADMITTADMITTADMITTADMITTADMITTADMITTADMITTADMITTADMITTADMITTADMITTADMITTADMITTADMITTADMITTADMITTADMITTADMITTADMITTADMITTADMITTADMITTADMITTADMITTADMITTADMITTADMITTADMITTADMITTADMITTADMITTADMITTADMITTADMITTADMITTADMITTADMITTADMITTADMITTADMITTADMITTADMITTADMITTADMITTADMITTADMITTADMITTADMITTADMITTADMITTADMITTADMITTADMITTADMITTADMITTADMITTADMITTADMITTADMITTADMITTADMITTADMITTADMITTADMITTADMITTADMITTADMITTADMITTADMITTADMITTADMITTADMITTADMITTADMITTADMITTADMITTADMITTADMITTADMITTADMITTADMITTADMITTADMITTADMITTADMITTADMITTADMITTADMITTADMITTADMITTADMITTADMITTADMITTADMITTADMITTADMITTADMITTADMITTADMITTADMITTADMITTADMITTADMITTADMITTADMITTADMITTADMITTADMITTADMITTADMITTADMITTADMITTADMIT	27 Jul 2022 - 27 Jul 2022	MAYBANK	EMPLOYEES PROVIDENT FUND BOARD [SSH]	-2,051	1,619,928	13.533
CAMP 2002 FLAM PAGE 2017 REM. MICHAEL MINNESSMER MEDICATION (1970) 61,000 (1970) 61,000 (1970) 61,000 (1970) 61,000 (1970) 61,000 (1970) 61,000 (1970) 61,000 (1970) 70,000 (1970) 70,000 (1970) 70,000 (1970) 70,000 (1970) 70,000 (1970) 70,000 (1970) 70,000 (1970) 70,000 (1970) 70,000 (1970) 70,000 (1970) 70,000 (1970) 70,000 (1970) 70,000 (1970) 70,000 (1970) 70,000 (1970) 70,000 (1970) 70,000 (1970) 70,000 (1970) 70,000 (1970) 70,000 (1970) 70,000 (1970) 70,000 (1970) 70,000 (1970) 70,000 (1970) 70,000 (1970) 70,000 (1970) 70,000 (1970) 70,000 (1970) 70,000 (1970) 70,000 (1970) 70,000 (1970) 70,000 (1970) 70,000 (1970) 70,000 (1970) 70,000 (1970) 70,000 (1970) 70,000 (1970) 70,000 (1970) 70,000 (1970) 70,000 (1970) 70,000 (1970) 70,000 (1970) 70,000 (1970) 70,000 (1970) 70,000 (1970) 70,000 (1970) 70,000 (1970) 70,000 (1970) 70,000 (1970) 70,000 (1970) 70,000 (1970) 70,000 (1970) 70,000 (1970) 70,000 (1970) 70,000 (1970)						
MAYANGERONAMER AND MERCHANDER PRINCED (1) 100.000 45,000 50.000 Mayangeron Angerona 48.000 Marchan Anthon Merchander 10.000 45,000 30.000 Mayangeron Angerona 48.000 Marchan Anthon Merchander 10.000 40.000 30.000 Mayangeron Angerona 48.000 Marchander Anthon Merchander 10.000 30.000 30.000 Mayangeron Angerona 48.000 Marchander Anthon Merchander 10.000 30.000 30.000 20.40 Jazzer Allangero 48.000 Marchander Anthon Marchander 20.000 30.000 30.000 20.40 Jazzer Allangero 48.000 LEMANGA TARKAN HARLISHI 20.000 30.000 30.000 30.000 30.000 30.000 30.000 30.000 30.000 30.000 30.000 30.000 30.000 30.000 30.000 30.000 30.000 30.000 30.000 30.000 30.000 30.000 30.000 30.000 30.000 30.000 30.000 30.000 30.000 30.000 30.000 30.000 30.000						
AMM CONTRICT MAY STOCK STATE ST						
American						
IMAY MACHINA MARSIND SIRPH (100.00) 50.000 50.000 50.000 50.000 50.000 50.000 50.000 50.000 50.000 50.000 50.000 50.000 50.000 50.000 50.000 50.000 50.000 50.000 50.000 50.000 50.000 50.000 50.000 50.000 50.000 50.000 50.000 50.000 50.000 50.000 50.000 50.000 50.000 50.000 50.000 50.000 50.000 50.000 50.000 50.000 50.000 50.000 50.000 50.000 50.000 50.000 50.000 50.000 50.000 50.000 50.000 50.000 50.000 50.000 50.000 50.000 50.000 50.000 50.000 50.000 50.000 50.000 50.000 50.000 50.000 50.000 50.000 50.000 50.000 50.000 50.000 50.000 50.000 50.000 50.000 50.000 50.000 50.000 50.000 50.000 50.000						
MAY MAY						
CAM DECIDATED AD JOSTED SPECIMENT FUND DURCH SPECIMENT SPECIMEN	04 Aug 2022 - 04 Aug 2022	MBL	MR CHUA KANG SING [DIR/CEO]	100	84,003	36.92
Both Discription of December (17 May 2022) Masket (27 May 2022)	04 Aug 2022 - 04 Aug 2022	MBL	MBL REALTY SDN BHD [SSH]	100	84,003	36.92
20. Jul 2022 10 Aug 2022 MoRNA LEBRICA TABRION LA ISSIPIJ 4.90 19.50 1.90 20. Jul 2022 10 Jul 2022 MISSIMA LIMICAT TABRIO MALE ISSIPIJ 1.00 3.04 3.04 20. Jul 2022 10 Jul 2022 MISSIMA MERITATE MAR DOOK KOON IDRICECTI 1.00 3.04 3.01 21. Jul 2022 21 Jul 2022 MISSIMA REMITORES PROVIDENT FAND BOARD (SSR) 4.00 4.50 5.11 22. Jul 2022 22 JUL 2022 MISSIMA SEMANDIL DEPTITAL SON BIRD (SSR) 1.70 3.00 2.24 23. Jul 2022 22 JUL 2022 MISSIMA SIMPADIL DEPTITAL SON BIRD (SSR) 1.70 2.00 2.21 23. Jul 2022 22 JUL 2022 MISSIMA SIMPADIL DEPTITAL SON BIRD (SSR) 1.70 2.70 2.71 3.02 24. Jul 2022 22 JUL 2022 MISSIMA MISSIMA DEPTITAL SON BIRD (SSR) 2.70 7.77 3.12 25. Jul 2022 22 JUL 2022 MISSIMA MISSIMA DEPTITAL SON BIRD (SSR) 2.70 7.77 3.12 26. Jul 2022 22 JUL 2022 22 JUL 2022 MISSIMA MISSIMA DEPTITAL SON BIRD (SSR) 3.70 7.70 3.12	02 Aug 2022 - 02 Aug 2022	MBMR	EMPLOYEES PROVIDENT FUND BOARD [SSH]	200	39,034	9.986
201 AUGUSZZZ 10 JURI 2022 MEMILY MELATERAN FOLKING SIRPHAN (1994) 40.00 40.00 40.00 40.00 40.00 40.00 40.00 40.00 40.00 40.00 40.00 40.00 40.00 40.00 40.00 40.00 40.00 40.00 40.00 40.00 40.00 40.00 40.00 40.00 40.00 40.00 40.00 40.00 40.00 40.00 40.00 40.00 40.00 40.00 40.00 40.00 40.00 40.00 40.00 40.00 40.00 40.00 40.00 40.00 40.00 40.00 40.00 40.00 40.00 40.00 40.00 40.00 40.00 40.00 40.00 40.00 40.00 40.00 40.00 40.00 40.00 40.00 40.00 40.00 40.00 40.00 40.00 40.00 40.00 40.00 40.00 40.00 40.00 40.00 40.00 40.00 40.00 40.00 40.00 40.00 40.00 40.00 40.00 40.00 40.00 <td>29 Jul 2022 - 29 Jul 2022</td> <td>MBMR</td> <td>EMPLOYEES PROVIDENT FUND BOARD [SSH]</td> <td>-33</td> <td>38,834</td> <td>9.935</td>	29 Jul 2022 - 29 Jul 2022	MBMR	EMPLOYEES PROVIDENT FUND BOARD [SSH]	-33	38,834	9.935
ON AUGU 2221-03 HAG 2022 MEATH MEATH DESAR HOLDONG BERRAD (SIR) 100 38.44 29.70 OR JAG 2021-03 HAG 2022 MERDAM MERDAM MERTAMS BOOK NOON DESAR (SIR) 450 4509 50.70 21 JA 2022-12 HAG 2022 MI CHALLOWES PROVIDENT FIND DOARD (SIR) 170 574.60 12.70 21 JA 2022-12 HAG 2022 MI CHALLOWES PROVIDENT FIND DOARD (SIR) 170 574.60 12.70 22 JA 2022-12 HAG 2022 MINISHA SHARMOL CAPITAL SON BIRD (SIR) 170 572.00 13.70 23 JA 2022-12 HAG 2022 MINISHA SHARMOL CAPITAL SON BIRD (SIR) 37.00 23.70 13.50 23 JA 2022-12 HAG 2022 MINISHA MERTAM SON BIRD (SIR) 22 17.77 13.50 24 JA 2022-12 HAG 2022 MINISHA MERCAM SON CHENG (SIR) 22 17.77 13.50 25 JA 2022-12 HAG 2022 MINISHA MERCAM SON CHENG (SIR) 22 17.60 13.50 26 JA 2022-12 HAG 2022 MINISHA MERCAM SON CHENG (SIR) 27 17.60 13.50 27 JA 2022-12 HAG 2022 MINISHA	29 Jul 2022 - 01 Aug 2022	MBMR	LEMBAGA TABUNG HAJI [SSH]	-59	19,652	5.028
CAMBERY COLOR MISSION MERIDAN METAMOR BOON KOND PRINCED 100 100 100 0 20 JU 2022 - 27 JU 2022 - 27 JU 2022 - 20 JU 20	28 Jul 2022 - 28 Jul 2022	MBMR	LEMBAGA TABUNG HAJI [SSH]	-210	19,711	5.043
20.1 (2002) 1.0 (2002) 2.0 (2002) 2.0 (2002) 2.0 (2002) 2.0 (2002) 2.0 (2002) 2.0 (2002) 2.0 (2002) 2.0 (2002) 2.0 (2002) 2.0 (2002) 2.0 (2002) 2.0 (2002) 2.0 (2002) 2.0 (2002) 2.0 (2002) 2.0 (2002) 2.0 (2002) 2.0 (2002) 2.0 (2002) 2.0 (2002) 2.0 (2002) 2.0 (2002) 2.0 (2002) 2.0 (2002) 2.0 (2002) 2.0 (2002) 2.0 (2002) 2.0 (2002) 2.0 (2002) 2.0 (2002) 2.0 (2002) 2.0 (2002) 2.0 (2002) 2.0 (2002) 2.0 (2002) 2.0 (2002) 2.0 (2002) 2.0 (2002) 2.0 (2002) 2.0 (2002) 2.0 (2002) 2.0 (2002) 2.0 (2002) 2.0 (2002) 2.0 (2002) 2.0 (2002) 2.0 (2002) 2.0 (2002) 2.0 (2002) 2.0 (2002) 2.0 (2002) 2.0 (2002) 2.0 (2002) 2.0 (2002) 2.0 (2002) 2.0 (2002) 2.0 (2002) 2.0 (2002) 2.0 (2002) 2.0 (2002) 2.0 (2002) 2.0 (2002) 2.0 (2002) 2.0 (2002) 2.0 (2002) 2.0 (2002) 2.0 (2002) 2.0 (2002) 2.0 (2002) 2.0 (2002) 2.0 (2002) 2.0 (2002) 2.0 (2002) 2.0 (2002) 2.0 (2002) 2.0 (2002) 2.0 (2002) 2.0 (2002) 2.0 (2002) 2.0 (2002) 2.0 (2002) 2.0 (2002) 2.0 (2002) 2.0 (2002) 2.0 (2002) 2.0 (2002) 2.0 (2002) 2.0 (2002) 2.0 (2002) 2.0 (2002) 2.0 (2002) 2.0 (2002) 2.0 (2002) 2.0 (2002) 2.0 (2002) 2.0 (2002) 2.0 (2002) 2.0 (2002) 2.0 (2002) 2.0 (2002) 2.0 (2002) 2.0 (2002) 2.0 (2002) 2.0 (2002) 2.0 (2002) 2.0 (2002) 2.0 (2002) 2.0 (2002) 2.0 (2002) 2.0 (2002) 2.0 (2002) 2.0 (2002) 2.0 (2002) 2.0 (2002) 2.0 (2002) 2.0 (2002) 2.0 (2002) 2.0 (2002) 2.0 (2002) 2.0 (2002) 2.0 (2002) 2.0 (2002) 2.0 (2002) 2.0 (2002) 2.0 (2002) 2.0 (2002) 2.0 (2002) 2.0 (2002) 2.0 (2002) 2.0 (2002) 2.0 (2002) 2.0 (2002) 2.0 (2002) 2.0 (2002) 2.0 (2002) 2.0 (2002) 2.0 (2002) 2.0 (2002) 2.0 (2002) 2.0 (2002) 2.0 (2002) 2.0 (2002) 2.0 (2002) 2.0 (2002) 2.0 (2002) 2.0 (2002) 2.0 (2002) 2.0 (2002) 2.0 (2002) 2.0 (2002) 2.0 (2002) 2.0 (2002) 2.0 (2002) 2.0 (2002) 2.0 (2002) 2.0 (2002) 2.0 (2002) 2.0 (2002) 2.0 (2002) 2.0 (2002) 2.0 (2002) 2.0 (2002) 2.0 (2002) 2.0 (2002) 2.0 (2002) 2.0 (2002) 2.0 (2002) 2.0 (2002) 2.0 (2002) 2.0 (2002) 2.0 (2002) 2.0 (2002) 2.0 (2002) 2.0 (2002) 2.0 (2002) 2.0 (2002) 2.0 (2002) 2.0 (2002) 2.0 (2002) 2.0 (2002) 2.0 (2002) 2.0 (2002						
22 23 23 23 23 24 24 25 25 25 25 25 25						
29.00 2022 - 29.00 2022 MINSO MANGACA AARDOLOGAPITAL SINA BIOLISSI 100 100 100 200 200 200 200 200 200 200 200 200 200 200 200 200 200 200 200 200 200 200 200 200 200 200 200 200 200 200 200 200 200 200 200 200 200 200 200 200 200 200 200 200 200 200 200 200 200 200 200 200 200 200 200 200 200 200 200 200 200 200 200 200 200 200 200 200 200 200 200 200 200 200 200 200 200 200 200 200 200 200 200 200 200 200 200 200 200 200 200 200 200 200 200 200 200 200 200 200 200 200 200 200 200 200 200 200 200 200 200 200 200 200 200 200 200 200 200 200 200 200 200 200 200 200 200 200 200 200 200 200 200 200 200 200 200 200 200 200 200 200 200 200 200 200 200 200 200 200 200 200 200 200 200 200 200 200 200 200 200 200 200 200 200 200 200 200 200 200 200 200 200 200 200 200 200 200 200 200 200 200 200 200 200 200 200 200 200 200 200 200 200 200 200 200 200 200 200 200 200 200 200 200 200 200 200 200 200 200 200 200 200 200 200 200 200 200 200 200 200 200 200 200 200 200 200 200 200 200 200 200 200 200 200 200 200 200 200 200 200 200 200 200 200 200 200 200 200 200 200 200 200 200 200 200 200 200 200 200 200 200 200 200 200 200 200 200 200 200 200 200 200 200 200 200 200 200 200 200 200 200 200 200 200 200 200 200 200 200 200 200 200 200 200 200 200 200 200 200 200 200 200 200 200 200 200 200 200 200 200 200 200 200 200 200 200 200 200 200 200 200 200 200 200 200 200 200						
02 Aug 2002 - 04 Aug 2022 MSHAMAD MARCHA SIN BIND ISSHI 175 16,109 27,000 28 JUR 2022 - 02 Aug 2022 MSHAMAD MARCHA SIN BIND ISSHI 175 16,119 23,300 13,300 13,300 13,300 13,300 13,300 13,300 13,300 13,300 13,300 13,300 13,300 13,300 13,300 13,300 13,300 13,300 13,300 13,300 13,300 13,300 13,300 13,300 13,300 13,300 13,300 13,300 13,300 13,300 13,300 13,300 13,300 13,300 13,300 13,300 13,300 13,300 13,300 13,300 13,300 13,300 13,300 13,300 13,300 13,300 13,300 13,300 13,300 13,300 13,300 13,300 13,300 13,300 13,300 13,300 13,300 13,300 13,300 13,300 13,300 13,300 13,300 13,300 13,300 13,300 13,300 13,300 13,300 13,300 13,300 13,300 13,300						
23 23 22 22 23 23 23 23						
29. 10. 20. 20. 20. 20. 20. 20. 20. 20. 20. 20. 20. 20. 20. 20. 20. 20. 20. 20. 20. 20. 20. 20. 20. 20. 20. 20. 20. 20. 20. 20. 20. 20. 20. 20. 20. 20. 20. 20. 20. 20. 20. 20. 20. 20. 20. 20. 20. 20. 20. 20. 20. 20. 20. 20. 20. 20. 20. 20. 20. 20. 20. 20. 20. 20. 20. 20. 20. 20. 20. 20. 20. 20. 20. 20. 20. 20. 20. 20. 20. 20. 20. 20. 20. 20. 20. 20. 20. 20. 20. 20. 20. 20. 20. 20. 20. 20. 20. 20. 20. 20. 20. 20. 20. 20. 20. 20. 20. 20. 20. 20. 20. 20. 20. 20. 20. 20. 20. 20. 20. 20. 20. 20. 20. 20. 20. 20. 20. 20. 20. 20. 20. 20. 20. 20. 20. 20. 20. 20. 20. 20. 20. 20. 20. 20. 20. 20. 20. 20. 20. 20. 20. 20. 20. 20. 20. 20. 20. 20. 20. 20. 20. 20. 20. 20. 20. 20. 20. 20. 20. 20. 20. 20. 20. 20. 20. 20. 20. 20. 20. 20. 20. 20. 20. 20. 20. 20. 20. 20. 20. 20. 20. 20. 20. 20. 20. 20. 20. 20. 20. 20. 20. 20. 20. 20. 20. 20. 20. 20. 20. 20. 20. 20. 20. 20. 20. 20. 20. 20. 20. 20. 20. 20. 20. 20. 20. 20. 20. 20. 20. 20. 20. 20. 20. 20. 20. 20. 20. 20. 20. 20. 20. 20. 20. 20. 20. 20. 20. 20. 20. 20. 20. 20. 20. 20. 20. 20. 20. 20. 20. 20. 20. 20. 20. 20. 20. 20. 20. 20. 20. 20. 20. 20. 20. 20. 20. 20. 20. 20. 20. 20. 20. 20. 20. 20. 20. 20. 20. 20. 20. 20. 20. 20. 20. 20. 20. 20. 20. 20. 20. 20. 20. 20. 20. 20. 20. 20. 20. 20. 20. 20. 20. 20. 20. 20. 20. 20. 20. 20. 20. 20. 20. 20. 20. 20. 20. 20. 20. 20. 20. 20. 20. 20. 20. 20. 20. 20. 20. 20. 20.						27.182
02 Aug 2022 - OZ Aug 2022 MJH MR ANG KM CHENG @ ANG TENG KOK [DIVICEO] 22 17,767 31,526 02 Aug 2022 - OZ Aug 2022 MJH MR ANG KM CHENG @ ANG TENG KOK [SSH] 22 17,767 31,526 02 Aug 2022 - OZ Aug 2022 MESTLE EMPLOYEES PROVIDENT FUND BOARD [SSH] 20 21,566 9,188 02 Aug 2022 - OZ Aug 2022 NESTLE EMPLOYEES PROVIDENT FUND BOARD [SSH] 20 21,567 9,197 23 JUZ 2022 - OZ AUG 2022 NESTLE EMPLOYEES PROVIDENT FUND BOARD [SSH] 2 21,567 9,197 23 JUZ 2022 - OZ AUG 2022 NESTLE EMPLOYEES PROVIDENT FUND BOARD [SSH] 2 21,576 9,792 23 JUZ 2022 - OZ AUG 2022 NISTLE EMPLOYEES PROVIDENT FUND BOARD [SSH] 30 20,576 9,792 23 JUZ 2022 - OZ AUG 2022 DIG JUZ PETR SULPRISES SON BIB [SSH] 130 20,600 3,000 3,000 3,000 3,000 3,002 3,002 2,000 3,002 3,002 3,002 3,002 3,002 3,002 3,002 3,002 3,002 3,002 3,002 3,0		MTRONIC		31,700	233,700	15.356
CQ Aug 2022 - OZ Aug 2022 MUH MR ANG KM CHENG @ ANG TENG KOK [SSH] 22 17,767 31,505 OZ Aug 2022 - OZ Aug 2022 MUH MUM ADAM CHEONG CHEW YOOK [SSH] 22 17,761 31,481 OF Aug 2022 - OZ Aug 2022 NESTLE EMPLOYEES PROVIDENT FIND BOARD [SSH] 20 21,564 9,187 OF Aug 2022 - OZ AUG 2022 NESTLE EMPLOYEES PROVIDENT FIND BOARD [SSH] 20 21,569 9,197 29 JUI 2022 - OZ AUG 2022 NESTLE EMPLOYEES PROVIDENT FIND BOARD [SSH] 47 21,569 9,197 27 JUI 2022 - OZ AUG 2022 NISSI EMPLOYEES PROVIDENT FIND BOARD [SSH] 47 21,578 9,202 27 JUI 2022 - OZ AUG 2022 NOBB JUDITER SUMISES SON BIND [SSH] 100 18,8657 20.00 20 JUI 2022 - OZ AUG 2022 ORB JUPITER SUMISES SON BIND [SSH] 101 29,717 28,925 20 JU 2022 - OZ AUG 2022 ORB JUPITER SUMISES SON BIND [SSH] 123 30,927 10,000 20 JU 2022 - OZ AUG 2022 ORB JUPITER SUMISES SON BIND [SSH] 123 30,927 10,000	28 Jul 2022 - 02 Aug 2022	MTRONIC	FITTERS DIVERSIFIED BERHAD [SSH]	31,700	233,700	15.356
02 Aug 2022 - OZ Aug 2022 MUH MADAM CHEONO CHEW YOON [SSH] 22 1,756 3,146 02 Aug 2022 - OZ Aug 2022 NESTLE EMPLOYEES PROVIDENT FAND BOARD [SSH] 20 2,156 9,188 29 Jul 2022 - 29 Jul 2022 NESTLE EMPLOYEES PROVIDENT FAND BOARD [SSH] 2 2,156 9,197 29 Jul 2022 - 29 Jul 2022 NESTLE EMPLOYEES PROVIDENT FAND BOARD [SSH] 4 2,156 9,198 21 Jul 2022 - 20 Jul 2022 NIGST EMPLOYEES PROVIDENT FAND BOARD [SSH] 4 2,1578 9,202 01 Aug 2022 - 02 Aug 2022 NIGSB DATO GAN KONG HIOK [SSH] 130 156,557 2,060 01 Aug 2022 - 02 Aug 2022 NIGSB JUPTER SUNRISE SON BIND [SSH] 100 500 0.05 01 Aug 2022 - 02 Aug 2022 PAWEDT EMPLOYEES PROVIDENT FAND BOARD [SSH] 137 2,960,50 58,03 01 Aug 2022 - 02 Aug 2022 PARKED EMPLOYEES PROVIDENT FAND BOARD [SSH] 130 3,072,50 1,060 02 Aug 2022 - 02 Aug 2022 PARKED EMPLOYEES PROVIDENT FAND BOARD [SSH] 250 2,990,60 1,54 <tr< td=""><td>02 Aug 2022 - 02 Aug 2022</td><td>MUH</td><td>MR ANG KIM CHENG @ ANG TENG KOK [DIR/CEO]</td><td>22</td><td>17,787</td><td>31.526</td></tr<>	02 Aug 2022 - 02 Aug 2022	MUH	MR ANG KIM CHENG @ ANG TENG KOK [DIR/CEO]	22	17,787	31.526
0.2 Aug 2022 - O.2 Aug 2022 NESTLE EMPLOYEES PROVIDENT FUND BOARD [SSH] 20 21,566 9.197 0.1 Aug 2022 - O.1 Aug 2022 NESTLE EMPLOYEES PROVIDENT FUND BOARD [SSH] 2 21,567 9.197 2.3 Jul 2022 - O.2 Aug 2022 NESTLE EMPLOYEES PROVIDENT FUND BOARD [SSH] 2 21,567 9.197 2.3 Jul 2022 - O.2 Aug 2022 NESTLE EMPLOYEES PROVIDENT FUND BOARD [SSH] 4 21,578 9.202 0.2 Aug 2022 - O.2 Aug 2022 NIGGB DATO GAN MON HOK [SSH] 30 166,677 2,080 0.2 Aug 2022 - O.2 Aug 2022 OIB JUPITER SURRISS SON BIBL [SSH] 160 2,997,10 58,03 0.1 Aug 2022 - O.2 Aug 2022 OIB JUPITER SURRISS SON BIBL [SSH] 173 2,96,605 58,03 0.1 Aug 2022 - O.2 Aug 2022 OIB JUPITER SURRISS SON BIBL [SSH] 173 2,96,605 58,03 0.1 Aug 2022 - O.2 Aug 2022 ORBANK EMPLOYEES PROVIDENT FUND BOARD [SSH] 123 3,072,75 1,066 0.2 Aug 2022 - O.2 Aug 2022 PEBBANK EMPLOYEES PROVIDENT FUND BOARD [SSH] 2,59 2,994,866 1	02 Aug 2022 - 02 Aug 2022	MUH	MR ANG KIM CHENG @ ANG TENG KOK [SSH]	22	17,787	31.526
01 Aug 2022 - 01 Aug 2022 NESTLE EMPLOYEES PROVIDENT FUND BOARD (SSH) 0.9 21,565 9.197 20 Jul 2022 - 20 Jul 2022 - 10 AUG 2022 NESTLE EMPLOYEES PROVIDENT FUND BOARD (SSH) 2 21,569 9.198 27 Jul 2022 - 12 Jul 2022 NESTLE EMPLOYEES PROVIDENT FUND BOARD (SSH) 4 21,569 9.198 27 Jul 2022 - 12 Jul 2022 NOSB DATO GAN KONG HIDK (SSH) 10 0.0 10,560 0.00 03 Aug 2022 - 12 Jul 2022 OIB JUPITER SUNISES SON, BHD (SSH) 10 10 20,710 20,80 20,700 10 20 20,700 30 30,725 10,00 30 10 30,00 30,735 30,30 30,725 10,00 30,00 30,725 10,00 30,00 30,725 10,00 30,00 30,725 10,00 30,00 30,725 10,00 30,00 30,725 10,00 30,00 30,725 10,00 30,00 30,725 10,00 30,00 30,00 30,00 30,00 30,00 30,00 30,00 30,00	02 Aug 2022 - 02 Aug 2022	MUH	MADAM CHEONG CHIEW YOON [SSH]	22	17,761	31.481
29 Jul 2022 - 29 Jul 2022 NESTLE EMPLOYEES PROVIDENT FUND BOARD [SSH] -2 21,565 9,197 29 Jul 2022 - 29 Jul 2022 - 29 Jul 2022 NESTLE EMPLOYEES PROVIDENT FUND BOARD [SSH] -9 21,569 9,198 20 1 Aug 2022 - 20 Jul 2022 - 20 MGB DATO GAN KONG HIOK [SSH] 130 158,657 2,000 20 1 Aug 2022 - 20 Aug 2022 - 20 MGB DATO GAN KONG HIOK [SSH] 130 158,657 2,000 20 1 Aug 2022 - 20 Aug 2022 - 20 MGB JUPITER SURINSE SON BHD [SSH] 137 2,600 580 20 2 Aug 2022 - 20 Aug 2022 - QAR 2022 - 20 MGB JUPITER SURINSE SON BHD [SSH] 137 2,600 5803 20 2 Jul 2022 - 29 Jul 2022 - PAYREIT EMPLOYEES PROVIDENT FUND BOARD [SSH] 123 307,752 10.06 20 2 Jul 2022 - 20 Jul 2022 - PARREIT EMPLOYEES PROVIDENT FUND BOARD [SSH] 123 2,997,812 15.44 29 Jul 2022 - 20 Jul 2022 - PBBANK EMPLOYEES PROVIDENT FUND BOARD [SSH] 1,231 2,997,811 15.44 29 Jul 2022 - 20 Jul 2022 - PBBANK EMPLOYEES PROVIDENT FUND BOARD [SSH] 1,224 2,997,811 15.44 27 Jul 2022 - 27 Jul 2022 - PBBANK E	02 Aug 2022 - 02 Aug 2022	NESTLE	EMPLOYEES PROVIDENT FUND BOARD [SSH]	-20	21,546	9.188
23 Jul 2022 - 28 Jul 2022 NESTLE						
27 Jul 2022 - 27 Jul 2022 NESTLE EMPLOYEES PROVIDENT FUND BOARD [SSH] 6.7 21,578 9.202 10.1 Jul 2022 - 02.4 Jul 2022 NGB						
01 Aug 2022 - 02 Aug 2022 NGGB DATO GAN KONO HIOK [SSH] 130 158,657 20.00 02 Aug 2022 - 04 Aug 2022 NHSIN MRIER LEGONG KEH [DIRCCEO] 500 500 0.095 01 Aug 2022 - 04 Aug 2022 OIB JUPITER SURRISE SON, BHO [SSH] 106 269,710 580,85 02 Aug 2022 - 02 Aug 2022 PAYBETT EMPLOYEES PROVIDENT FUND BOARD [SSH] 137 26,866 580,33 02 Aug 2022 - 20 Ju 2022 PAYBETT EMPLOYEES PROVIDENT FUND BOARD [SSH] 300 307,152 10,002 02 Aug 2022 - 20 Ju 2022 PBBANK EMPLOYEES PROVIDENT FUND BOARD [SSH] 300 307,152 10,614 01 Aug 2022 - 10 Aug 2022 PBBANK EMPLOYEES PROVIDENT FUND BOARD [SSH] 7,50 2,996,481 15,44 29 Jul 2022 - 20 Jul 2022 PBBANK EMPLOYEES PROVIDENT FUND BOARD [SSH] 7,50 2,996,481 15,44 27 Jul 2022 - 27 Jul 2022 PBBANK EMPLOYEES PROVIDENT FUND BOARD [SSH] 5,67 2,995,001 15,43 28 Jul 2022 - 10 Aug 2022 PCHEM EMPLOYEES PROVIDENT FUND BOARD [SSH] 3,00 67,336 8						
02 Aug 2022 - OZ Aug 2022 NIHSIN MRIERIEDING KEH [DIRVCEO] 500 500 500 500 500 500 500 500 500 500 500 500 500 500 500 500 500 500 500 500 500 500 500 500 500 500 500 500 500 500 500 500 500 500 500 500 500 500 500 500 500 500 500 500 500 500 500 500 500 500 500 500 500 500 500 500 500 500 500 500 500 500 500 500 500 500 500 500 500 500 500 500 500 500 500 500 500 500 500 500 500 500 500 500 500 500 500 500 500 500 500 50						
03 Aug 2022 - 02 Aug 2022 OIB						
22 Aug 2022 - 02 Aug 2022 PAVREIT EMPLOYEES PROVIDENT FUND BOARD [SSH] 300 307,152 10,065 10,065 10,065 10,065 10,065 10,065 10,065 10,065 10,065 10,065 10,065 10,065 10,065 10,065 10,065 10,065 10,065 10,065 10,065 10,065 10,065 10,065 10,065 10,065 10,065 10,065 10,065 10,065 10,065 10,065 10,065 10,065 10,065 10,065 10,065 10,065 10,065 10,065 10,065 10,065 10,065 10,065 10,065 10,065 10,065 10,065 10,065 10,065 10,065 10,065 10,065 10,065 10,065 10,065 10,065 10,065 10,065 10,065 10,065 10,065 10,065 10,065 10,065 10,065 10,065 10,065 10,065 10,065 10,065 10,065 10,065 10,065 10,065 10,065 10,065 10,065 10,065 10,065 10,065 10,065 10,065 10,065 10,065 10,065 10,065 10,065 10,065 10,065 10,065 10,065 10,065 10,065 10,065 10,065 10,065 10,065 10,065 10,065 10,065 10,065 10,065 10,065 10,065 10,065 10,065 10,065 10,065 10,065 10,065 10,065 10,065 10,065 10,065 10,065 10,065 10,065 10,065 10,065 10,065 10,065 10,065 10,065 10,065 10,065 10,065 10,065 10,065 10,065 10,065 10,065 10,065 10,065 10,065 10,065 10,065 10,065 10,065 10,065 10,065 10,065 10,065 10,065 10,065 10,065 10,065 10,065 10,065 10,065 10,065 10,065 10,065 10,065 10,065 10,065 10,065 10,065 10,065 10,065 10,065 10,065 10,065 10,065 10,065 10,065 10,065 10,065 10,065 10,065 10,065 10,065 10,065 10,065 10,065 10,065 10,065 10,065 10,065 10,065 10,065 10,065 10,065 10,065 10,065 10,065 10,065 10,065 10,065 10,065 10,065 10,065 10,065 10,065 10,065 10,065 10,065 10,065 10,065 10,065 10,065 10,065 10,065 10,065 10,065 10,065 10,065 10,065 10,065 10,065 10,065 10,065 10,065 10,065 10,065 10,065 10,065 10,065 10,065			1 1 1 1 1 1 1			58.055
29 Jul 2022 - 29 Jul 2022 PAVRETT EMPLOYEES PROVIDENT FUND BOARD [SSH] 300 307.152 10.061 10.04 10.04 10.04 10.04 10.04 10.04 10.04 10.04 10.04 10.04 10.04 10.04 10.04 10.04 10.04 10.04 10.04 10.04 10.04 10.04 10.04 10.04 10.04 10.04 10.04 10.04 10.04 10.04 10.04 10.04 10.04 10.04 10.04 10.04 10.04 10.04 10.04 10.04 10.04 10.04 10.04 10.04 10.04 10.04 10.04 10.04 10.04 10.04 10.04 10.04 10.04 10.04 10.04 10.04 10.04 10.04 10.04 10.04 10.04 10.04 10.04 10.04 10.04 10.04 10.04 10.04 10.04 10.04 10.04 10.04 10.04 10.04 10.04 10.04 10.04 10.04 10.04 10.04 10.04 10.04 10.04 10.04 10.04 10.04 10.04 10.04 10.04 10.04 10.04 10.04 10.04 10.04 10.04 10.04 10.04 10.04 10.04 10.04 10.04 10.04 10.04 10.04 10.04 10.04 10.04 10.04 10.04 10.04 10.04 10.04 10.04 10.04 10.04 10.04 10.04 10.04 10.04 10.04 10.04 10.04 10.04 10.04 10.04 10.04 10.04 10.04 10.04 10.04 10.04 10.04 10.04 10.04 10.04 10.04 10.04 10.04 10.04 10.04 10.04 10.04 10.04 10.04 10.04 10.04 10.04 10.04 10.04 10.04 10.04 10.04 10.04 10.04 10.04 10.04 10.04 10.04 10.04 10.04 10.04 10.04 10.04 10.04 10.04 10.04 10.04 10.04 10.04 10.04 10.04 10.04 10.04 10.04 10.04 10.04 10.04 10.04 10.04 10.04 10.04 10.04 10.04 10.04 10.04 10.04 10.04 10.04 10.04 10.04 10.04 10.04 10.04 10.04 10.04 10.04 10.04 10.04 10.04 10.04 10.04 10.04 10.04 10.04 10.04 10.04 10.04 10.04 10.04 10.04 10.04 10.04 10.04 10.04 10.04 10.04 10.04 10.04 10.04 10.04 10.04 10.04 10.04 10.04 10.04 10.04 10.04 10.04 10.04 10.04 10.04 10.04 10.04 10.04 10.04 10.04 10.04 10.04 10.04 10.04 10.04 10.04 10.04 10.04 10.04		OIB				58.033
02 Aug 2022 - OZ Aug 2022 PBBANK EMPLOYEES PROVIDENT FUND BOARD [SSH] 755 2.998,466 15.45 01 Aug 2022 - OZ AUG 2022 PBBANK EMPLOYEES PROVIDENT FUND BOARD [SSH] 1,231 2.997,712 15.44 29 Jul 2022 - 29 Jul 2022 PBBANK EMPLOYEES PROVIDENT FUND BOARD [SSH] -750 2.996,481 15.41 27 Jul 2022 - 27 Jul 2022 PBBANK EMPLOYEES PROVIDENT FUND BOARD [SSH] 5,697 2.995,006 15.43 02 Aug 2022 - 02 Aug 2022 PCHEM EMPLOYEES PROVIDENT FUND BOARD [SSH] 3,200 679,336 8.492 20 Jul 2022 - 27 Jul 2022 PCHEM EMPLOYEES PROVIDENT FUND BOARD ("EPF BOARD") [SSH] 3,200 679,336 8.492 29 Jul 2022 - 28 Jul 2022 PCHEM EMPLOYEES PROVIDENT FUND BOARD ("EPF BOARD") [SSH] 3,600 672,344 8.404 27 Jul 2022 - 28 Jul 2022 PCHEM EMPLOYEES PROVIDENT FUND BOARD ("EPF BOARD") [SSH] 2,952 675,259 675,258 8.41 27 Jul 2022 - 27 Jul 2022 PCHEM EMPLOYEES PROVIDENT FUND BOARD ("EPF BOARD") [SSH] 2,952 675,258 669,358 8.367 26 Jul 2022 - 20 Ju	02 Aug 2022 - 02 Aug 2022	PAVREIT	EMPLOYEES PROVIDENT FUND BOARD [SSH]	123	307,275	10.065
15.44 2022 - 10 Aug 2022 PBBANK	29 Jul 2022 - 29 Jul 2022	PAVREIT	EMPLOYEES PROVIDENT FUND BOARD [SSH]	300	307,152	10.061
29 Jul 2022 - 29 Jul 2022 PBBANK EMPLOYEES PROVIDENT FUND BOARD [SSH] -750 2,996,481 15.44 28 Jul 2022 - 28 Jul 2022 PBBANK EMPLOYEES PROVIDENT FUND BOARD [SSH] 2,224 2,997,230 15.44 27 Jul 2022 - 27 Jul 2022 PEBANK EMPLOYEES PROVIDENT FUND BOARD [SSH] 3,200 6,793,66 15.43 02 Aug 2022 - 01 Aug 2022 PCHEM EMPLOYEES PROVIDENT FUND BOARD (EPF BOARD) [SSH] 3,200 6,793,66 8.492 10 Aug 2022 - 02 Jul 2022 PCHEM EMPLOYEES PROVIDENT FUND BOARD (EPF BOARD) [SSH] 4,676,138 8.492 29 Jul 2022 - 29 Jul 2022 PCHEM EMPLOYEES PROVIDENT FUND BOARD (EPF BOARD) [SSH] 2,986 672,244 8.404 28 Jul 2022 - 29 Jul 2022 PCHEM EMPLOYEES PROVIDENT FUND BOARD (EPF BOARD) [SSH] 2,986 672,244 8.404 27 Jul 2022 - 27 Jul 2022 PCHEM EMPLOYEES PROVIDENT FUND BOARD (EPF BOARD) [SSH] 3,135 669,328 8.367 26 Jul 2022 - 28 Jul 2022 PELIKAN MR LOO HOI KEAT [SSH] 100 102,257 16,932 03 Aug 2022 - 03 Aug 2022 PELIKAN MR LOO HOI KEAT [SSH]	02 Aug 2022 - 02 Aug 2022	PBBANK	EMPLOYEES PROVIDENT FUND BOARD [SSH]	755	2,998,466	15.45
28 Jul 2022 - 28 Jul 2022 PBBANK EMPLOYEES PROVIDENT FUND BOARD [SSH] 2,224 2,997,230 15.44 27 Jul 2022 - 27 Jul 2022 PBBANK EMPLOYEES PROVIDENT FUND BOARD [SSH] 5,697 2,995,006 15.43 02 Jul 2022 - OZ Aug 2022 PCHEM EMPLOYEES PROVIDENT FUND BOARD (EPF BOARD) [SSH] 3,200 679,336 8,492 29 Jul 2022 - 29 Jul 2022 PCHEM EMPLOYEES PROVIDENT FUND BOARD (EPF BOARD) [SSH] 4,966 672,344 8,402 29 Jul 2022 - 29 Jul 2022 PCHEM EMPLOYEES PROVIDENT FUND BOARD (EPF BOARD) [SSH] 2,986 672,344 8,404 27 Jul 2022 - 29 Jul 2022 PCHEM EMPLOYEES PROVIDENT FUND BOARD (EPF BOARD) [SSH] 3,135 669,358 8,367 26 Jul 2022 - 30 Jul 2022 PCHEM EMPLOYEES PROVIDENT FUND BOARD (EPF BOARD) [SSH] 2,751 666,222 83.28 30 Aug 2022 - 30 Jul 2022 PELIKAN MR LOO HOO IKEAT [SSH] 100 102,215 16,952 30 Aug 2022 - 02 Aug 2022 PELIKAN MR LOO HOO IKEAT [SSH] 80 102,018 16,932 32 Jul 2022 - 20 Aug 2022 PELIKAN MR LOO HOO IKEAT [SSH] <td>01 Aug 2022 - 01 Aug 2022</td> <td>PBBANK</td> <td>EMPLOYEES PROVIDENT FUND BOARD [SSH]</td> <td>1,231</td> <td>2,997,712</td> <td>15.44</td>	01 Aug 2022 - 01 Aug 2022	PBBANK	EMPLOYEES PROVIDENT FUND BOARD [SSH]	1,231	2,997,712	15.44
27 Jul 2022 - 27 Jul 2022 PBBANK EMPLOYEES PROVIDENT FUND BOARD [SSH] 5,697 2,995,006 15.43 02 Aug 2022 - 02 Aug 2022 PCHEM EMPLOYEES PROVIDENT FUND BOARD ("EPF BOARD") [SSH] 3,200 679,336 8.492 01 Aug 2022 - 01 Aug 2022 PCHEM EMPLOYEES PROVIDENT FUND BOARD ("EPF BOARD") [SSH] 841 676,136 8.452 29 Jul 2022 - 29 Jul 2022 PCHEM EMPLOYEES PROVIDENT FUND BOARD ("EPF BOARD") [SSH] 2,966 675,295 8.441 28 Jul 2022 - 28 Jul 2022 PCHEM EMPLOYEES PROVIDENT FUND BOARD ("EPF BOARD") [SSH] 3,135 669,358 8.367 26 Jul 2022 - 26 Jul 2022 PCHEM EMPLOYEES PROVIDENT FUND BOARD ("EPF BOARD") [SSH] 3,135 669,358 8.367 26 Jul 2022 - 26 Jul 2022 PELIKAN MR LOO HOOI KEAT [SSH] 100 102,257 16,952 20 Aug 2022 - 20 Aug 2022 PELIKAN MR LOO HOOI KEAT [SSH] 80 102,018 16,932 28 Jul 2022 - 20 Jul 2022 PENTA EMPLOYEES PROVIDENT FUND BOARD [SSH] 675 55,951 7.866 27 Jul 2022 - 27 Jul 2022 PENTA EMPLOYEES PROVIDENT FUND B						
02 Aug 2022 - 02 Aug 2022 PCHEM EMPLOYEES PROVIDENT FUND BOARD ("EPF BOARD") [SSH] 3.20 679,336 8.492 01 Aug 2022 - 01 Aug 2022 PCHEM EMPLOYEES PROVIDENT FUND BOARD ("EPF BOARD") [SSH] 841 676,136 8.452 29 Jul 2022 - 29 Jul 2022 PCHEM EMPLOYEES PROVIDENT FUND BOARD ("EPF BOARD") [SSH] 2.98 675,234 8.441 28 Jul 2022 - 27 Jul 2022 PCHEM EMPLOYEES PROVIDENT FUND BOARD ("EPF BOARD") [SSH] 2.986 672,344 8.441 26 Jul 2022 - 28 Jul 2022 PCHEM EMPLOYEES PROVIDENT FUND BOARD ("EPF BOARD") [SSH] 2.751 666,222 8.328 03 Aug 2022 - 03 Aug 2022 PELIKAN MR LOO HOOI KEAT [DIR/CEO] 100 102,257 16,932 03 Aug 2022 - 03 Aug 2022 PELIKAN MR LOO HOOI KEAT [SSH] 80 102,157 16,932 02 Aug 2022 - 02 Aug 2022 PELIKAN MR LOO HOOI KEAT [SSH] 80 102,157 16,932 02 Aug 2022 - 02 Aug 2022 PENTA EMPLOYEES PROVIDENT FUND BOARD [SSH] 80 102,157 16,932 02 Aug 2022 - 03 Aug 2022 PENTA EMPLOYEES PROVIDENT FUND BOARD [SSH] <td></td> <td></td> <td></td> <td>-</td> <td></td> <td></td>				-		
01 Aug 2022 - 01 Aug 2022 PCHEM EMPLOYEES PROVIDENT FUND BOARD ("EPF BOARD") [SSH] 841 676,136 8.452 29 Jul 2022 - 29 Jul 2022 PCHEM EMPLOYEES PROVIDENT FUND BOARD ("EPF BOARD") [SSH] 2,952 675,295 8.441 28 Jul 2022 - 29 Jul 2022 PCHEM EMPLOYEES PROVIDENT FUND BOARD ("EPF BOARD") [SSH] 2,966 672,344 8.404 27 Jul 2022 - 29 Jul 2022 PCHEM EMPLOYEES PROVIDENT FUND BOARD ("EPF BOARD") [SSH] 3,135 669,358 8.367 26 Jul 2022 - 26 Jul 2022 PELIKAN MR LOO HOOI KEAT [DIR/CEO] 100 102,257 16.952 03 Aug 2022 - 03 Aug 2022 PELIKAN MR LOO HOOI KEAT [DIR/CEO] 80 102,157 16.932 02 Aug 2022 - 02 Aug 2022 PELIKAN MR LOO HOOI KEAT [SSH] 80 102,157 16.932 28 Jul 2022 - 28 Jul 2022 PELIKAN MR LOO HOOI KEAT [SSH] 80 102,157 16.932 27 Jul 2022 - 29 Aug 2022 PELIKAN MR LOO HOOI KEAT [SSH] 80 102,157 16.932 28 Jul 2022 - 29 Jul 2022 PENTA EMPLOYEES PROVIDENT FUND BOARD [SSH] 110 <td< td=""><td></td><td></td><td></td><td></td><td></td><td></td></td<>						
29 Jul 2022 - 29 Jul 2022						
28 Jul 2022 - 28 Jul 2022 PCHEM EMPLOYEES PROVIDENT FUND BOARD ("EPF BOARD") [SSH] 2,986 672,344 8.404 27 Jul 2022 - 27 Jul 2022 PCHEM EMPLOYEES PROVIDENT FUND BOARD ("EPF BOARD") [SSH] 3,135 669,358 8.367 26 Jul 2022 - 20 Jul 2022 PCHEM EMPLOYEES PROVIDENT FUND BOARD ("EPF BOARD") [SSH] 2,751 666,222 8.328 03 Aug 2022 - 03 Aug 2022 PELIKAN MR LOO HOOI KEAT [SIN/CEO] 100 102,257 16,952 02 Aug 2022 - 02 Aug 2022 PELIKAN MR LOO HOOI KEAT [SIN/CEO] 80 102,171 16,925 02 Aug 2022 - 02 Aug 2022 PELIKAN MR LOO HOOI KEAT [SIN/CEO] 80 102,157 16,932 02 Aug 2022 - 02 Aug 2022 PELIKAN MR LOO HOOI KEAT [SIN/CEO] 80 102,157 16,932 22 Jul 2022 - 29 Jul 2022 PENTA EMPLOYEES PROVIDENT FUND BOARD [SIN/] 675 55,951 7,866 27 Jul 2022 - 29 Jul 2022 PPB EMPLOYEES PROVIDENT FUND BOARD [SIN/] -177 160,864 11,302 29 Jul 2022 - 20 Jul 2022 PPB EMPLOYEES PROVIDENT FUND BOARD [SIN/] -196						
26 Jul 2022 - 26 Jul 2022 PCHEM EMPLOYEES PROVIDENT FUND BOARD ("EPF BOARD") [SSH] 2,751 666,222 8.328 03 Aug 2022 - 03 Aug 2022 PELIKAN MR LOO HOOI KEAT [DIR/CEO] 100 102,257 16,952 03 Aug 2022 - 03 Aug 2022 PELIKAN MR LOO HOOI KEAT [SSH] 100 102,118 16,923 02 Aug 2022 - 02 Aug 2022 PELIKAN MR LOO HOOI KEAT [SSH] 80 102,157 16,932 02 Aug 2022 - 02 Aug 2022 PELIKAN MR LOO HOOI KEAT [SSH] 80 102,018 16,933 28 Jul 2022 - 28 Jul 2022 PENTA EMPLOYEES PROVIDENT FUND BOARD [SSH] 675 55,951 7,866 27 Jul 2022 - 27 Jul 2022 PPB EMPLOYEES PROVIDENT FUND BOARD [SSH] 110 55,276 7,771 01 Aug 2022 - 10 Aug 2022 PPB EMPLOYEES PROVIDENT FUND BOARD [SSH] -177 160,864 11,308 29 Jul 2022 - 29 Jul 2022 PPB EMPLOYEES PROVIDENT FUND BOARD [SSH] -196 161,041 11,322 28 Jul 2022 - 27 Jul 2022 PPB EMPLOYEES PROVIDENT FUND BOARD [SSH] -196 161,1330 11,341						
03 Aug 2022 - 03 Aug 2022 PELIKAN MR LOO HOOI KEAT [DIR/CEO] 100 102,257 16,952 03 Aug 2022 - 03 Aug 2022 PELIKAN MR LOO HOOI KEAT [SSH] 100 102,118 16,925 02 Aug 2022 - 02 Aug 2022 PELIKAN MR LOO HOOI KEAT [DIR/CEO] 80 102,157 16,936 02 Aug 2022 - 02 Aug 2022 PELIKAN MR LOO HOOI KEAT [SSH] 80 102,018 16,932 28 Jul 2022 - 28 Jul 2022 PENTA EMPLOYEES PROVIDENT FUND BOARD [SSH] 675 55,951 7,866 27 Jul 2022 - 27 Jul 2022 PPB EMPLOYEES PROVIDENT FUND BOARD [SSH] 110 55,276 7,771 01 Aug 2022 - 01 Aug 2022 PPB EMPLOYEES PROVIDENT FUND BOARD [SSH] -177 160,864 11.308 29 Jul 2022 - 29 Jul 2022 PPB EMPLOYEES PROVIDENT FUND BOARD [SSH] -196 161,141 11.322 27 Jul 2022 - 27 Jul 2022 PPB EMPLOYEES PROVIDENT FUND BOARD [SSH] -196 161,143 11.324 27 Jul 2022 - 27 Jul 2022 PPB EMPLOYEES PROVIDENT FUND BOARD [SSH] -196 161,441 11.322 <t< td=""><td></td><td></td><td></td><td></td><td></td><td></td></t<>						
03 Aug 2022 - 03 Aug 2022 PELIKAN MR LOO HOOI KEAT [SSH] 100 102,118 16,925 02 Aug 2022 - 02 Aug 2022 PELIKAN MR LOO HOOI KEAT [DIR/CEO] 80 102,157 16,936 02 Aug 2022 - 02 Aug 2022 PELIKAN MR LOO HOOI KEAT [SSH] 80 102,018 16,913 28 Jul 2022 - 28 Jul 2022 PENTA EMPLOYEES PROVIDENT FUND BOARD [SSH] 675 55,951 7.866 27 Jul 2022 - 27 Jul 2022 PENTA EMPLOYEES PROVIDENT FUND BOARD [SSH] 110 55,276 7.771 01 Aug 2022 - 01 Aug 2022 PPB EMPLOYEES PROVIDENT FUND BOARD [SSH] -177 160,864 11.308 29 Jul 2022 - 29 Jul 2022 PPB EMPLOYEES PROVIDENT FUND BOARD [SSH] -93 161,041 11.32 28 Jul 2022 - 28 Jul 2022 PPB EMPLOYEES PROVIDENT FUND BOARD [SSH] -196 161,134 11.327 27 Jul 2022 - 27 Jul 2022 PPB EMPLOYEES PROVIDENT FUND BOARD [SSH] -241 161,330 11.341 03 Aug 2022 - 03 Aug 2022 PWROOT DATO' HOW SAY SWEE [SSH] 12 80,244 19.279	26 Jul 2022 - 26 Jul 2022	PCHEM	EMPLOYEES PROVIDENT FUND BOARD ("EPF BOARD") [SSH]	2,751	666,222	8.328
02 Aug 2022 - 02 Aug 2022 PELIKAN MR LOO HOOI KEAT [DIR/CEO] 80 102,157 16,936 02 Aug 2022 - 02 Aug 2022 PELIKAN MR LOO HOOI KEAT [SSH] 80 102,018 16,913 28 Jul 2022 - 28 Jul 2022 PENTA EMPLOYEES PROVIDENT FUND BOARD [SSH] 675 55,951 7.866 27 Jul 2022 - 27 Jul 2022 PENTA EMPLOYEES PROVIDENT FUND BOARD [SSH] 110 55,276 7.771 01 Aug 2022 - 01 Aug 2022 PPB EMPLOYEES PROVIDENT FUND BOARD [SSH] -117 160,864 11.308 29 Jul 2022 - 29 Jul 2022 PPB EMPLOYEES PROVIDENT FUND BOARD [SSH] -93 161,041 11.32 28 Jul 2022 - 28 Jul 2022 PPB EMPLOYEES PROVIDENT FUND BOARD [SSH] -96 161,134 11.32 27 Jul 2022 - 27 Jul 2022 PPB EMPLOYEES PROVIDENT FUND BOARD [SSH] -241 161,330 11.341 30 Aug 2022 - 03 Aug 2022 PWROOT DATO HOW SAY SWEE [SSH] 12 80,244 19.279 02 Aug 2022 - 03 Aug 2022 PWROOT DATO HOW SAY SWEE [SIN] 50 80,232 19.277	03 Aug 2022 - 03 Aug 2022	PELIKAN	MR LOO HOOI KEAT [DIR/CEO]	100	102,257	16.952
02 Aug 2022 - 02 Aug 2022 PELIKAN MR LOO HOOI KEAT [SSH] 80 102,018 16,913 28 Jul 2022 - 28 Jul 2022 PENTA EMPLOYEES PROVIDENT FUND BOARD [SSH] 675 55,951 7,866 27 Jul 2022 - 27 Jul 2022 PENTA EMPLOYEES PROVIDENT FUND BOARD [SSH] 110 55,276 7,771 01 Aug 2022 - 01 Aug 2022 PPB EMPLOYEES PROVIDENT FUND BOARD [SSH] -177 160,864 11.308 29 Jul 2022 - 29 Jul 2022 PPB EMPLOYEES PROVIDENT FUND BOARD [SSH] -93 161,041 11.32 28 Jul 2022 - 28 Jul 2022 PPB EMPLOYEES PROVIDENT FUND BOARD [SSH] -196 161,134 11.327 27 Jul 2022 - 27 Jul 2022 PPB EMPLOYEES PROVIDENT FUND BOARD [SSH] -241 161,330 11.341 03 Aug 2022 - 03 Aug 2022 PWROOT DATO' HOW SAY SWEE [SSH] 12 80,244 19.279 02 Aug 2022 - 02 Aug 2022 PWROOT DATO' HOW SAY SWEE [SSH] 50 80,232 19.277 02 Aug 2022 - 02 Aug 2022 PWROOT DATO' HOW SAY SWEE [DIR/CEO] 50 80,232 19.277	03 Aug 2022 - 03 Aug 2022	PELIKAN	MR LOO HOOI KEAT [SSH]	100	102,118	16.929
28 Jul 2022 - 28 Jul 2022 PENTA EMPLOYEES PROVIDENT FUND BOARD [SSH] 675 55,951 7.866 27 Jul 2022 - 27 Jul 2022 PENTA EMPLOYEES PROVIDENT FUND BOARD [SSH] 110 55,276 7.771 01 Aug 2022 - 01 Aug 2022 PPB EMPLOYEES PROVIDENT FUND BOARD [SSH] -177 160,864 11.308 29 Jul 2022 - 29 Jul 2022 PPB EMPLOYEES PROVIDENT FUND BOARD [SSH] -93 161,041 11.32 28 Jul 2022 - 28 Jul 2022 PPB EMPLOYEES PROVIDENT FUND BOARD [SSH] -196 161,134 11.327 27 Jul 2022 - 27 Jul 2022 PPB EMPLOYEES PROVIDENT FUND BOARD [SSH] -241 161,330 11.341 03 Aug 2022 - 03 Aug 2022 PWROOT DATO' HOW SAY SWEE [SSH] 12 80,244 19.279 02 Aug 2022 - 02 Aug 2022 PWROOT DATO' HOW SAY SWEE [SSH] 50 80,232 19.277 02 Aug 2022 - 02 Aug 2022 PWROOT DATO' HOW SAY SWEE [SSH] 50 80,232 19.277 02 Aug 2022 - 02 Aug 2022 PWROOT DATO' HOW SAY SWEE [SIR'] 50 80,232 19.277					102,157	16.936
27 Jul 2022 - 27 Jul 2022 PENTA EMPLOYEES PROVIDENT FUND BOARD [SSH] 110 55,276 7.771 01 Aug 2022 - 01 Aug 2022 PPB EMPLOYEES PROVIDENT FUND BOARD [SSH] -177 160,864 11.308 29 Jul 2022 - 29 Jul 2022 PPB EMPLOYEES PROVIDENT FUND BOARD [SSH] -93 161,041 11.32 28 Jul 2022 - 28 Jul 2022 PPB EMPLOYEES PROVIDENT FUND BOARD [SSH] -196 161,134 11.32 27 Jul 2022 - 27 Jul 2022 PPB EMPLOYEES PROVIDENT FUND BOARD [SSH] -241 161,330 11.341 30 Aug 2022 - 03 Aug 2022 PWROOT DATO' HOW SAY SWEE [SSH] 12 80,244 19.275 30 Aug 2022 - 02 Aug 2022 PWROOT DATO' HOW SAY SWEE [SSH] 50 80,232 19.277 20 Aug 2022 - 02 Aug 2022 PWROOT DATO' HOW SAY SWEE [DIR/CEO] 50 80,232 19.277 20 Aug 2022 - 02 Aug 2022 QL EMPLOYEES PROVIDENT FUND BOARD [SSH] 200 154,668 6.355 30 Aug 2022 - 02 Aug 2022 QL EMPLOYEES PROVIDENT FUND BOARD [SSH] 29 154,468 6.347 <tr< td=""><td></td><td></td><td></td><td></td><td></td><td>16.913</td></tr<>						16.913
11 Aug 2022 - 01 Aug 2022						
29 Juli 2022 - 29 Juli 2022 PPB EMPLOYEES PROVIDENT FUND BOARD [SSH] -93 161,041 11.32 28 Juli 2022 - 28 Juli 2022 PPB EMPLOYEES PROVIDENT FUND BOARD [SSH] -196 161,134 11.32 27 Juli 2022 - 27 Juli 2022 PPB EMPLOYEES PROVIDENT FUND BOARD [SSH] -241 161,330 11.341 03 Aug 2022 - 03 Aug 2022 PWROOT DATO' HOW SAY SWEE [SSH] 12 80,244 19.275 02 Aug 2022 - 02 Aug 2022 PWROOT DATO' HOW SAY SWEE [DIR/CEO] 50 80,232 19.277 02 Aug 2022 - 02 Aug 2022 PWROOT DATO' HOW SAY SWEE [DIR/CEO] 50 80,232 19.277 02 Aug 2022 - 02 Aug 2022 PWROOT DATO' HOW SAY SWEE [DIR/CEO] 50 80,232 19.277 02 Aug 2022 - 02 Aug 2022 QL EMPLOYEES PROVIDENT FUND BOARD [SSH] 200 154,668 6.355 01 Aug 2022 - 01 Aug 2022 QL EMPLOYEES PROVIDENT FUND BOARD [SSH] 99 154,468 6.347 29 Jul 2022 - 29 Jul 2022 QL EMPLOYEES PROVIDENT FUND BOARD [SSH] -959 155,081 6.372 <t< td=""><td></td><td></td><td></td><td></td><td></td><td></td></t<>						
28 Jul 2022 - 28 Jul 2022 PPB EMPLOYEES PROVIDENT FUND BOARD [SSH] -196 161,134 11.327 27 Jul 2022 - 27 Jul 2022 PPB EMPLOYEES PROVIDENT FUND BOARD [SSH] -241 161,330 11.341 03 Aug 2022 - 03 Aug 2022 PWROOT DATO' HOW SAY SWEE [SSH] 12 80,244 19.275 02 Aug 2022 - 02 Aug 2022 PWROOT DATO' HOW SAY SWEE [DIR/CEO] 12 80,232 19.277 02 Aug 2022 - 02 Aug 2022 PWROOT DATO' HOW SAY SWEE [DIR/CEO] 50 80,232 19.277 02 Aug 2022 - 02 Aug 2022 PWROOT DATO' HOW SAY SWEE [DIR/CEO] 50 80,232 19.277 02 Aug 2022 - 02 Aug 2022 QL EMPLOYEES PROVIDENT FUND BOARD [SSH] 200 154,668 6.355 01 Aug 2022 - 01 Aug 2022 QL EMPLOYEES PROVIDENT FUND BOARD [SSH] 299 154,468 6.347 29 Jul 2022 - 29 Jul 2022 QL EMPLOYEES PROVIDENT FUND BOARD [SSH] -912 154,169 6.335 28 Jul 2022 - 28 Jul 2022 QL EMPLOYEES PROVIDENT FUND BOARD [SSH] -959 155,081 6.372						
27 Jul 2022 - 27 Jul 2022 PPB EMPLOYEES PROVIDENT FUND BOARD [SSH] -241 161,330 11.341 03 Aug 2022 - 03 Aug 2022 PWROOT DATO' HOW SAY SWEE [SSH] 12 80,244 19.275 02 Aug 2022 - 03 Aug 2022 PWROOT DATO' HOW SAY SWEE [DIR/CEO] 12 80,244 19.275 02 Aug 2022 - 02 Aug 2022 PWROOT DATO' HOW SAY SWEE [DIR/CEO] 50 80,232 19.277 02 Aug 2022 - 02 Aug 2022 PWROOT DATO' HOW SAY SWEE [DIR/CEO] 50 80,232 19.277 02 Aug 2022 - 02 Aug 2022 QL EMPLOYEES PROVIDENT FUND BOARD [SSH] 200 154,668 6.355 01 Aug 2022 - 01 Aug 2022 QL EMPLOYEES PROVIDENT FUND BOARD [SSH] 299 154,468 6.347 29 Jul 2022 - 29 Jul 2022 QL EMPLOYEES PROVIDENT FUND BOARD [SSH] 912 154,169 6.335 28 Jul 2022 - 29 Jul 2022 QL EMPLOYEES PROVIDENT FUND BOARD [SSH] 959 155,081 6.372 27 Jul 2022 - 27 Jul 2022 QL EMPLOYEES PROVIDENT FUND BOARD [SSH] 1,275 1,785,522 42.391						
03 Aug 2022 - 03 Aug 2022 PWROOT DATO' HOW SAY SWEE [SSH] 12 80,244 19.275 03 Aug 2022 - 03 Aug 2022 PWROOT DATO' HOW SAY SWEE [DIR/CEO] 12 80,244 19.275 02 Aug 2022 - 02 Aug 2022 PWROOT DATO' HOW SAY SWEE [SSH] 50 80,232 19.277 02 Aug 2022 - 02 Aug 2022 PWROOT DATO' HOW SAY SWEE [DIR/CEO] 50 80,232 19.277 02 Aug 2022 - 02 Aug 2022 QL EMPLOYEES PROVIDENT FUND BOARD [SSH] 200 154,668 6.355 01 Aug 2022 - 01 Aug 2022 QL EMPLOYEES PROVIDENT FUND BOARD [SSH] 299 154,468 6.347 29 Jul 2022 - 29 Jul 2022 QL EMPLOYEES PROVIDENT FUND BOARD [SSH] -912 154,169 6.335 28 Jul 2022 - 28 Jul 2022 QL EMPLOYEES PROVIDENT FUND BOARD [SSH] -959 155,081 6.372 27 Jul 2022 - 27 Jul 2022 QL EMPLOYEES PROVIDENT FUND BOARD [SSH] -343 156,041 6.412 10 Aug 2022 - 02 Aug 2022 RHBBANK EMPLOYEES PROVIDENT FUND BOARD [SSH] 1,785,522 42.391 10 Aug 2022					-	11.341
02 Aug 2022 - 02 Aug 2022 PWROOT DATO' HOW SAY SWEE [SSH] 50 80,232 19.277 02 Aug 2022 - 02 Aug 2022 PWROOT DATO' HOW SAY SWEE [DIR/CEO] 50 80,232 19.277 02 Aug 2022 - 02 Aug 2022 QL EMPLOYEES PROVIDENT FUND BOARD [SSH] 200 154,668 6.355 01 Aug 2022 - 01 Aug 2022 QL EMPLOYEES PROVIDENT FUND BOARD [SSH] 299 154,468 6.347 29 Jul 2022 - 29 Jul 2022 QL EMPLOYEES PROVIDENT FUND BOARD [SSH] -912 154,169 6.335 28 Jul 2022 - 28 Jul 2022 QL EMPLOYEES PROVIDENT FUND BOARD [SSH] -959 155,081 6.372 27 Jul 2022 - 27 Jul 2022 QL EMPLOYEES PROVIDENT FUND BOARD [SSH] -343 156,041 6.412 02 Aug 2022 - 02 Aug 2022 RHBBANK EMPLOYEES PROVIDENT FUND BOARD [SSH] 1,275 1,785,522 42.391 01 Aug 2022 - 01 Aug 2022 RHBBANK EMPLOYEES PROVIDENT FUND BOARD [SSH] -1,169 1,784,427 42.36 02 Aug 2022 - 02 Aug 2022 RHBBANK EMPLOYEES PROVIDENT FUND BOARD [SSH] -1,000 223,391 <t< td=""><td></td><td>PWROOT</td><td></td><td></td><td></td><td>19.279</td></t<>		PWROOT				19.279
02 Aug 2022 - 02 Aug 2022 PWROOT DATO' HOW SAY SWEE [DIR/CEO] 50 80,232 19.277 02 Aug 2022 - 02 Aug 2022 QL EMPLOYEES PROVIDENT FUND BOARD [SSH] 200 154,668 6.355 01 Aug 2022 - 01 Aug 2022 QL EMPLOYEES PROVIDENT FUND BOARD [SSH] 299 154,468 6.347 29 Jul 2022 - 29 Jul 2022 QL EMPLOYEES PROVIDENT FUND BOARD [SSH] -912 154,169 6.335 28 Jul 2022 - 28 Jul 2022 QL EMPLOYEES PROVIDENT FUND BOARD [SSH] -959 155,081 6.372 27 Jul 2022 - 27 Jul 2022 QL EMPLOYEES PROVIDENT FUND BOARD [SSH] -343 156,041 6.412 02 Aug 2022 - 02 Aug 2022 RHBBANK EMPLOYEES PROVIDENT FUND BOARD [SSH] 1,275 1,785,522 42.391 01 Aug 2022 - 01 Aug 2022 RHBBANK EMPLOYEES PROVIDENT FUND BOARD [SSH] -1,169 1,784,247 42.36 02 Aug 2022 - 02 Aug 2022 RHBBANK EMPLOYEES PROVIDENT FUND BOARD [SSH] -1,000 223,391 5.304 29 Jul 2022 - 02 Aug 2022 RHBBANK KUMPULAN WANG PERSARAN (DIPERBADANKAN) [SSH] -1,000 <t< td=""><td>03 Aug 2022 - 03 Aug 2022</td><td>PWROOT</td><td>DATO' HOW SAY SWEE [DIR/CEO]</td><td>12</td><td>80,244</td><td>19.279</td></t<>	03 Aug 2022 - 03 Aug 2022	PWROOT	DATO' HOW SAY SWEE [DIR/CEO]	12	80,244	19.279
02 Aug 2022 - 02 Aug 2022 QL EMPLOYEES PROVIDENT FUND BOARD [SSH] 200 154,668 6.355 01 Aug 2022 - 01 Aug 2022 QL EMPLOYEES PROVIDENT FUND BOARD [SSH] 299 154,468 6.347 29 Jul 2022 - 29 Jul 2022 QL EMPLOYEES PROVIDENT FUND BOARD [SSH] -912 154,169 6.335 28 Jul 2022 - 28 Jul 2022 QL EMPLOYEES PROVIDENT FUND BOARD [SSH] -959 155,081 6.372 27 Jul 2022 - 27 Jul 2022 QL EMPLOYEES PROVIDENT FUND BOARD [SSH] -343 156,041 6.412 02 Aug 2022 - 02 Aug 2022 RHBBANK EMPLOYEES PROVIDENT FUND BOARD [SSH] 1,275 1,785,522 42.391 01 Aug 2022 - 01 Aug 2022 RHBBANK EMPLOYEES PROVIDENT FUND BOARD [SSH] -1,169 1,784,4247 42.36 29 Jul 2022 - 02 Aug 2022 RHBBANK KUMPULAN WANG PERSARAAN (DIPERBADANKAN) [SSH] -1,000 223,391 5.304 29 Jul 2022 - 01 Aug 2022 RHBBANK EMPLOYEES PROVIDENT FUND BOARD [SSH] -1,500 1,785,417 42.388 01 Aug 2022 - 01 Aug 2022 RHBBANK KUMPULAN WANG PERSARAAN (DIPERBADANKAN) [SSH]	02 Aug 2022 - 02 Aug 2022	PWROOT	DATO' HOW SAY SWEE [SSH]	50	80,232	19.277
01 Aug 2022 - 01 Aug 2022 QL EMPLOYEES PROVIDENT FUND BOARD [SSH] 299 154,468 6.347 29 Jul 2022 - 29 Jul 2022 QL EMPLOYEES PROVIDENT FUND BOARD [SSH] -912 154,169 6.335 28 Jul 2022 - 28 Jul 2022 QL EMPLOYEES PROVIDENT FUND BOARD [SSH] -959 155,081 6.372 27 Jul 2022 - 27 Jul 2022 QL EMPLOYEES PROVIDENT FUND BOARD [SSH] -343 156,041 6.412 20 Aug 2022 - 02 Aug 2022 RHBBANK EMPLOYEES PROVIDENT FUND BOARD [SSH] 1,275 1,785,522 42.391 01 Aug 2022 - 01 Aug 2022 RHBBANK EMPLOYEES PROVIDENT FUND BOARD [SSH] -1,169 1,784,447 42.36 02 Aug 2022 - 02 Aug 2022 RHBBANK KUMPULAN WANG PERSARAAN (DIPERBADANKAN) [SSH] -1,000 223,391 5.304 29 Jul 2022 - 29 Jul 2022 RHBBANK EMPLOYEES PROVIDENT FUND BOARD [SSH] -1,500 1,785,417 42.388 01 Aug 2022 - 01 Aug 2022 RHBBANK KUMPULAN WANG PERSARAAN (DIPERBADANKAN) [SSH] -1,000 224,391 5.327 28 Jul 2022 - 28 Jul 2022 RHBBANK KUMPULAN WANG PERSARAAN (DIPERBADANKAN) [S	02 Aug 2022 - 02 Aug 2022	PWROOT	DATO' HOW SAY SWEE [DIR/CEO]	50	80,232	19.277
29 Jul 2022 - 29 Jul 2022 QL EMPLOYEES PROVIDENT FUND BOARD [SSH] -912 154,169 6.335 28 Jul 2022 - 28 Jul 2022 QL EMPLOYEES PROVIDENT FUND BOARD [SSH] -959 155,081 6.372 27 Jul 2022 - 27 Jul 2022 QL EMPLOYEES PROVIDENT FUND BOARD [SSH] -343 156,041 6.412 02 Aug 2022 - 02 Aug 2022 RHBBANK EMPLOYEES PROVIDENT FUND BOARD [SSH] 1,275 1,785,522 42.391 01 Aug 2022 - 01 Aug 2022 RHBBANK EMPLOYEES PROVIDENT FUND BOARD [SSH] -1,169 1,784,427 42.36 02 Aug 2022 - 02 Aug 2022 RHBBANK KUMPULAN WANG PERSARAAN (DIPERBADANKAN) [SSH] -1,000 223,391 5.304 29 Jul 2022 - 29 Jul 2022 RHBBANK EMPLOYEES PROVIDENT FUND BOARD [SSH] -1,500 1,785,417 42.388 01 Aug 2022 - 01 Aug 2022 RHBBANK KUMPULAN WANG PERSARAAN (DIPERBADANKAN) [SSH] -1,000 224,391 5.327 28 Jul 2022 - 28 Jul 2022 RHBBANK EMPLOYEES PROVIDENT FUND BOARD [SSH] -1,500 1,786,917 42.424 27 Jul 2022 - 27 Jul 2022 RHBBANK EMPLOYEES PROVIDENT FUND BOARD	02 Aug 2022 - 02 Aug 2022	QL	EMPLOYEES PROVIDENT FUND BOARD [SSH]	200	154,668	6.355
28 Jul 2022 - 28 Jul 2022 QL EMPLOYEES PROVIDENT FUND BOARD [SSH] -959 155,081 6.372 27 Jul 2022 - 27 Jul 2022 QL EMPLOYEES PROVIDENT FUND BOARD [SSH] -343 156,041 6.412 02 Aug 2022 - 02 Aug 2022 RHBBANK EMPLOYEES PROVIDENT FUND BOARD [SSH] 1,275 1,785,522 42.391 01 Aug 2022 - 01 Aug 2022 RHBBANK EMPLOYEES PROVIDENT FUND BOARD [SSH] -1,169 1,784,247 42.36 02 Aug 2022 - 02 Aug 2022 RHBBANK KUMPULAN WANG PERSARAAN (DIPERBADANKAN) [SSH] -1,000 223,391 5.304 29 Jul 2022 - 29 Jul 2022 RHBBANK EMPLOYEES PROVIDENT FUND BOARD [SSH] -1,500 1,785,417 42.388 01 Aug 2022 - 01 Aug 2022 RHBBANK KUMPULAN WANG PERSARAAN (DIPERBADANKAN) [SSH] -1,000 224,391 5.327 28 Jul 2022 - 28 Jul 2022 RHBBANK EMPLOYEES PROVIDENT FUND BOARD [SSH] -1,500 1,786,917 42.424 27 Jul 2022 - 27 Jul 2022 RHBBANK EMPLOYEES PROVIDENT FUND BOARD [SSH] -1,500 1,786,417 42.456					154,468	6.347
27 Jul 2022 - 27 Jul 2022 QL EMPLOYEES PROVIDENT FUND BOARD [SSH] -343 156,041 6.412 02 Aug 2022 - 02 Aug 2022 RHBBANK EMPLOYEES PROVIDENT FUND BOARD [SSH] 1,275 1,785,522 42.391 01 Aug 2022 - 01 Aug 2022 RHBBANK EMPLOYEES PROVIDENT FUND BOARD [SSH] -1,169 1,784,247 42.36 02 Aug 2022 - 02 Aug 2022 RHBBANK KUMPULAN WANG PERSARAAN (DIPERBADANKAN) [SSH] -1,000 223,391 5.304 29 Jul 2022 - 29 Jul 2022 RHBBANK EMPLOYEES PROVIDENT FUND BOARD [SSH] -1,500 1,785,417 42.388 01 Aug 2022 - 28 Jul 2022 RHBBANK KUMPULAN WANG PERSARAAN (DIPERBADANKAN) [SSH] -1,000 224,391 5.327 28 Jul 2022 - 28 Jul 2022 RHBBANK EMPLOYEES PROVIDENT FUND BOARD [SSH] -1,500 1,786,917 42.424 27 Jul 2022 - 27 Jul 2022 RHBBANK EMPLOYEES PROVIDENT FUND BOARD [SSH] -1,500 1,788,417 42.456						
02 Aug 2022 - 02 Aug 2022 RHBBANK EMPLOYEES PROVIDENT FUND BOARD [SSH] 1,275 1,785,522 42.391 01 Aug 2022 - 01 Aug 2022 RHBBANK EMPLOYEES PROVIDENT FUND BOARD [SSH] -1,169 1,784,247 42.36 02 Aug 2022 - 02 Aug 2022 RHBBANK KUMPULAN WANG PERSARAAN (DIPERBADANKAN) [SSH] -1,000 223,391 5.304 29 Jul 2022 - 29 Jul 2022 RHBBANK EMPLOYEES PROVIDENT FUND BOARD [SSH] -1,500 1,785,417 42.388 01 Aug 2022 - 01 Aug 2022 RHBBANK KUMPULAN WANG PERSARAAN (DIPERBADANKAN) [SSH] -1,000 224,391 5.327 28 Jul 2022 - 28 Jul 2022 RHBBANK EMPLOYEES PROVIDENT FUND BOARD [SSH] -1,500 1,786,917 42.424 27 Jul 2022 - 27 Jul 2022 RHBBANK EMPLOYEES PROVIDENT FUND BOARD [SSH] -1,500 1,788,417 42.456						
01 Aug 2022 - 01 Aug 2022 RHBBANK EMPLOYEES PROVIDENT FUND BOARD [SSH] -1,169 1,784,247 42.36 02 Aug 2022 - 02 Aug 2022 RHBBANK KUMPULAN WANG PERSARAAN (DIPERBADANKAN) [SSH] -1,000 223,391 5.304 29 Jul 2022 - 29 Jul 2022 RHBBANK EMPLOYEES PROVIDENT FUND BOARD [SSH] -1,500 1,785,417 42.388 01 Aug 2022 - 01 Aug 2022 RHBBANK KUMPULAN WANG PERSARAAN (DIPERBADANKAN) [SSH] -1,000 224,391 5.327 28 Jul 2022 - 28 Jul 2022 RHBBANK EMPLOYEES PROVIDENT FUND BOARD [SSH] -1,500 1,786,917 42.424 27 Jul 2022 - 27 Jul 2022 RHBBANK EMPLOYEES PROVIDENT FUND BOARD [SSH] -1,500 1,788,417 42.459		-			-	
02 Aug 2022 - 02 Aug 2022 RHBBANK KUMPULAN WANG PERSARAAN (DIPERBADANKAN) [SSH] -1,000 223,391 5.304 29 Jul 2022 - 29 Jul 2022 RHBBANK EMPLOYEES PROVIDENT FUND BOARD [SSH] -1,500 1,785,417 42.388 01 Aug 2022 - 01 Aug 2022 RHBBANK KUMPULAN WANG PERSARAAN (DIPERBADANKAN) [SSH] -1,000 224,391 5.327 28 Jul 2022 - 28 Jul 2022 RHBBANK EMPLOYEES PROVIDENT FUND BOARD [SSH] -1,500 1,786,917 42.424 27 Jul 2022 - 27 Jul 2022 RHBBANK EMPLOYEES PROVIDENT FUND BOARD [SSH] -1,500 1,788,417 42.459	•					
29 Jul 2022 - 29 Jul 2022 RHBBANK EMPLOYEES PROVIDENT FUND BOARD [SSH] -1,500 1,785,417 42.388 01 Aug 2022 - 01 Aug 2022 RHBBANK KUMPULAN WANG PERSARAAN (DIPERBADANKAN) [SSH] -1,000 224,391 5.327 28 Jul 2022 - 28 Jul 2022 RHBBANK EMPLOYEES PROVIDENT FUND BOARD [SSH] -1,500 1,786,917 42.424 27 Jul 2022 - 27 Jul 2022 RHBBANK EMPLOYEES PROVIDENT FUND BOARD [SSH] -1,500 1,788,417 42.459				-		
01 Aug 2022 - 01 Aug 2022 RHBBANK KUMPULAN WANG PERSARAAN (DIPERBADANKAN) [SSH] -1,000 224,391 5.327 28 Jul 2022 - 28 Jul 2022 RHBBANK EMPLOYEES PROVIDENT FUND BOARD [SSH] -1,500 1,786,917 42.424 27 Jul 2022 - 27 Jul 2022 RHBBANK EMPLOYEES PROVIDENT FUND BOARD [SSH] -1,500 1,788,417 42.459						42.388
28 Jul 2022 - 28 Jul 2022 RHBBANK EMPLOYEES PROVIDENT FUND BOARD [SSH] -1,500 1,786,917 42.424 27 Jul 2022 - 27 Jul 2022 RHBBANK EMPLOYEES PROVIDENT FUND BOARD [SSH] -1,500 1,788,417 42.459						
27 Jul 2022 - 27 Jul 2022 RHBBANK EMPLOYEES PROVIDENT FUND BOARD [SSH] -1,500 1,788,417 42.459						42.424
03 Aug 2022 - 03 Aug 2022 RL MR THIEN CHIET CHAI [DIR/CEO] 400 98,605 33.95	27 Jul 2022 - 27 Jul 2022	RHBBANK	EMPLOYEES PROVIDENT FUND BOARD [SSH]	-1,500		42.459
	03 Aug 2022 - 03 Aug 2022	RL	MR THIEN CHIET CHAI [DIR/CEO]	400	98,605	33.95
03 Aug 2022 - 03 Aug 2022 RL MR THIEN CHIET CHAI [SSH] 400 98,605 33.95	03 Aug 2022 - 03 Aug 2022	RL	MR THIEN CHIET CHAI [SSH]	400	98,605	33.95
03 Aug 2022 - 03 Aug 2022 RL DATO' WAN HASSAN BIN MOHD JAMIL [DIR/CEO] 400 90,694 31.226	03 Aug 2022 - 03 Aug 2022	RL	DATO' WAN HASSAN BIN MOHD JAMIL [DIR/CEO]	400	90,694	31.226

INSIDER ACTIVITY

FRIDAY AUG 12, 2022 **Invest** | 41

Notice Period is 31 July 2022 - 06 August 2022								
Effective Change Date	Stock Name	Buyer/ Seller Name [Classification]	Bought / (Sold) ['000]	No. of Shares After Trade ['000]				
			Total	Total	% Held			
03 Aug 2022 - 03 Aug 2022	RL	DATO' WAN HASSAN BIN MOHD JAMIL [SSH]	400	90,694	31.226			
03 Aug 2022 - 03 Aug 2022	RL	ENCIK MAD HAIMI BIN ABU HASSAN [SSH]		83,726	28.827			
03 Aug 2022 - 03 Aug 2022	RL	RESERVOIR LINK HOLDINGS SDN BHD [SSH]		81,100	27.923			
02 Aug 2022 - 02 Aug 2022	RL	MR THIEN CHIET CHAI [DIR/CEO]		98,205	33.812			
02 Aug 2022 - 02 Aug 2022 02 Aug 2022 - 02 Aug 2022	RL RL	MR THIEN CHIET CHAI [SSH] 5 DATO' WAN HASSAN BIN MOHD JAMIL [DIR/CEO] 5		98,205	33.812			
02 Aug 2022 - 02 Aug 2022	RL	DATO' WAN HASSAN BIN MOHD JAMIL [SH]	500	90,294	31.088			
02 Aug 2022 - 02 Aug 2022	RL	MR MAD HAIMI BIN ABU HASSAN [SSH]	500	83,326	28.689			
02 Aug 2022 - 02 Aug 2022	RL	RESERVOIR LINK HOLDINGS SDN BHD [SSH]	500	80,700	27.785			
03 Aug 2022 - 03 Aug 2022	SAPIND	MR KOH KOK HOOI [SSH]	1	5,181	7.119			
02 Aug 2022 - 02 Aug 2022	SAPIND	MR KOH KOK HOOI [SSH]	1	5,180	7.117			
01 Aug 2022 - 01 Aug 2022	SAPIND	MR KOH KOK HOOI [SSH]	10	5,179	7.116			
03 Aug 2022 - 03 Aug 2022 29 Jul 2022 - 29 Jul 2022	SAPNRG SAPNRG	DATUK MOHD ANUAR BIN TAIB [DIR/CEO] AMANAHRAYA TRUSTEES BERHAD - AMANAH SAHAM	1,000	2,200	0.014 30.076			
		BUMIPUTERA [SSH]		4,805,896				
28 Jul 2022 - 28 Jul 2022	SAPNRG	AMANAHRAYA TRUSTEES BERHAD - AMANAH SAHAM BUMIPUTERA [SSH]	90,800	4,705,896	29.45			
02 Aug 2022 - 04 Aug 2022	SCIENTX	MR LIM PENG JIN [DIR/CEO]	144	884,703	57.04			
02 Aug 2022 - 04 Aug 2022 02 Aug 2022 - 04 Aug 2022	SCIENTX	MR LIM PENG JIN [SSH] MR LIM PENG CHEONG [DIR/CEO]	144	884,611 838,379	57.034 54.054			
02 Aug 2022 - 04 Aug 2022 02 Aug 2022 - 04 Aug 2022	SCIENTX	MR LIM PENG CHEONG [DIR/CEO] MR LIM PENG CHEONG [SSH]	144	838,379	53.666			
01 Aug 2022 - 04 Aug 2022	SEDANIA	DATUK SERI MOHAMED FAROZ BIN MOHAMED JAKEL [SSH]	-19,857	26,616	7.663			
02 Aug 2022 - 02 Aug 2022	SIME	EMPLOYEES PROVIDENT FUND BOARD [SSH]	2,795	655,472	9.625			
01 Aug 2022 - 01 Aug 2022	SIME	EMPLOYEES PROVIDENT FUND BOARD [SSH]	3,000	652,677	9.584			
29 Jul 2022 - 29 Jul 2022	SIME	EMPLOYEES PROVIDENT FUND BOARD [SSH]	2,549	649,677	9.54			
28 Jul 2022 - 28 Jul 2022	SIME	EMPLOYEES PROVIDENT FUND BOARD [SSH]	5,164	647,128	9.503			
27 Jul 2022 - 27 Jul 2022	SIME	EMPLOYEES PROVIDENT FUND BOARD [SSH]	3,000	641,964	9.427			
03 Aug 2022 - 03 Aug 2022	SIMEPLT	KUMPULAN WANG PERSARAAN (DIPERBADANKAN) [SSH]	-150 629	456,979	6.608 13.504			
29 Jul 2022 - 29 Jul 2022 02 Aug 2022 - 02 Aug 2022	SIMEPLT	EMPLOYEES PROVIDENT FUND BOARD [SSH] KUMPULAN WANG PERSARAAN (DIPERBADANKAN) [SSH]	-170	933,934 457,129	6.61			
01 Aug 2022 - 01 Aug 2022	SIMEPLT	KUMPULAN WANG PERSARAAN (DIPERBADANKAN) [SSH]	-209	457,299	6.612			
29 Jul 2022 - 29 Jul 2022	SIMEPLT	KUMPULAN WANG PERSARAAN (DIPERBADANKAN) [SSH]	-171	457,508	6.615			
02 Aug 2022 - 02 Aug 2022	SKPRES	EMPLOYEES PROVIDENT FUND BOARD [SSH]	54	84,381	5.401			
01 Aug 2022 - 01 Aug 2022	SKPRES	EMPLOYEES PROVIDENT FUND BOARD [SSH]	364	84,328	5.397			
29 Jul 2022 - 29 Jul 2022	SKPRES	EMPLOYEES PROVIDENT FUND BOARD [SSH]	425	83,964	5.374			
28 Jul 2022 - 28 Jul 2022	SKPRES	EMPLOYEES PROVIDENT FUND BOARD [SSH]	624	83,538	5.347			
29 Jul 2022 - 29 Jul 2022 01 Aug 2022 - 01 Aug 2022	SKPRES	EMPLOYEES PROVIDENT FUND BOARD [SSH] KUMPULAN WANG PERSARAAN (DIPERBADANKAN) [SSH]	-149	83,964 138,561	5.374 8.869			
28 Jul 2022 - 28 Jul 2022	SKPRES	EMPLOYEES PROVIDENT FUND BOARD [SSH]	624	83,539	5.347			
29 Jul 2022 - 29 Jul 2022	SKPRES	KUMPULAN WANG PERSARAAN (DIPERBADANKAN) [SSH]	-386	138,710	8.878			
28 Jul 2022 - 28 Jul 2022	SPRITZER	DATO' LIM A HENG @ LIM KOK CHEONG [DIR/CEO]	220	106,233	50.594			
28 Jul 2022 - 28 Jul 2022	SPRITZER	DATIN CHUA SHOK TIM @ CHUA SIOK HOON [SSH]	220	106,233	50.595			
28 Jul 2022 - 28 Jul 2022	SPRITZER	DATO' LIM A HENG @ LIM KOK CHEONG DPMP JSM JP [SSH]	-354	106,233	50.594			
02 Aug 2022 - 02 Aug 2022	SPSETIA	KUMPULAN WANG PERSARAAN (DIPERBADANKAN) [SSH]		392,248	9.624			
27 Jul 2022 - 27 Jul 2022 01 Aug 2022 - 01 Aug 2022	SPSETIA SPTOTO	EMPLOYEES PROVIDENT FUND BOARD [SSH] BERJAYA GROUP BERHAD [SSH]	-3,000 -4,800	241,647 615,462	5.929 45.951			
29 Jul 2022 - 29 Jul 2022	SRIDGE	MR CHEANG SOON SIANG [SSH]	530	14,494	7.39			
29 Jul 2022 - 29 Jul 2022	SRIDGE	SAPPHIRE PAVILION LIMITED [SSH]	-530	13,675	6.973			
27 Jul 2022 - 29 Jul 2022	STRAITS	RITHAUDDIN HUSSEIN JAMALATIFF BIN JAMALUDDIN [SSH]	208	70,389	7.726			
03 Aug 2022 - 04 Aug 2022	SUCCESS	FMR LLC [SSH]	-261	17,198	7.506			
03 Aug 2022 - 04 Aug 2022	SUCCESS	ABIGAIL P. JOHNSON [SSH]	-261	17,198	7.506			
02 Aug 2022 - 02 Aug 2022	SUNREIT	EMPLOYEES PROVIDENT FUND BOARD [SSH]	300	521,049	15.21			
02 Aug 2022 - 02 Aug 2022 28 Jul 2022 - 28 Jul 2022	SUNWAY	EMPLOYEES PROVIDENT FUND BOARD [SSH] EMPLOYEES PROVIDENT FUND BOARD [SSH]	138	407,994	8.35 8.34			
02 Aug 2022 - 02 Aug 2022	TAKAFUL	EMPLOYEES PROVIDENT FUND BOARD [SSH]	101	97,389	11.631			
01 Aug 2022 - 01 Aug 2022	TAKAFUL	EMPLOYEES PROVIDENT FUND BOARD [SSH]	300	97,288	11.619			
29 Jul 2022 - 29 Jul 2022	TAKAFUL	EMPLOYEES PROVIDENT FUND BOARD [SSH]	73	96,988	11.583			
28 Jul 2022 - 28 Jul 2022	TAKAFUL	EMPLOYEES PROVIDENT FUND BOARD [SSH]	500	96,915	11.575			
27 Jul 2022 - 27 Jul 2022	TAKAFUL	EMPLOYEES PROVIDENT FUND BOARD [SSH]	500	96,415	11.515			
28 Jul 2022 - 28 Jul 2022	TCHONG	DATO' TAN HENG CHEW [DIR/CEO]	1,000	322,918	49.518			
28 Jul 2022 - 28 Jul 2022	TCHONG	DATO' TAN HENG CHEW [SSH]	1,000	307,337	47.129			
04 Aug 2022 - 04 Aug 2022	TIMECOM	KUMPULAN WANG PERSARAAN (DIPERBADANKAN) ("KWAP") [SSH]	500	98,209	5.347			
01 Aug 2022 - 01 Aug 2022	TIMECOM	EMPLOYEES PROVIDENT FUND BOARD [SSH]	-576	191,331	10.418			
29 Jul 2022 - 29 Jul 2022	TIMECOM	EMPLOYEES PROVIDENT FUND BOARD [SSH]	-448	191,907	10.449			
28 Jul 2022 - 28 Jul 2022	TIMECOM	EMPLOYEES PROVIDENT FUND BOARD [SSH]	-455	192,356	10.474			
02 Aug 2022 - 02 Aug 2022	TM	EMPLOYEE PROVIDENT FUND BOARD (EPF BOARD) [SSH]	911	720,027	19.01			
03 Aug 2022 - 03 Aug 2022 01 Aug 2022 - 01 Aug 2022	TM	KUMPULAN WANG PERSARAAN (DIPERBADANKAN) [SSH] EMPLOYEE PROVIDENT FUND BOARD (EPF BOARD) [SSH]	533	399,214 719,115	10.539			
01 Aug 2022 - 01 Aug 2022 02 Aug 2022 - 02 Aug 2022	TM	KUMPULAN WANG PERSARAAN (DIPERBADANKAN) [SSH]	-105	399,157	10.538			
29 Jul 2022 - 29 Jul 2022	TM	EMPLOYEE PROVIDENT FUND BOARD (EPF BOARD) [SSH]	257	718,582	18.972			
28 Jul 2022 - 28 Jul 2022	ТМ	EMPLOYEE PROVIDENT FUND BOARD (EPF BOARD) [SSH]	1,137	718,325	19.035			
29 Jul 2022 - 29 Jul 2022	ТМ	KUMPULAN WANG PERSARAAN (DIPERBADANKAN) [SSH]	95	399,263	10.541			

Notice Period is 31 July 2022 - 06 August 2022								
Effective Change Date	Stock Name	Buyer/ Seller Name [Classification]	Bought / (Sold) ['000]	No. of Shares After Trade ['000]				
			Total	Total	% Held			
04 Aug 2022 - 04 Aug 2022	TOPGLOV	DATO' LEE KIM MEOW [DIR/CEO]	130	3,032	0.037			
29 Jul 2022 - 29 Jul 2022	TOPGLOV	TAN SRI DR LIM WEE CHAI [DIR/CEO]	1,815	7,248	0.09			
29 Jul 2022 - 29 Jul 2022 03 Aug 2022 - 03 Aug 2022	TOPGLOV	MR LIM HOOI SIN [DIR/CEO] 1 TAN SRI DATO' TAN CHEE SING [DIR/CEO] 2		6,960 1,125,451	0.087 57.176			
03 Aug 2022 - 03 Aug 2022	TROP	TAN SRI DATO' TAN CHEE SING [SSH] 2		1,123,861	57.095			
03 Aug 2022 - 03 Aug 2022	TROP	T SHARES 1 SDN BHD [SSH] 2		211,435	10.742			
05 Aug 2022 - 05 Aug 2022	TSH	TAN AIK PEN [DIR/CEO] 5		288,649	20.914			
04 Aug 2022 - 04 Aug 2022	TSH	TAN AIK PEN [SSH] 56		288,149	20.878			
04 Aug 2022 - 04 Aug 2022	TSH	TAN AIK PEN [DIR/CEO] 5		288,149	20.878			
03 Aug 2022 - 03 Aug 2022	TSH	TAN AIK PEN [SSH]	500	287,649	20.842			
03 Aug 2022 - 03 Aug 2022	TSH	TAN AIK PEN [CIR]	500	287,649	20.842			
02 Aug 2022 - 02 Aug 2022 02 Aug 2022 - 02 Aug 2022	TSH	TAN AIK PEN [SSH] TAN AIK PEN [DIR/CEO]	500	287,149	20.805			
01 Aug 2022 - 01 Aug 2022	TSH	TAN AIK PEN [SSH]	500	286,649	20.769			
01 Aug 2022 - 01 Aug 2022	TSH	TAN AIK PEN [DIR/CEO]	500	286,649	20.769			
29 Jul 2022 - 29 Jul 2022	TSH	TAN AIK PEN [SSH]	500	286,149	20.733			
05 Aug 2022 - 05 Aug 2022	TWL	DATIN SEK CHIAN NEE [SSH]	21,245	1,031,860	27.663			
05 Aug 2022 - 05 Aug 2022	TWL	MISS TAN LEE CHIN [SSH]	21,245	1,031,860	27.662			
05 Aug 2022 - 05 Aug 2022	TWL	DATIN SEK CHIAN NEE [DIR/CEO]	21,245	1,031,860	27.663			
05 Aug 2022 - 05 Aug 2022	TWL	DATO' TAN WEI LIAN [SSH]	21,245	1,031,860	27.663			
05 Aug 2022 - 05 Aug 2022	TWL	MISS TAN LEE CHIN [DIR/CEO]	21,245	1,031,860	27.662			
05 Aug 2022 - 05 Aug 2022	TWL	DATO' TAN WEI LIAN [DIR/CEO]	21,245	1,031,860	27.663			
05 Aug 2022 - 05 Aug 2022 01 Aug 2022 - 01 Aug 2022	TWL	TWL CAPITAL BERHAD [SSH] DATO' SRI TEE LIP SIN [DIR/CEO]	21,245	1,031,860 49,024	27.663			
01 Aug 2022 - 01 Aug 2022	UMCCA	MR TEE CHENG HUA [DIR/CEO]	12	43,262	20.624			
28 Jul 2022 - 29 Jul 2022	UMCCA	DATO' SRI TEE LIP SIN [DIR/CEO]	19	49,011	23.365			
28 Jul 2022 - 29 Jul 2022	UMCCA	MR TEE CHENG HUA [DIR/CEO]	19	43,249	20.618			
03 Aug 2022 - 03 Aug 2022	UNIQUE	MR LIEW SEN HOI [DIR/CEO]	71,108	278,229	69.557			
03 Aug 2022 - 03 Aug 2022	UNIQUE	MR LIEW SEN HOI [SSH]	18,208	270,208	67.552			
03 Aug 2022 - 03 Aug 2022	UNIQUE	UNIQUE GO SDN. BHD. (FORMERLY KNOWN AS UNIQUE FIRE GROUP SDN. BHD.) [SSH]	252,000	252,000	63			
03 Aug 2022 - 03 Aug 2022	UNIQUE	DATO' LIEW KANG LEONG (MARCUS) [DIR/CEO]	27,658	4,010	1.003			
03 Aug 2022 - 03 Aug 2022 03 Aug 2022 - 03 Aug 2022	UNIQUE	MR LIEW KANG YEE (RYAN) [DIR/CEO]	27,658 250	4,010 250	0.063			
03 Aug 2022 - 03 Aug 2022	UNIQUE	PUAN SELMA ENOLIL BINTI MUSTAPHA KHALIL [DIR/CEO] MR IR. TEE KIAM HONG [DIR/CEO]	250	250	0.063			
03 Aug 2022 - 03 Aug 2022	UNIQUE	MISS ANDREA HUONG JIA MEI [DIR/CEO]	250	250	0.063			
03 Aug 2022 - 03 Aug 2022	UNIQUE	MISS OLIVIA LIM [DIR/CEO]	100	100	0.025			
21 Jul 2022 - 21 Jul 2022	UOADEV	MR KONG CHONG SOON @ CHI SUIM [SSH]	77,258	1,741,504	72.338			
21 Jul 2022 - 21 Jul 2022	UOADEV	MR KONG CHONG SOON @ CHI SUIM [DIR/CEO]	77,258	1,741,504	72.338			
21 Jul 2022 - 21 Jul 2022	UOADEV	TRANSMETRO SDN. BHD. [SSH]	77,243	1,741,238	72.327			
21 Jul 2022 - 21 Jul 2022	UOADEV	KONG PAK LIM [DIR/CEO]	77,243	1,741,238	72.327			
21 Jul 2022 - 21 Jul 2022	UOADEV	GRIYAJAYA SDN. BHD. [SSH]	77,243	1,741,238	72.327			
21 Jul 2022 - 21 Jul 2022	UOADEV	MR KONG PAK LIM [SSH]	77,243	1,741,238	72.327			
21 Jul 2022 - 21 Jul 2022	UOADEV	UNITED OVERSEAS AUSTRALIA LTD. [SSH]	77,243	1,741,238	72.327			
21 Jul 2022 - 21 Jul 2022	UOADEV	UOA HOLDINGS SDN. BHD. [SSH]	76,987	1,736,813	72.143			
21 Jul 2022 - 21 Jul 2022 27 Jul 2022 - 27 Jul 2022	UOADEV	MR KONG SZE CHOON [DIR/CEO] EMPLOYEES PROVIDENT FUND BOARD [SSH]	10	166 38,683	9.326			
02 Aug 2022 - 02 Aug 2022	UWC	EMPLOYEES PROVIDENT FUND BOARD [SSH] EMPLOYEES PROVIDENT FUND BOARD [SSH]	-192	77,389	7.027			
28 Jul 2022 - 28 Jul 2022	UWC	EMPLOYEES PROVIDENT FUND BOARD [SSH]	212	77,461	7.033			
04 Aug 2022 - 04 Aug 2022	VS	KUMPULAN WANG PERSARAAAN [SSH]	1,600	334,436	8.734			
29 Jul 2022 - 29 Jul 2022	VS	EMPLOYEES PROVIDENT FUND BOARD [SSH]	2,523	194,369	5.076			
28 Jul 2022 - 28 Jul 2022	VS	EMPLOYEES PROVIDENT FUND BOARD [SSH]	1,306	191,846	5.01			
04 Aug 2022 - 04 Aug 2022	WIDAD	TAN SRI MUHAMMAD IKMAL OPAT BIN ABDULLAH [SSH]	15,104	1,438,391	52.257			
04 Aug 2022 - 04 Aug 2022	WIDAD	WIDAD BUSINESS GROUP SDN. BHD. [SSH]	15,104	1,276,719	46.384			
03 Aug 2022 - 03 Aug 2022	WIDAD	TAN SRI MUHAMMAD IKMAL OPAT BIN ABDULLAH [SSH]	32,438	1,423,287	51.709			
03 Aug 2022 - 03 Aug 2022	WIDAD	WIDAD BUSINESS GROUP SDN. BHD. [SSH]	32,438	1,261,615	45.835			
02 Aug 2022 - 02 Aug 2022	WIDAD	TAN SRI MUHAMMAD IKMAL OPAT BIN ABDULLAH [SSH]	-1,000	1,390,850	50.53			
01 Aug 2022 - 01 Aug 2022 03 Aug 2022 - 03 Aug 2022	WIDAD WIDAD-WA	TAN SRI MUHAMMAD IKMAL OPAT BIN ABDULLAH [SSH] DATO' MOHD RIZAL BIN MOHD JAAFAR [DIR/CEO]	-4,106 350	1,391,850 350	50.566 0.091			
03 Aug 2022 - 03 Aug 2022 02 Aug 2022 - 02 Aug 2022	WPRTS	EMPLOYEES PROVIDENT FUND BOARD [SSH]	1,000	275,044	8.066			
01 Aug 2022 - 01 Aug 2022	WPRTS	EMPLOYEES PROVIDENT FUND BOARD [SSH]	12	274,044	8.036			
29 Jul 2022 - 29 Jul 2022	WPRTS	EMPLOYEES PROVIDENT FUND BOARD [SSH]	438	274,032	8.036			
28 Jul 2022 - 28 Jul 2022	WPRTS	EMPLOYEES PROVIDENT FUND BOARD [SSH]	440	273,594	8.023			
27 Jul 2022 - 27 Jul 2022	WPRTS	EMPLOYEES PROVIDENT FUND BOARD [SSH]	500	273,154	8.01			
03 Aug 2022 - 03 Aug 2022	YINSON	MR LIM HAN WENG [DIR/CEO]	50	95,331	26.349			
03 Aug 2022 - 03 Aug 2022	YINSON	MADAM BAH KIM LIAN [DIR/CEO]	50	84,656	23.398			
02 Aug 2022 - 02 Aug 2022	YINSON	KUMPULAN WANG PERSARAAN (DIPERBADANKAN) [SSH]	-92	218,552	7.496			
02 Aug 2022 - 02 Aug 2022	YINSON	MR LIM HAN WENG [DIR/CEO]	600	95,281	26.335			
02 Aug 2022 - 02 Aug 2022	YINSON	MADAM BAH KIM LIAN [DIR/CEO]	600	84,606	23.384			
03 Aug 2022 - 03 Aug 2022 01 Aug 2022 - 01 Aug 2022	ZECON	DATUK HAJI ZAINAL ABIDIN BIN HAJI AHMAD [SSH] DATUK HAJI ZAINAL ABIDIN BIN HAJI AHMAD [DIR/CEO]	8	63,584	43.136 43.136			
01 Mug 2022 - 01 Mug 2022	ZECON	DATORTIAGE ABIDIN DIN HAGI ARMAD [DIR/GEO]	Ü	00,004	40.130			

Disclaimer: The Information in Insider Activity is extracted from www.shareinvestor.com/fundamental/insider_trades. The information on this page is provided as a service to readers. It does not constitute financial advice and/or any investment recommendations. We assume no liability for damages resulting from or arising out of the use of such information. Whilst every effort is made to ensure accuracy, the information presented is not the official record of shareholder fillings. Readers are advised to read the original fillings on the Bursa Malaysia website at www.bursamalaysia.com







Stock Markets Data At Your Fingertips

Powerful browser-based market analytics platform Access from anywhere

> click here to start your 9 Day free trial



HSS **ENGINEERS BERHAD**

HSS Engineers Berhad

(HSSEB) wishes to announce that a joint venture of HSS Integrated Sdn Bhd and HSS Engineering Sdn Bhd has accepted a Letter of Appointment from MRT Lingkaran Sdn Bhd to provide Project Management Consultancy Services for the "Projek Mass Rapid Transit Laluan 3: Laluan Lingkaran" (MRT3). The joint venture's role is to



manage the delivery of a fully designed, procured, constructed and integrated Project to MRT Lingkaran Sdn Bhd. Estimated project value at RM997,895,772 for an estimated project duration of 11 years.



KEJURUTERAAN ASASTERA BERHAD

KEJURUTERAAB ASASTERA BERHAD

The Board of Directors of Kejuruteraan Asastera Berhad (KAB) wishes to announce

that the Company had accepted a Letter of Intent awarded by Land Marker Sdn. Bhd. for the purpose of supplying, delivering, installation, testing and commissioning of Electrical Services Installation Work and Lightning Protection Earthing to the Luxury Condo Project of Bon Kiara development developed by Land Marker Sdn Bhd for a fixed price sum of RM16.7 million subject to the stipulations of the Sub-contract Documents, the Conditions of Nominated Sub-Contract, the Tender Drawings, Specifications, Contract Bills and other terms and conditions as hereinafter appearing.





KLCC REIT MANAGEMENT SDN BHD

The Board of KLCC REIT Management Sdn Bhd wishes to announce that a Second Interim Income Distribution of 7.01 sen per unit for financial year ending 31

December 2022 will be paid on 28 September 2022 to the holders of Stapled Securities whose names appear in the Record of Depositors of KLCC Real Estate Investment Trust (KLCC) on 1 September 2022.

Upcoming PO									
NAME OF COMPANY	OFFER OPENING	PERIOD CLOSING	ISSUE PRICE (Per Ordinary Share)	LISTING SOUGHT	DATE OF LISTING				
AGMO HOLDINGS				ACE					
BERHAD	1 Aug 2022	8 Aug 2022	RM0.26	MARKET	18 Aug 2022				
SNS NETWORK TECHNOLOGY BERHAD	27 July 2022	18 Aug 2022	RM0.25	ACE MARKET	2 Sep 2022				

Disclaimer:

ShareInvestor is a technology based company with a focus on Internet media and we have operations in Malaysia, Singapore and Thailand.

We are the market leader in providing a combination of market data, analysis and news on various platforms to traders and investors.

Our websites include <u>www.shareinvestor.com</u> and <u>www.bursastation.com</u>. More information about our products and services can be found at www.shareinvestorholdings.com

We're looking for Drupal Developers who will be in charge of front-end development and backend/module development. This role requires expertise in PHP, HTML, CSS, JS, and an eye for design aesthetics. The candidates should be familiar and have a passion working with content management systems.

Interested candidates are encouraged to apply with full resume, present and expected salary and a recent photograph. Please send these to hr.my@shareinvestor.com for processing. ShareInvestor regrets that only shortlisted candidates shall be notified.

Drupal Developers (2 vacancies)

Job Responsibilities:

- Active participation in all UI / UX decisions
- Contribute actively to the continuous development and maintenance of development projects
- Enhance Drupal development quality
- Provide solutions to issues and suggestions for improvements.
- Designing and implementing new features to the system
- Ensuring optimal performance

Required Skills:

- At least 3 years of Drupal Theming and Front-End Development experience
- Proficient in PHP, HTML5/XHTML, CSS, Javascript, jQuery, AJAX, XML, Json
- Good Diploma/Degree in Computer Science/Computer Engineering.
- Experience working with Drupal's main modules, such as CTools, Views, Rules, Webform, and so on
- Ability to create custom Drupal modules
- Strong troubleshooting skills to fix bugs

Benefits:

- Career & growth opportunities
- Interesting projects
- Medical Insurance
- Incentives

Ruby on Rails Developer (1 vacancy)

Job Responsibilities:

- Develop quality web-based software modules on schedule with a focus on Ruby and Ruby on Rails applications.
- Explore and utilize the latest web-based technologies.
- Document design specifications, logic concepts and module description.
- Maintain and enhance existing web-based applications.

Required Skills:

- Experience in web-based programming/scripting is essential. Candidate must be able to explain clearly technical aspects of his/her past experiences and projects.
- Passion for programming and desire to learn new languages like Go.
- Good Diploma/Degree in Computer Science/Computer Engineering.
- · Able to work well in a team and be able to follow documentation and coding standards.
- Knowledge in any of the following would be an added advantage
 - Ruby and Ruby on Rails Framework
 - Javascript and jQuery library
 - Go
 - Perl

Application Developer (C++/STL) (1 vacancy)

Job Responsibilities

- Deliver quality software modules on schedule.
- Document design specifications, conceptions, module description.
- Maintain and enhance existing applications.

Required Skills:

- Passion for programming and desire to learn.
- Good Diploma/Degree in Computer Science/Computer Engineering.
- Skills in C++ is essential.
- Experience with Visual Studio, networking stack and Golang would be an advantage.
- Proactive, resourceful and self-motivated with strong analytical skills.
- Good interpersonal, written and communication skills.
- Able to work with little supervision.

Graphic Designer (1 vacancy)

Job Responsibilities

- Conceptualise and create visual artwork for inhouse publications, promotional posters, web banners, social media posts, infographics, and other marketing collaterals
- Understand creative directions and objectives
- Experienced in desktop publishing
- Meticulous with housekeeping and good organisational skills to manage design assets

Required Skills

- Diploma / Degree in Advertising/Visual Communications, Graphic Design or equivalent
- Minimum 2 years of Designer experience
- Highly proficient with Adobe CC apps (Adobe InDesign, Illustrator, Photoshop, etc) and Microsoft Office software
- Proven experience in graphic design with a strong portfolio
- Video production and web design experience will be an advantage

Marketing **Executive** (1 vacancy)

Job Responsibilities

- Assist MarCom Manager in all marketing undertakings
- Coordinating with all relevant parties to ensure timely delivery of projects
- Manage social media assets and digital marketing campaigns
- Execution of online & on-ground events

Required Skills

- Graduate with Degree/Diploma in any Marketing disciplines.
- Minimum 1 year experience
- Excellent command of English and BM, both written and spoken.
- Familiar with digital platforms. (Google, Facebook, YouTube, LinkedIn, Instagram, WhatsApp and Telegram).

Interested candidates are encouraged to apply with full resume, present and expected salary and a recent photograph. Please send these to hr.my@shareinvestor.com for processing. ShareInvestor regrets that only shortlisted candidates shall be notified.