

All New ShareInvestor Mobile App



Charting | Market | Watchlist | News | Prices | Alerts Time & Sales | Key Statistics | More

Now available on





A Weekly e-Publication by SHAREINVESTOR.com



- 03 LEADERBOARD
- 05 SHARIAH HOT STOCKS
- 06 COMPANY SPOTLIGHT
- O8 SHARIAH MOMENTUM UP STOCKS
- 10 NON SHARIAH HOT STOCKS
- 12 UP TRENDING STOCKS

- 14 VALUE STOCKS
- 15 GROWTH STOCKS
- 16 DIVIDEND STOCKS
- 17 BROKERS' CALL
- 18 LONG COMPANIES
- 20 MARKET SENTIMENTS

- 25 REGIONAL MARKETS
- 26 FROM THE OBSERVER
- 30 INSIDER ACTIVITY
- 33 INVESTOR RELATIONS
- 38 CAREERS AT SHAREINVESTOR





Invest with Knowledge

CORPORATE

Managing Director (Malaysia) & Publisher **Edward Stanislaus**

edward@shareinvestor.com

SALES & MARKETING

Director

Elizabeth Tan

elizabeth.tan@shareinvestor.com

Online IR, Ads & Sponsorship Sales Manager

Letticia Wong

letticia.wong@shareinvestor.com

Sharon Lee

sharon.lee@shareinvestor.com

MARKET DATA ANALYTICS

(marketdata.my@shareinvestor.com)

Account Manager

Heidee Ahmad

heidee.ahmad@shareinvestor.com

Coordinator

Watie Nordin

watie.nordin@shareinvestor.com

MARKET DATA ANALYTICS & EDITORIAL

Market Data & Media Coordinator

Silas Emmanuel Joseph

Market Data Analyst Nickson Aw

Balqis Binti Mohd Azman

MARKETING COMMUNICATIONS

Marcomm Manager

Danny Ng

danny.ng@shareinvestor.com

Marcomm Executive

Farah Azwani

farah.azwani@shareinvestor.com

CREATIVE & DESIGN

Manager | Andric See Asst. Manager | Ivy Yap

Web Developer | Nurul Atiqah

Aiman Jasmin

Izwan Rusli

IT APPS

Project Manager Amir Yusoff Sr. Software Engineer | Mohd. Qasem Software Engineer | Lian Kok Keong

FINANCE, ADMIN & HR

| Shireen Goh Manager Sn. Accounts Executive | Jessie Ho Accounts Assistant | Ng Jin Yng

SHAREINVESTOR HOLDINGS

Chairman | Patrick Daniel **Group CEO** | Christopher Lee **Group COO** | Lim Dau Hee | Teo Siew May **Group CFO**



GIVE A MAN A FISH AND YOU FEED HIM FOR A DAY; TEACH A MAN TO FISH AND YOU FEED HIM FOR A LIFETIME

ShareInvestor Malaysia Sdn. Bhd.

(200001023956) (526564-M) Unit No. DF2-07-03A. Level 7,

Persoft Tower, 6B Persiaran Tropicana, 47410 Petaling Jaya, Selangor Darul Ehsan.

Hotline: 603 7803 1791 Mobile: 011 6343 8939

Website: www.ShareInvestor.com.my

www.ShareInvestorHoldings.com

www.Facebook.com/ShareInvestorMalaysia

ADVERTISEMENT ENQUIRY



Humanscale FREEDOM HEADREST

"THE GOLD STANDARD IN OFFICE SEATING"

as voted by The New York Times





www.shareinvestor.com - market data at your fingertips



ShareInvestor WebPro (www.shareinvestor.com/my) Prices > Stock Prices > Bursa > click Stocks tab

- 1. mouse over Ranking > select Top Active > all Shariah stocks are denoted with an [S] > mouse over Column Layout > select Edit Customs > select Name > select Volume > select Last Done Price > Mouse Over Column Layout > select Custom
- 2. mouse over Ranking > select Top Turnover > all Shariah stocks are denoted with an [S] > mouse over Column Layout > select Edit Customs > select Name > select Last Done Price > select Value > Mouse Over Column Layout > select Custom
- 3. mouse over Ranking > select Top Gainers (Over 5 Trading Days) > mouse over Column Layout > select Edit Customs > select Name > select Last Done Price > select 5 Days Change > select 5 Days % Change > Mouse Over Column Layout > select Custom
- 4. mouse over Ranking > select Top Losers (Over 5 Trading
- 5. mouse over Ranking > select Top % Gainers (Over 5 Trading Days)
- 6. mouse over Ranking > select Top % Losers (Over 5 Trading

Shariah Top Actives (as at Yesterday)

Name	Price (RM)	Volume
SERBADK [S]	0.030	2,293,841
BORNOIL [S]	0.025	1,796,406
TOPGLOV [S]	0.735	793,802
CAREPLS [S]	0.440	470,506
EDUSPEC [S]	0.015	435,316
MYEG [S]	0.830	301,226
NWP [S]	0.235	279,330
SUPERMX [S]	0.900	262,818
HIBISCS [S]	0.950	256,539
WIDAD [S]	0.450	242,457

Shariah Top Turnover (as at Yesterday)

Name	Price (RM)	Value (RM)
PCHEM [S]	8.900	123,669,686
IHH [S]	6.090	103,194,213
GAMUDA [S]	3.670	68,107,687
TOPGLOV [S]	0.735	57,407,139
BURSA [S]	6.000	51,709,188
PMETAL [S]	4.390	41,395,384
DIALOG [S]	1.770	41,047,652
HARTA [S]	1.860	38,281,027
TIMECOM [S]	4.490	37,092,322
UTDPLT [S]	14.500	35,967,460

Top Gainers (over 5 Trading days as at Yesterday)

rop same (ever a mading days do de resterday)				
Name	Price (RM)	Change (RM)		
NESTLE	134.000	+4.200		
HEXTECH	9.100	+3.500		
KLK	21.540	+1.520		
PETDAG	21.060	+1.160		
PPB	16.800	+1.100		
PETGAS	17.000	+0.860		
CARLSBG	22.840	+0.840		
HLBANK	21.240	+0.780		
HLFG	19.040	+0.700		
UTDPLT	14.500	+0.600		

Top % Gainers (over 5 Trading days as at Yesterday)

Name	Price (RM)	Change (%)
CAP	0.010	+100.00
MNC	0.010	+100.00
SOLUTN	0.220	+62.96
HEXTECH	9.100	+62.50
DGB	0.015	+50.00
MLAB	0.015	+50.00
PUC	0.030	+50.00
SERBADK	0.030	+50.00
KEYASIC	0.050	+42.86
ANCOMLB	0.120	+41.18

Top Losers (over 5 Trading days as at Yesterday)

Name	Price (RM)	Change (RM)
F&N	20.400	-0.360
IMASPRO	5.200	-0.330
MPI	25.160	-0.300
AEONCR	13.000	-0.280
GAMUDA	3.670	-0.280
AYER	5.950	-0.200
HARISON	5.650	-0.200
BURSA	6.000	-0.170
ARTRONIQ	0.555	-0.145
SCIENTX	3.180	-0.140

Top % Losers (over 5 Trading days as at Yesterday)

Name	Price (RM)	Change (%)
ANZO	0.010	-33.33
AEM	0.015	-25.00
ARTRONIQ	0.555	-20.71
HHHCORP	0.125	-16.67
JERASIA	0.025	-16.67
FLEXI	0.210	-14.29
KANGER	0.030	-14.29
TOPBLDS	0.030	-14.29
LOTUS	0.135	-12.90
MUIIND	0.090	-10.00

Disclaimer: The information on this page is provided as a service to readers. It does not constitute financial advice and/or any investment recommendations. Past performance is not indicative of future

PURNELL

PURNELL

ESCAPEI **FORGED CARBON**

Purnell Asia

Tel.: +65.9817.3378

Email: sales.sg@purnellwatches.com

Purnell_Official

www.purnellwatches.com



Inve**\$**t

Price & Volume Distribution Charts (as at Yesterday)

Technical Analysis

DEFINITION: Shariah compliant stocks with Technical Analysis showing 5-days & 10-days Moving Average Price below Yesterday's Close over past 3 days and with Volume Spike.

CHART GUIDE: Volume Distribution Chart is a statistical interpretation of the current sentiment on each stock in graphical format. The highest bar categorized as >150k is likely to be traded by institutions or super dealers, while the lowest bar categorized as <15k usually represents retail investors. "Buy Up" refers to more buyers snatching up the lots queued at selling price. "Sell Down" refers to sellers selling their shares to the buying queue





ShareInvestor WebPro > Screener > Market Screener (FA &

TA)>select BURSA>add criteria

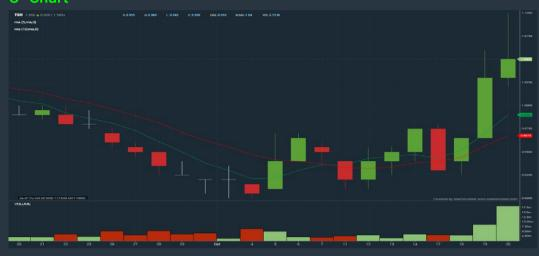
- Technical Analysis Conditions tab select (i) Moving Average Below Close (ii) Volume Spike
- Fundamental Analysis Conditions tab >select (iii) Revenue
 Prices & Other Conditions tab > select (iv) Is Shariah Compliant Technical Analysis Conditions tab select (v) Moving Average
- Technical Analysis Conditions tab select (vii) Moving Average

B. Conditions (Criteria Filters)

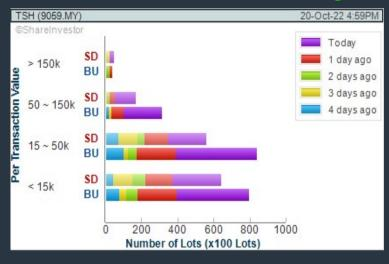
- 1. Moving Average Below Close select (MA) type (5) below close price for type (3) days
- 2. Volume Spike Volume type (1) greater than type (5) days average 3. Revenue ("000) - select (more than) type (1) for the past select (1)
- financial year(s)
- 4. Is Shariah Compliant select Yes
- 5. Moving Average Below Close select (MA) type (10) below close price for type (3) days
- Last Done Price select (more than) type (0.3)
- 7. Moving Average Below Close select (EMA) type (5) below close price for type (3) days
- > click Save Template > Create New Template type (Shariah Hot Stocks) > click Create
- > click Save Template as > select Shariah Hot Stocks >
- > click Screen Now (may take a few minutes)
- > Sort By: Select (Vol) Select (Desc)
- > Mouse over stock name > Charts > click C2 Charts or Volume Distribution

TSH RESOURCES BERHAD (9059)

C² Chart



Analysis

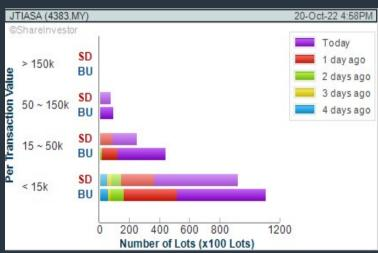


JAYA TIASA HOLDINGS BERHAD (4383)

C² Chart





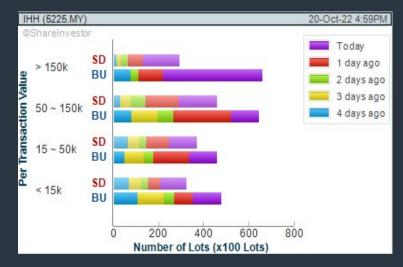


IHH HEALTHCARE BERHAD (5225)

C² Chart



Analysis



Disclaimer: The information on this page is provided as a service to readers. It does not constitute financial advice and/or any investment recommendations. Past performance is not indicative of future

COMPANY BACKGROUND

TSH Resources Berhad is principally engaged in the palm oil industry with palm oil plantations as the primary driver of the Group's earnings. The Company processes fresh fruit bunch (FFB), refines crude palm oil & crushes palm kernel as part of its Milling and Refinery, and Bio-Integration segments. It has various other businesses involving rubber, cocoa, and also engineered flooring.





Financial Analysis





Watch Out

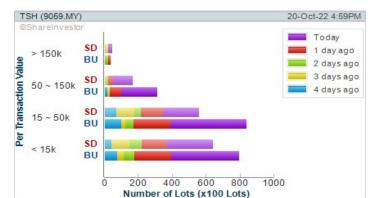






Key Statistics with Total Shareholder Returns





Disclaimer: The information on this page is provided as a service to readers. It does not constitute financial advice and/or any investment recommendations. Past performance is not indicative of future results. We assume no liability for damages resulting from or arising out of the use of such information. It would be best if you did your own research to make your personal investment decisions wisely or consult a licenced investment advisor.

Happy Degawali



From all of us at



Invest

Price & Volume Distribution Charts (as at Yesterday)

Technical Analysis

DEFINITION: Shariah compliant stocks with Technical Analysis showing Bullish Momentum and Price Uptrend. The share price closed at the highest price yesterday. The typical price was higher than the previous day's typical price.

CHART GUIDE: Volume Distribution Chart is a statistical interpretation of the current sentiment on each stock in graphical format. The highest bar categorized as >150k is likely to be traded by institutions or super dealers, while the lowest bar categorized as <15k usually represents retail investors. "Buy Up" refers to more buyers snatching up the lots queued at selling price. "Sell Down" refers to sellers selling their shares to the buying queue.

SHAREINVESTOR **WEBPR** step-by-step GUIDE ShareInvestor WebPro > Screener > Market Screener (FA &

TA)>select BURSA>add criteria

A. Criteria

- Fundamental Analysis Conditions tab >select (i) Revenue Technical Analysis Conditions tab select (ii) Average Volume
- Prices & Other Conditions tab > select (iii) Last Done Price
- Prices & Other Conditions tab > select (iv) Is Shariah Compliant
- Technical Analysis Conditions tab select (v) RSI Overbought
- · Technical Analysis Conditions tab select (vi) Moving Average
- · Technical Analysis Conditions tab select (vii) CCI Overbought
- **B. Conditions (Criteria Filters)**
- 1. Revenue ("000) select (more than) type (1) for the past select (1) financial year(s)
- 2. Average Volume type (1) days average volume greater than type
- 3. Last Done Price select (more than) type (0.3)

7. CCI Overbought - select CCI (2) above (0) for (1) days

- 4. Is Shariah Compliant select Yes 5. RSI Overbought select RSI 1 above 99 for 1 days
- 6. Moving Average Below Close select (MA) type (10) below close
- click Save Template as > select Shariah Momentum Up Stocks > click Save
- > click Screen Now (may take a few minutes)

Sort By: Select (Vol) Select (Desc) Mouse over stock name > Charts > click C2 Charts tab

> click Save Template > Create New Template type

(Shariah Momentum Up Stocks) > click Create

or Volume Distribution

Analysis

CAREPLUS GROUP BERHAD (0163) C² Chart



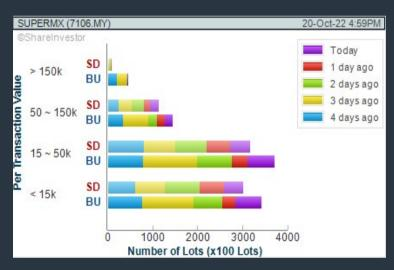




SUPERMAX CORPORATION BERHAD (7106) C² Chart





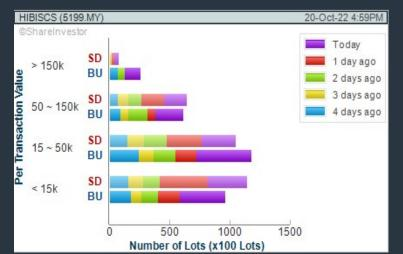


HIBISCUS PETROLEUM BERHAD (5199)

C² Chart







Disclaimer: The information on this page is provided as a service to readers. It does not constitute financial advice and/or any investment recommendations. Past performance is not indicative of future





Smiley Grid

Are you struggling to analyse financial information? Do you find financial data overwhelming?

Worry not, introducing our NEW feature, Smiley Grid

Smiley Grid makes the Factsheet fast and easy to understand.

It is a shortcut where key financial data have now been interpreted for you, and presented in easy-to-understand, colour coded icons.











With just a glance, you can easily identify strong or weak areas of a particular counter.

We do the analysis so you can make faster decisions.



Sign up for our 9 Days Free Trial and give it a try

9-Days FREE TRIAL WORTH



Price & Volume Distribution Charts (as at Yesterday)

Technical Analysis

DEFINITION: Stocks with Technical Analysis showing 5-days & 10-days Moving Average Price below Close over past 1 days and with Volume Spike

CHART GUIDE: Volume Distribution Chart is a statistical interpretation of the current sentiment on each stock in graphical format. The highest bar categorized as >150k is likely to be traded by institutions or super dealers, while the lowest bar categorized as <15k usually represents retail investors. "Buy Up" refers to more buyers snatching up the lots queued at selling price. "Sell Down" refers to sellers selling their shares to the buying queue.

SHAREINVESTOR **WEBPR** step-by-step **GUIDE** ShareInvestor WebPro > Screener > Market Screener (FA & TA) > select BURSA > add criteria

- > click Add Criteria
- Technical Analysis Conditions tab select (i) Moving Average Below Close (ii) Volume Spike
- · Fundamental Ánalysis Conditions tab >select (iii) Revenue
- Prices & Other Conditions tab > select (iv) Is Shariah Compliant Technical Analysis Conditions tab select (v) Moving Average Relow Close
- Prices & Other Conditions tab > select (vi) Last Done Price
- · Technical Analysis Conditions tab select (vii) Moving Average

B. Conditions (Criteria Filters)

- . Moving Average Below Close select (MA) type (5) below close price for type (3) days
- 2. Volume Spike Volume type (1) greater than type (5) days average
- 3. Revenue ("000) select (more than) type (1) for the past select (1) financial year(s)
- 4. Is Shariah Compliant select NO
- 5. Moving Average Below Close select (MA) type (10) below close
- 6. Last Done Price select (more than) type (0.3)
 7. Moving Average Below Close select (EMA) type (5) below close
- > click Save Template > Create New Template type (Non-Shariah Hot Stocks) > click Create
- click Save Template as > select Non-Shariah Hot Stocks > click Save
- Sort By: Select (Vol.) Select (Desc.)
- Mouse over stock name > Charts > click C2 Charts tab

PUBLIC BANK BERHAD (1295)

C² Chart



Analysis

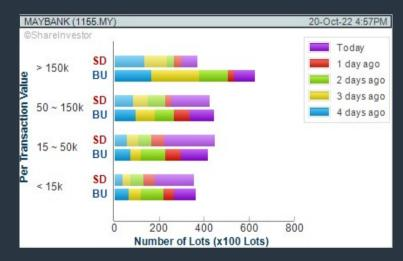


MALAYAN BANKING BERHAD (1155)

C² Chart





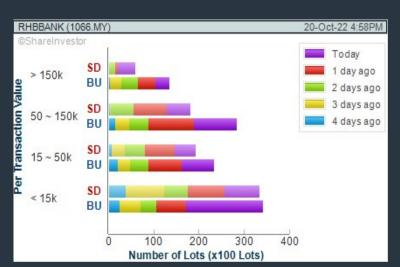


RHB BANK BERHAD (1066)

C² Chart







Disclaimer: The information on this page is provided as a service to readers. It does not constitute financial advice and/or any investment recommendations. Past performance is not indicative of future









Price & Volume Distribution Charts (Over 5 trading days as at Yesterday)

Technical Analysis

DEFINITION: Stocks with Technical Analysis showing Bullish Momentum and Price Uptrend

CHART GUIDE: Volume Distribution Chart is a statistical interpretation of the current sentiment on each stock in graphical format. The highest bar categorized as >150k is likely to be traded by institutions or super dealers, while the lowest bar categorized as <15k usually represents retail investors. "Buy Up" refers to more buyers snatching up the lots queued at selling price. "Sell Down" refers to sellers selling their shares to the buying queue.

SHAREINVESTOR **WEBPR** step-by-step

ShareInvestor WebPro > Screener > Market Screener (FA & TA) >

select BURSA > add criteria

- > click Add Criteria
- Fundamental Analysis Conditions tab >select (i) Revenue
- · Technical Analysis Conditions tab select (ii) Moving Average
- Technical Analysis Conditions tab select (iii) Average Volume Prices & Other Conditions tab > select (iv) Last Done Price
- Technical Analysis Conditions tab select (v) Moving Average
- Technical Analysis Conditions tab select (v) Moving Average

B. Conditions

- 1. Revenue select (more than) type (1) for the past select (1) financial
- 2. Moving Average Below Close select (MA) type (20) below close price for type (1) days
- 3. Average Volume type (5) days average volume type (10000) lots
- 4. Last Done Price select (more than) type (0.3)
- 5. Moving Average Below Close select (MA) type (10) below close
- 6. Moving Average Bullish Crossover select (MA) type (5) crossed above select (MA) type (10)
- > click Save Template > Create New Template type (Non-Shariah Up-Trending Stocks) > click Create Click Save Template As > select Non-Shariah Up Trending
- > click Screen Now (may take a few minutes) Sort By: Select (Vol) Select (Desc)
- Mouse over stock name > Charts > click C2 Charts tab

PUBLIC BANK BERHAD (1295)

C² Chart





PETRONAS CHEMICALS GROUP BERHAD (5183)

C² Chart





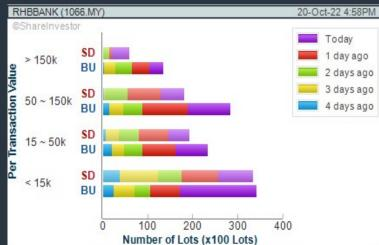


RHB BANK BERHAD (1066)

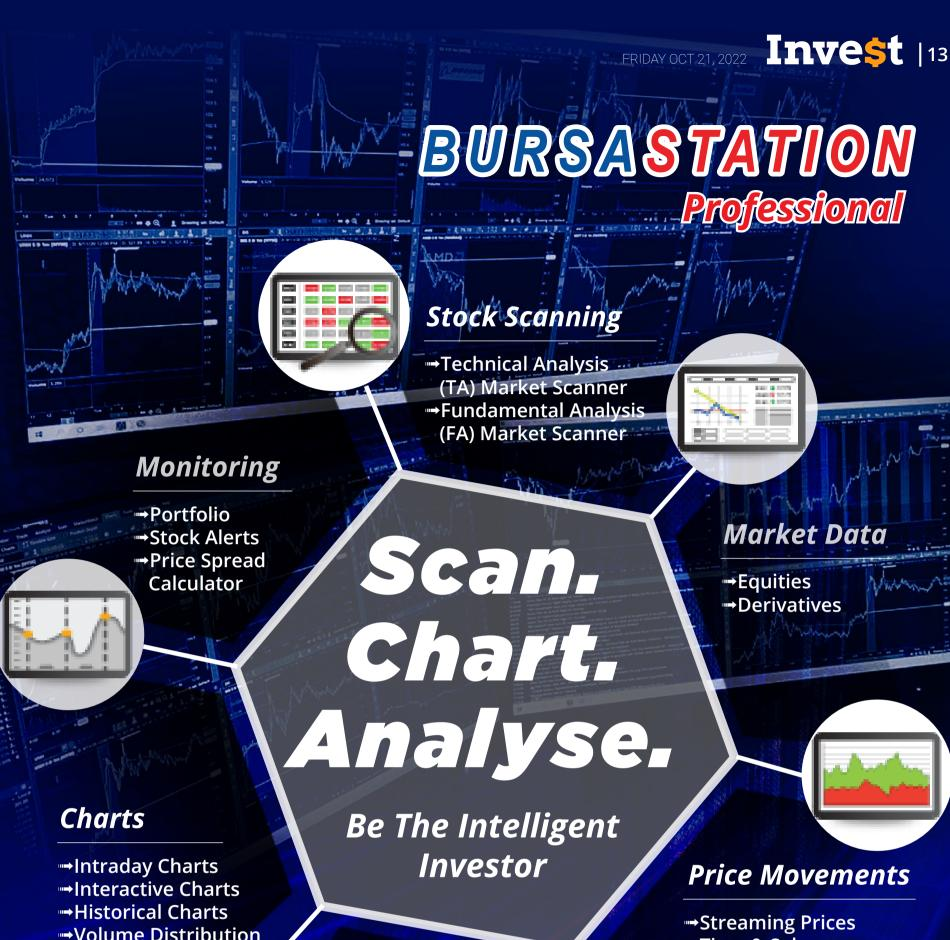
C² Chart







Disclaimer: The information on this page is provided as a service to readers. It does not constitute financial advice and/or any investment recommendations. Past performance is not indicative of future



→Volume Distribution Charts



Fundamentals

- **→** Factsheets
- **→** Financials
- Insider Trades



- →Time & Sales
- **→**Trade Summary Matrix
- **→Quote Movements**
- →5 Levels Market Depth
- Historical Price Download

Brought to you as a collaborative effort by ShareInvestor and Bursa Malaysia, **BursaStation Professional** is designed with you, the user, in mind, as a user-friendly yet full of powerful features that will appeal to investors/traders who need instant access to fundamental, technical, and trading data, anytime, anywhere. **BursaStation Professional** is a state-of-the-art Stock Market Tracker with Charting Software that places in your hands the power to make better investment decisions.

CLICK HERE TO START YOUR 14-DAYS FREE TRIAL



Price & Total Shareholder Return (as at Yesterday)

Fundamental Analysis

DEFINITION: Share price of a company trading at a lower price as compared to its fundamentals (FA) such as financial performance and dividend, allowing it to be attractive to value investors.

CHART GUIDE: Total Shareholder Return (TSR) combines share price appreciation and dividend distributions paid to show the total return to the shareholder expressed as a percentage.



ShareInvestor WebPro > Screener > Market Screener (FA & TA) > select BURSA > add criteria

- > click Add Criteria
- · Fundamental Analysis Conditions tab (i) Price Earnings Ratio
- · Fundamental Analysis Conditions tab >select (ii) CAGR of Net Earn-
- Fundamental Analysis Conditions tab >select (iii) Net Debt To Equity Fundamental Analysis Conditions tab >select (iv) Return On Equity

B. Conditions

- 1. Price Earnings Ratio select (less than) type (15) times now 2. CAGR of Net Earnings - select (more than) type (10) % for the
- past type (3) financial year(s) 3. Net Debt To Equity - select (less than) type (1) for the past
- select (1) financial year(s)
- 4. Return On Equity (ROE) select (more than) type (10) % for the past select (1) financial year(s)
- > click Save Template > Create New Template type (Value Stock) > click Create
- > click Save Template as > select Value Companies > click Save
- > click Screen Now (may take a few minutes)
- > Mouse over stock name > Factsheet > looking for
- Total Shareholder Return

THREE-A RESOURCES BERHAD (0012)

C² Chart



Analysis

Period		Dividend Capital Received Appreciation		Total Shareholder Return	
	5 Days	-			-
Short Term Return	10 Days	-	-0.005	ı	-0.56
	20 Days	-	-0.015	•	-1.67
Medium Term Return	3 Months		+0.030	•	+3.51
	6 Months	-	-0.040	•	-4.32
	1 Year	0.030	-0.127	_	-9.58
	2 Years	0.052	+0.022	_	+8.57
Long Term Return	3 Years	0.072	+0.096		+21.29
	5 Years	0.110	-0.216	_	-9.63
Annualised Return	Annualised	-			-2.00

AGESON BERHAD (7145)

C² Chart





Period		Dividend Received	Capital Appreciation	Total Shareholder	Total Shareholder Return	
	5 Days		-0.015	•	-5.36	
Short Term Return	10 Days	1.5	-0.070		-20.90	
	20 Days	100	-0.060	_	-18.46	
Medium Term Return	3 Months		-0.180		-40.45	
	6 Months		-0.016	•	-5.69	
	1 Year	-	-1.042		-79.72	
	2 Years		-1.623		-86.96	
Long Term Return	3 Years		-1.260		-82.62	
	5 Years		-1.986		-88.23	
Annualised Return	Annualised	10-0	-		-34.81	

ANCOM NYLEX BERHAD (4758)

C² Chart





Period		Dividend Capital Received Appreciation		Total Shareholder Return	
	5 Days		+0.005		+0.52 %
Short Term Return	10 Days		+0.015		+1.58 %
	20 Days	(4)	-0.015		-1.53 %
Medium Term Return	3 Months		+0.085	ı	+9.66 %
	6 Months	1.0	-0.312	•	-24.43
	1 Year		+0.118	ı	+13.93
	2 Yoars		+0.702		+266.92
Long Term Return	3 Years		+0 809		+518.59
	5 Years		+0.767	Ÿ.	+387.37
Annualised Return	Annualised	100	-		+37.27

Disclaimer: The information on this page is provided as a service to readers. It does not constitute financial advice and/or any investment recommendations. Past performance is not indicative of future



Price & Total Shareholder Return (as at Yesterday)

Fundamental Analysis

DEFINITION: Company revenue is growing and making good quality of earnings with positive Free Cash Flow.

CHART GUIDE: Total Shareholder Return (TSR) combines share price appreciation and distributions paid to show the total return to the shareholder expressed as a percentage.



ShareInvestor WebPro > Screener > Market Screener (FA & TA) > select BURSA > add criteria

- A.Criteria
- 1.Fundamental Analysis Conditions tab >select (i) Free Cash Flow, (ii) Revenue Growth, (iii) Gross Profit (Earnings) Margin, (iv) Quality of Earnings, (v) Total Shareholder Returns,
- > click Add Criteria
- 2. Fundamental Analysis Conditions tab > select (vi) Total Shareholder Returns
- > click Add Criteria

B.Conditions (Criteria Filters)

- 1.Free Cash Flow select (more than) type (1) for the past select (1) financial year(s)
- 2. Revenue Growth select (more than) type (1) for the past select (1) financial year(s)
- 3.Gross Profit (Earnings) Margin select (more than) type (30) % for the past select (1) financial year(s)
- 4.Quality of Earnings select (more than) type (1) for the past select
- (1) financial year(s) 5.Total Shareholder Return - select (more than) type (5) % for the
- past select (3) financial year(s) 6.Total Shareholder Return – select (more than) type (5) % for the past select (5) financial year(s)
- > click Save Template > Create New Template type (Growth Companies) > click Create
- > click Save Template as > select Growth Companies > click Save
- > click Screen Now (may take a few minutes)
- > Sort By: Select (Revenue Growth) Select (Desc)
- > Mouse over stock name > Factsheet > looking for Total Shareholder Return

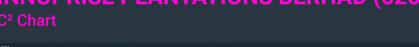
Analysis

DAGANG NEXCHANGE BERHAD (4456)



NEX (4456.N	MY)				
Period		Dividend Capital Received Appreciation		Total Shareholder Return	
	5 Days	10.00	-0.035	1	-4.58 %
Short Term Return	10 Days	7.4	-0.055	1	-7.01 %
	20 Days	10-1	-0.075	1	-9.32 %
	3 Months		-0.020		-2.67 %
Medium Term Return	6 Months	(42)	-0.320		-30.48 %
Return	1 Year	0.006	-0.020		-1.87 %
	2 Years	0.006	+0.530		+268.00
Long Term Return	3 Years	0.006	+0.445		+158.25
	5 Years	0.011	+0.260		+57.66 %
Annualised Return	Annualised			110	+9.53 %

INNOPRISE PLANTATIONS BERHAD (6262)






Analysis 🕦	
------------	--

Period		Dividend Capital Received Appreciation		Total Shareholder Return	
	5 Days	0.8	+0.120	1	+8.57 %
Short Term Return	10 Days		+0.120	(16)	+8.57 %
	20 Days		+0.080	4	+5.56 %
	3 Months	0.070	+0.200		+20.45
Medium Term Return	6 Months	0.130	-0.420	•	-14.95
Return	1 Year	0.250	+0.230	_	+37.21
	2 Years	0.390	+0.551		+97.11
Long Term Return	3 Years	0.435	+0.938		+235.91
	5 Years	0.475	+0.357		+71.54
Annualised Return	Annualised	-	2		+11.40

TA ANN HOLDINGS BERHAD (5012)





FAANN (5012.MY)					
Period		Dividend Capital Received Appreciation		Total Shareholder Return	
	5 Days		+0.460	-	+13.81 %
Short Term Return	10 Days		+0.450		+13.47 9
	20 Days	140	+0.150		+4.12 %
	3 Months	0.150	+0.200	•	+9.75 %
Medium Term Return	6 Months	0.250	-2.250		-33.11 9
Return	1 Year	0.500	+0.590		+34.06
	2 Years	0.750	+1.080	-1	+67.53
Long Term Return	3 Years	0.800	+1.560		+105.83
	5 Years	0.900	+0.110		+27.45 9
Annualised Return	Annualised				+4.97 %



Price & Total Shareholder Return (as at Yesterday)

Fundamental Analysis

DEFINITION: Company is paying out dividend with low or moderate leverage.

CHART GUIDE: Total Shareholder Return (TSR) combines share price appreciation and distributions paid to show the total return to the shareholder expressed as a percentage.





ShareInvestor WebPro > Screener > Market Screener (FA & TA) > select BURSA > add criteria

A. Criteria

- > click Add Criteria
- Fundamental Analysis Conditions tab >select (i) Dividend Yield Fundamental Analysis Conditions tab >select (ii) Dividend Payout
- (Historical) Fundamental Analysis Conditions tab >select (iii) Total Debt To
- Fundamental Analysis Conditions tab >select (iv) Total Share-
- holder Returns
- Fundamental Analysis Conditions tab >select (v) Total Shareholder Returns
- Fundamental Analysis Conditions tab / >select (vi) CAGR of Dividend Per Share
- Fundamental Analysis Conditions tab >select (vii) CAGR of Dividend Per Share

B. Conditions (Criteria Filters)

- 1. Dividend Yield select (more than) type (1) % for the past select (1)
- 2. Dividend Payout (Historical) select (between) type (0.5) to type (1) times for the past select (1) financial year(s)
- 3. Total Debt to Equity select (less than) type (1) for the past select
- 4. Total Shareholder Return - select (more than) type (5) % for the past select (3) financial year(s)
- 5. Total Shareholder Return - select (more than) type (5) % for the past select (5) financial year(s)
- (30) % for the past select (5) financial year(s)
 7. CAGR of Dividend Per Share – select (more than) type (1) % for the past select (5) financial year(s)
- > click Save Template > Create New Template type
- (Dividend Companies) > click Create > click Save Template as > select Dividend Companies >
- > click Screen Now (may take a few minutes)
- > Sort By: Select (Dividend Yield) Select (Desc)
- > Mouse over stock name > Factsheet > looking for Total Shareholder Return

Analysis

ORIENTAL HOLDINGS BERHAD (4006)

C² Chart



Period		Dividend Capital Received Appreciation		Total Shareholder Return	
Short Term Return	5 Days	0.00	+0.340	-	+5.31 %
	10 Days	5-E	+0.230	-	+3.53 %
	20 Days	1.0	-0.280		-3.99 %
Medium Term Return	3 Months	-	+0.550		+8.89 %
	6 Months	0.100	-0.160	ı	-0.87 %
	1 Year	0.400	+1.470		+35.48 9
Long Term	2 Years	0.600	+1.599		+42.77
	3 Years	0.900	+0.348		+19.52

5 Years

1.640

+0.756

UNITED PLANTATIONS BERHAD (2089)

C² Chart





+40.04 % +6.97 %

TDPLT (2089.MY)					
Period		Dividend Capital Received Appreciation		Total Shareholder Return	
	5 Days	0.5	+0.600		+4.32 9
Short Term Return	10 Days		+0.240	0	+1.68 9
	20 Days		-0.200	ı	-1.36 9
	3 Months		+0.500		+3.57
Medium Term Return	6 Months	0.850	-1.801	•	-5.83 9
Return	1 Year	1.150	+0.471		+11.55
	2 Years	2.000	+0.785		+20.31
Long Term Return	3 Years	3.350	+3.056		+55.98
	5 Years	6.250	+3.028		+80.88
Annualised Return	Annualised	-	21	_	+12.58

KIM LOONG RESOURCES BERHAD (5027)

C² Chart





KIMLOONG (5027.MY)					
Period		Dividend Capital Received Appreciation		Total Shareholder Return	
	5 Days	(*)	+0.040		+2.33 %
Short Term Return	10 Days	-	+0.030	1	+1.73 %
	20 Days	-	+0.070		+4.14 %
	3 Months	0.050	+0.130		+11.04 %
Medium Term Return	6 Months	0.050	-0.330	_	-13.40 %
Return	1 Year	0.140	+0.080	-	+13.10 %
	2 Years	0.240	+0.420		+49.25 %
Long Term Return	3 Years	0.270	+0.631		+79.81 %
	5 Years	0.510	+0.386		+65.21 %
Annualised Return	Annualised	100	12	-	+10.56 %

BROKERS' CALL

Week: 14 October - 20 October 2022





AMINVESTMENT BANK See More	Call	Target Price	Release Date
Bintulu Port Holdings Berhad (5032)	BUY	RM6.05	17 Oct 2022
Ancom Nylex Berhad (4758)	BUY	RM1.30	18 Oct 2022
IJM Corporation Berhad (3336)	HOLD	RM1.83	19 Oct 2022
BIMB SECURITIES SDN BHD See More	Call	Target Price	Release Date
Sarawak Plantation Berhad (5135)	BUY	RM2.85	19 Oct 2022
Dagang Nexchange Berhad (4456)	BUY	RM1.05	20 Oct 2022
CGS CIMB See More	Call	Target Price	Release Date
InNature Berhad (5295)	HOLD	RM0.55	17 Oct 2022
Affin Bank Berhad (5185)	ADD	RM2.44	18 Oct 2022
KENANGA See More	Call	Target Price	Release Date
Sports Toto Berhad (1562)	OUTPERFORM	RM2.13	14 Oct 2022
LPI Capital Bhd (8621)	OUTPERFORM	RM14.10	18 Oct 2022
IJM Corporation Berhad (3336)	MARKET PERFORM	RM1.67	19 Oct 2022
Axis Real Estate Investment Trust (5106)	MARKET PERFORM	RM1.89	20 Oct 2022
MIDF See More	Call	Target Price	Release Date
Mah Sing Group Berhad (8583)	BUY	RM0.74	14 Oct 2022
IJM Corporation Berhad (3336)	BUY	RM2.18	19 Oct 2022
Axis Real Estate Investment Trust (5106)	BUY	RM0.54	20 Oct 2022
UOB KAYHIAN See More	Call	Target Price	Release Date
Genting Malaysia Berhad (4715)	BUY	RM4.00	14 Oct 2022
Public Bank Berhad (1295)	BUY	RM5.10	17 Oct 2022
Ann Joo Resources Berhad (6556)	BUY	RM1.18	18 Oct 2022
B.I.G. Industries berhad (7005)	BUY	RM0.825	19 Oct 2022

FRIDAY OCT 21, 2022



DEFINITION: Top 9 stocks with Technical Analysis plus Pattern Matching by 60 pre-defined indicators by the system showing a higher probability of bullish sentiment on the share price.



TSH RESOURCES BHD (9059.MY)

TSH

Price updated at 20 Oct 2022 16:59

Last: 1.050	Change: +0.020	Volume: 184,727
Last: 1.030	Change (%): +1.94	Range: 1.020 - 1.100

TA Scanner Results based on historical data up to 20 Oct 2022

Condition	Signal	Explanation
Bollinger Band: Bullish Long Term Volatility Breakout and Trending	Long	1. Close price above upper bollinger band(33,1). 2. Volume above average volume(50). 3. Average volume(50) is above 300,000.
Bollinger Band: Bullish Short Term Volatility Breakout and Trending	Long	1. Close price above upper bollinger band(33,1). 2. Volume above average volume(10). 3. Average volume(10) is above 300,000.
Bollinger Band: High Above Upper Bollinger Band	Neutral	 High above upper bollinger band(20,2). Average volume(5) is above 100,000.
DM: Bullish Directional Movement	Long	-DI(14) crossed below +DI(14)
Donchian Channels: High Above Upper Donchian Channels	Long	High crossed above the upper Donchian Channel(14,4)
RSI: Short Term RSI 50 Bullish Crossover	Long	1. RSI(20) crossed above 50 within the last 1 day and RSI(20) 1 day ago below 50 for the last 5 days. 2. Volume above average volume(125). 3. Average volume(5) is above 100,000.
Volume: 10 Days large value Buy Up trade	Long	1. 150K value Buy Up greater than Sell Down by 20% for 10 days. 2. 50K-100K value Buy Up greater than Sell Down by 20% for 10 days. 3. Average volume(10) is above 1000000
Volume: 5 Days large value Buy Up trade	Long	1. 150K value Buy Up greater than Sell Down by 20% for 5 days. 2. 50K-100K value Buy Up greater than Sell Down by 20% for 5 days. 3. Average volume(10) is above 1000000
Williams %R: Bearish Williams %R	Short	 Williams %R(26) between 0 and -20. Average volume(5) is above 100,000.



MICROLINK SOLUTIONS BERHAD (0126.MY)

MICROLN

Price updated at 20 Oct 2022 16:59

0 770	Change: +0.025	Volume: 37,182	
Last: 0.770	Change (%): +3.36	Range: 0.745 - 0.775	

TA Scanner Results based on historical data up to 20 Oct 2022

Condition	Signal	Explanation
Accumulation Distribution: Bullish Accumulation Distribution	Long	Accumulation distribution increasing for the last 7 days
Bollinger Band: High Above Upper Bollinger Band	Neutral	 High above upper bollinger band(20,2). Average volume(5) is above 100,000.
MACD: Overbought	Short	1. MACD Histogram(12,26,9) reached a new 6 month high. 2. MACD Histogram(12,26,9) has been above 0 for the last 3 weeks.
Price: Consecutive Days Gains	Long	 Close price has been increasing over the last 5 days. Average volume(5) above 100,000.
Price: New 52 Week High	Long	Stock reach a new 52 week high. Average volume(30) is above 50000.
RSI: RSI Overbought	Short	 RSI(20) is above 80. RSI(20) is increasing for the last 3 days. Stock has more than 75 days of historical data.
Volume: 10 Days large value Buy Up trade	Long	1. 150K value Buy Up greater than Sell Down by 20% for 10 days. 2. 50K-100K value Buy Up greater than Sell Down by 20% for 10 days. 3. Average volume(10) is above 1000000
Volume: 5 Days large value Buy Up trade	Long	1. 150K value Buy Up greater than Sell Down by 20% for 5 days. 2. 50K-100K value Buy Up greater than Sell Down by 20% for 5 days. 3. Average volume(10) is above 1000000
Volume: Consecutive Days Of Increasing Average Volume	Long	Average Volume(20) has been increasing over the last 2 weeks. Average volume(20) is above 100000
Williams %R: Bearish Williams %R	Short	1. Williams %R(26) between 0 and -20. 2. Average volume(5) is above 100,000.



ShareInvestor WebPro > Screener > Predefined TA Screens > select market BURSA > Most Long Signals > click Scan Results or mouse over each company

ANCOM LOGISTICS BERHAD (0048.MY)

ANCOMLB

Price updated at 20 Oct 2022 16:58

Last: 0.120	Change: -	Volume: 13,068
Last: U. I ZU	Change (%): -	Range: 0.115 - 0.125

TA Scanner Results based on historical data up to 20 Oct 2022

Condition	Signal	Explanation
Bollinger Band: Bullish Long Term Volatility Breakout and Trending	Long	 Close price above upper bollinger band(33,1). Volume above average volume(50). Average volume(50) is above 300,000.
Bollinger Band: Bullish Short Term Volatility Breakout and Trending	Long	 Close price above upper bollinger band(33,1). Volume above average volume(10). Average volume(10) is above 300,000.
Bollinger Band: High Above Upper Bollinger Band	Neutral	1. High above upper bollinger band(20,2). 2. Average volume(5) is above 100,000.
CCI: Bearish CCI Overbought And Reversing	Short	1. CCI(26) above 100 and CCI(26) 1 day ago increasing for the last 3 days. 2. CCI(26) below CCI(26) 1 day ago
Donchian Channels: High Above Upper Donchian Channels	Long	High crossed above the upper Donchian Channel(14,4)
MA: Short Term Bullish Moving Average Crossover	Long	MA(10) crossed above MA(15) within the last 1 day.
RSI: Short Term RSI 50 Bullish Crossover	Long	1. RSI(20) crossed above 50 within the last 1 day and RSI(20) 1 day ago below 50 for the last 5 days. 2. Volume above average volume(125). 3. Average volume(5) is above 100,000.
Volume: Volume Spike	Long	 Volume is more than 500% above average volume(10). Volume above 200000. Close price above 0.10



SAM ENGINEERING & EQUIPMENT (9822.MY)

SAM

Price updated at 20 Oct 2022 16:59

Last: 4.990	Change: -0.220	Volume: 13,326
Last: 4.990	Change (%): -4.22	Range: 4.960 - 5.250

TA Scanner Results based on historical data up to 20 Oct 2022

TA Scanner Results based on historical data up to 20 Oct 2022		
Condition	Signal	Explanation
Bollinger Band: Bullish Long Term Volatility Breakout and Trending	Long	 Close price above upper bollinger band(33,1). Volume above average volume(50). Average volume(50) is above 300,000.
Bollinger Band: Bullish Short Term Volatility Breakout and Trending	Long	 Close price above upper bollinger band(33,1). Volume above average volume(10). Average volume(10) is above 300,000.
Bollinger Band: High Above Upper Bollinger Band	Neutral	 High above upper bollinger band(20,2). Average volume(5) is above 100,000.
CCI: Bearish CCI Overbought And Reversing	Short	1. CCI(26) above 100 and CCI(26) 1 day ago increasing for the last 3 days. 2. CCI(26) below CCI(26) 1 day ago
Donchian Channels: High Above Upper Donchian Channels	Long	High crossed above the upper Donchian Channel(14,4)
MACD: Bullish MACD Crossover	Long	1. MACD(12,26) diff line crossed above the MACD(12,26) signal line. 2. MACD Histogram(12,26) is above 0.
Volume: 10 Days large value Buy Up trade	Long	1. 150K value Buy Up greater than Sell Down by 20% for 10 days. 2. 50K-100K value Buy Up greater than Sell Down by 20% for 10 days. 3. Average volume(10) is above 1000000
Volume: 5 Days large value Buy Up trade	Long	1. 150K value Buy Up greater than Sell Down by 20% for 5 days. 2. 50K-100K value Buy Up greater than Sell Down by 20% for 5 days. 3. Average volume(10) is above 1000000

Disclaimer:

The information on this page is provided as a service to readers. It does not constitute financial advice and/or any investment recommendations. Past performance is not indicative of future results. We assume no liability for damages resulting from or arising out of the use of such information. It would be best if you did your own research to make your personal investment decisions wisely or consult a licenced investment advisor.





LFE CORPORATION BERHAD (7170.MY)

LFECORP

Price updated at 20 Oct 2022 16:59

	Change: -	Volume: 2,552
Last: 0.120	Change (%): -	Range: 0.115 - 0.120

TA Scanner Results based on historical data up to 20 Oct 2022

Condition	Signal	Explanation
Bollinger Band: Bullish Lower Bollinger Band Support	Long	Low 1 day ago below lower bollinger band(20,2). Close above close 1 day ago. Average volume(5) is above 100,000.
Bollinger Band: Bullish Short Term Volatility Breakout and Trending	Long	Close price above upper bollinger band(33,1). Volume above average volume(10). Average volume(10) is above 300,000.
Bollinger Band: High Above Upper Bollinger Band	Neutral	 High above upper bollinger band(20,2). Average volume(5) is above 100,000.
DM: Bullish Directional Movement	Long	-DI(14) crossed below +DI(14)
Donchian Channels: High Above Upper Donchian Channels	Long	High crossed above the upper Donchian Channel(14,4)
Historical Volatility: Increasing Historical Volatility	Neutral	Historical Volatility(100,365) increasing for the last 10 days
MACD: Bullish MACD Crossover	Long	1. MACD(12,26) diff line crossed above the MACD(12,26) signal line. 2. MACD Histogram(12,26) is above 0.
Price: New 52 Week High	Long	 Stock reach a new 52 week high. Average volume(30) is above 50000.



AFFIN BANK BERHAD (5185.MY)

AFFIN

Price updated at 20 Oct 2022 16:57

Last: 2.250	Change: -	Volume: 25,936
Last: 2.230	Change (%): -	Range: 2.230 - 2.260

TA Scanner Results based on historical data up to 20 Oct 2022

Condition	Signal	Explanation
Bollinger Band: Bullish Long Term Volatility Breakout and Trending	Long	Close price above upper bollinger band(33,1). Volume above average volume(50). Average volume(50) is above 300,000.
Bollinger Band: Bullish Short Term Volatility Breakout and Trending	Long	1. Close price above upper bollinger band(33,1). 2. Volume above average volume(10). 3. Average volume(10) is above 300,000.
Bollinger Band: High Above Upper Bollinger Band	Neutral	 High above upper bollinger band(20,2). Average volume(5) is above 100,000.
DM: Bullish Directional Movement	Long	-DI(14) crossed below +DI(14)
Donchian Channels: High Above Upper Donchian Channels	Long	High crossed above the upper Donchian Channel (14,4)
Price: New 52 Week High	Long	1. Stock reach a new 52 week high. 2. Average volume(30) is above 50000.
RSI: Short Term RSI 50 Bullish Crossover	Long	1. RSI(20) crossed above 50 within the last 1 day and RSI(20) 1 day ago below 50 for the last 5 days. 2. Volume above average volume(125). 3. Average volume(5) is above 100,000.
Volume: Volume Spike	Long	 Volume is more than 500% above average volume(10). Volume above 200000. Close price above 0.10
Williams %R: Bearish Williams %R	Short	1. Williams %R(26) between 0 and -20. 2. Average volume(5) is above 100,000.



IHH HEALTHCARE BERHAD (5225.MY)

IHH

Price updated at 20 Oct 2022 16:59

Last: 6.090	Change: -0.010 Volume: 169,667	Volume: 169,667
Last: 0.090	Change (%): -0.16	Range: 5.960 - 6.120

TA Scanner Results based on historical data up to 20 Oct 2022

'		
Condition	Signal	Explanation
DM: Bullish Directional Movement	Long	-DI(14) crossed below +DI(14)
Donchian Channels: High Above Upper Donchian Channels	Long	High crossed above the upper Donchian Channel(14,4)

HARN LEN CORPORATION BERHAD (7501.MY)

HARNLEN

Price updated at 20 Oct 2022 16:59

Last: 1.960	Change: +0.060	Volume: 44,650
Last: 1.900	Change (%): +3.16	Range: 1.890 - 1.980

TA Scanner Results based on historical data up to 20 Oct 2022

Condition Signal Explanation		
Bollinger Band: Bullish Long Term Volatility Breakout and Trending	Long	1. Close price above upper bollinger band(33,1). 2. Volume above average volume(50). 3. Average volume(50) is above 300,000.
Bollinger Band: Bullish Short Term Volatility Breakout and Trending	Long	 Close price above upper bollinger band(33,1). Volume above average volume(10). Average volume(10) is above 300,000.
Bollinger Band: High Above Upper Bollinger Band	Neutral	 High above upper bollinger band(20,2). Average volume(5) is above 100,000.
Donchian Channels: High Above Upper Donchian Channels	Long	High crossed above the upper Donchian Channel(14,4)
MACD: Bullish MACD Crossover	Long	1. MACD(12,26) diff line crossed above the MACD(12,26) signal line. 2. MACD Histogram(12,26) is above 0.
Price: New 52 Week High	Long	 Stock reach a new 52 week high. Average volume(30) is above 50000.
Williams %R: Bearish Williams %R	Short	1. Williams %R(26) between 0 and -20. 2. Average volume(5) is above 100,000.



PETRONAS GAS BERHAD (6033.MY)

PETGAS

Price updated at 20 Oct 2022 16:57

17 000	Change: -	Volume: 13,165
Last: 17.000	Change (%): -	Range: 16.660 - 17.040

TA Scanner Results based on historical data up to 20 Oct 2022

Condition	Signal	Explanation
Bollinger Band: Bullish Long Term Volatility Breakout and Trending	Long	 Close price above upper bollinger band(33,1). Volume above average volume(50). Average volume(50) is above 300,000.
Bollinger Band: Bullish Short Term Volatility Breakout and Trending	Long	 Close price above upper bollinger band(33,1). Volume above average volume(10). Average volume(10) is above 300,000.
Bollinger Band: High Above Upper Bollinger Band	Neutral	 High above upper bollinger band(20,2). Average volume(5) is above 100,000.
Candlestick: Bullish Engulfing	Long	Bullish: Engulfing
DM: Bullish Directional Movement	Long	-DI(14) crossed below +DI(14)
Donchian Channels: High Above Upper Donchian Channels	Long	High crossed above the upper Donchian Channel(14,4)
Parabolic SAR: Bearish Parabolic SAR Reversal	Neutral	Parabolic SAR 1 day ago above close price 1 day ago for the last 5 days. Parabolic SAR below close price
RSI: Short Term RSI 50 Bullish Crossover	Long	1. RSI(20) crossed above 50 within the last 1 day and RSI(20) 1 day ago below 50 for the last 5 days. 2. Volume above average volume(125). 3. Average volume(5) is above 100,000.
Williams %R: Bearish Williams %R	Short	1. Williams %R(26) between 0 and -20. 2. Average volume(5) is above 100,000.

The information on this page is provided as a service to readers. It does not constitute financial advice and/or any investment recommendations. Past performance is not indicative of future results. We assume no liability resulting from or arising out of the use of such information It would be best if you did your own research to make your personal investment decisions wisely or consult a licenced investment advisor.

Price: Consecutive Days Gains	Long	 Close price has been increasing over the last 5 days. Average volume(5) above 100,000.
RSI: Short Term RSI 50 Bullish Crossover	Long	1. RSI(20) crossed above 50 within the last 1 day and RSI(20) 1 day ago below 50 for the last 5 days. 2. Volume above average volume(125). 3. Average volume(5) is above 100,000.
Volume: 5 Days large value Buy Up trade	Long	1. 150K value Buy Up greater than Sell Down by 20% for 5 days. 2. 50K-100K value Buy Up greater than Sell Down by 20% for 5 days. 3. Average volume(10) is above 1000000

STICK TO FUNDAMENTALLY SOUND AND LIQUID PLAYS AHEAD OF GE15 - UOB KAY HIAN

ccording to UOB Kay Hian's head of Malaysia research Vincent Khoo, in his strategy report released on Wednesday (Oct19), sees some trading opportunities tied to speculation surrounding the upcoming 15th general election (GE15). However, the research firm advises investors to stick to fundamentally sound and liquid stocks. Its assessment assumes a base case for an Umno-led coalition winning a bigger majority in Parliament during GE15, taking cue from the results of several by-elections and three state elections since GE14. While this positively implies stability in politics/business policies, the market still lacks past elections' (before GE14) mojo of coinciding with major government contract awards.

Instead, investment sentiment will continue to be swayed by global issues — stubbornly high inflation and the US' monetary policy contraction throughout 2022, the ongoing Russia-Ukraine war, and China's zero-Covid policy. UOB Kay Hian's top picks are large-cap stocks such as government-linked banks CIMB Group Holdings Bhd, Malayan Banking Bhd and RHB Bank Bhd. He also likes Gamuda Bhd and MY EG Services Bhd (MYEG) as he expects the newly installed federal government to award the Mass Rapid Transit 3 Circle Line contracts by the first quarter of 2023 - for which Gamuda is a leading bidder for the tunnelling section — and to give the green light for MYEG to roll out the automated testing module for car driver licence. He added that Citaglobal Bhd (formerly known as WZ Satu Bhd) could also appeal as a concept-driven trading play.

Acknowledging that some investors would remain wary of GE15's dampening investment sentiment, the research firm is also recommending a list of defensive high yielders, which are not operating in politically sensitive sectors. These high yielders are also predicted to deliver market-outperforming absolute returns. They include Bermaz Auto Bhd, Hap Seng Plantations Holdings Bhd, Kim Loong Resources Bhd, Malakoff Corp Bhd, Matrix Concepts Holdings Bhd and Sunway Real Estate Investment Trust. Some of these companies are cash-rich and are likely to reward shareholders with special dividends, such as Bermaz. As Hap Seng's dividends are back-loaded, we expect chunky dividends to be announced [along with its results for the fourth quarter of financial year 2022].

He also projects that the benchmark FBM KLCI will continue to trend up towards the year end as US core inflation indicators would have peaked by then. However, there is downside risk to our end-2022 FBM KLCI target of 1,585 points should our base assumptions/hopes not all materialise - peak US inflation, the Russia-Ukraine war not worsening, and a not overly harsh winter season in the eurozone.

RETAIL INVESTOR CAPITAL PRESENTS US\$35B GROWTH OPPORTUNITY FOR SUSTAINABLE INVESTING IN MALAYSIA - STANCHART

According to Standard Chartered's Sustainable Banking Report 2022 released on Tuesday (Oct18), Malaysia could mobilise US\$35 billion (RM165 billion) in sustainable retail investments by 2030, particularly the financing of climate transition. This capital could also play a critical part in bridging funding gaps in Malaysia's other environmental, social and governance (ESG) priorities such as pollution and waste management. The report said Malaysia has high potential for growth in sustainable investing, largely due to its significant population and rising domestic wealth. Across Malaysia, 36% of investors want to put their money towards addressing climate issues. Greater access and transparency in the sustainable investment ecosystem could mobilise Malaysia's retail capital potential in reaching its carbon neutrality targets, aside from other ESG issues of concern to retail investors, such as pollution, waste management and energy security. Investors in Malaysia identified perceived low returns/higher risk (53%), accessibility (51%) and comparability (45%) as their top barriers to increasing their sustainable investments.

The report further highlights the need for investor and marketspecific barriers that need to be overcome to translate this investor interest into actual impact. According to Standard Chartered Malaysia managing director and head of consumer, private and business banking Sammeer Sharma, research showed that 72% and 86% of affluent and high net worth investors respectively in Malaysia have a high level of interest in sustainable investments, motivated by their desire to help restore the environment and hedge against ESG risks. The synergies between syariah-compliant investing and sustainable investments also present an opportunity to channel private capital towards sustainable investments. He added that a rapidly growing number of clients want their investments to make a positive impact on the environment and in society, and there is significant appetite to take ESG investment from a niche play to a mainstream investment strategy.



SC INKS REGIONAL SUPERVISORY COOPERATION DEAL

The Securities Commission (SC) has inked the IOSCO Asia-Pacific Regional Committee's (APRC) multilateral memorandum of understanding for supervisory cooperation (supervisory MMoU) at the International Organisation of Securities Commissions (IOSCO) annual meetings 2022 in Morocco recently. According to a statement by SC, given the increasing cross-border activities in capital markets within the region, this supervisory MMoU establishes, for the first time, a formal framework for regional supervisory cooperation among capital market regulators. With the signing of the supervisory MMoU, the SC now has a cooperative arrangement on supervisory matters with its regional regulatory counterparts including in Australia, Hong Kong, Japan, Singapore and Thailand. SC chairman Datuk Seri Dr Awang Adek Hussin said cross-border supervisory cooperation is a key element to enhance investor protection. He added, information-sharing with regional regulators through this platform will strengthen the SC's overall supervisory capabilities.

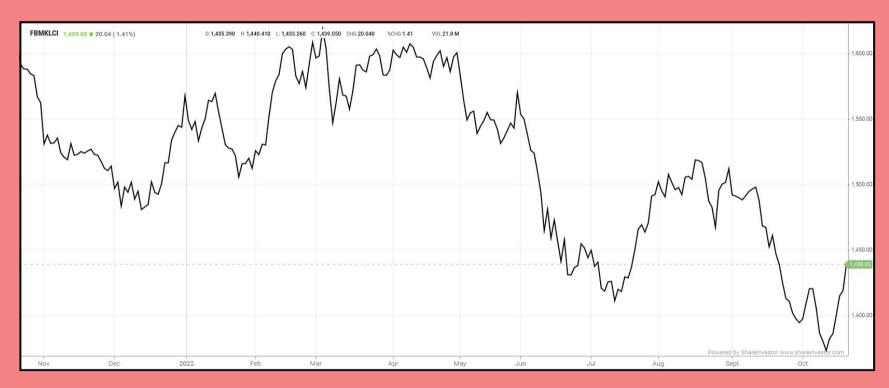
APRC chair Takashi Nagaoka congratulated the SC for being among the first signatories of the IOSCO APRC supervisory MMoU. He said, this is an important milestone that will enhance regulators' cooperation and coordination across borders. The SC has also been re-elected as a member of the board of IOSCO, the governing and standardsetting body responsible for leading the direction and standard-setting process on policy issues affecting global capital markets, for the 2022-2024 term. The SC has been a member of the IOSCO board since 2012. During the IOSCO annual meetings, global securities regulators discussed the impact of current international developments in the financial sector, including the risks and challenges to the capital market. Delegates also shared their views on a wide range of topics, including crypto and digital assets, sustainable finance, emerging risks and retail market conduct. The IOSCO is the leading international policy forum for securities regulators, where the organisation's members regulate more than 95% of the world's securities markets in 130 jurisdictions.



Publisher's Note: With reference to the article "How Heineken Beat the Odds" published in Inve\$t Issue 128, we would like to clarify that HEINEKEN's revenue is RM1.3 billion and not as stated. The error is regretted.

EYE ON THE MARKETS

This week, on Friday (210ct), the Ringgit opened at 4.7355 against the USD from 4.7115 on Monday (170ct). Meanwhile, the Ringgit was 3.3226 to the Sing Dollar on Friday (210ct). On Monday (170ct), the FBM KLCI opened at 1383.50. As at Friday (210ct) 10:00am, the FBM KLCI is up 55.61 points for the week at 1439.11. Over in US, the overnight Dow Jones Industrial Average closed down 90.22 points (-0.30%) to 30,333.59 whilst the NASDAQ shed 65.66 points (-0.61%) to 10,614.84.



KLCI 1 Year Chart



SHARE INVESTOR



Stock Markets Data At Your Fingertips

Powerful browser-based market analytics platform. Access from anywhere

> click here to start your 9 Day free trial

Invest |25

Over 5 trading days



- ShareInvestor WebPro (www.shareinvestor.com/my)
- Price > Stock Prices
 Select Market: NASDAQ / NYSE / IDX / SET / HKEX / SGX (One bourse at a time)
 select Stocks Tab

4. select Ranking Top Gainers or Top Losers (Over 5 Trading Days)
5. Mouse over Column Layout > select Edit Customs > select Name > select Last Done Price > select 5 Days Change > select 52 Weeks High > select 52 Weeks Low > Mouse Over Column Layout > select Custom

NASDAQ (USD)

Top Gainers					
Name	Last Done	Change Over 5 Days	52 Weeks High	52 Weeks Low	
BOOKING HOLDINGS INC	1,773.620	+81.490	2,715.660	1,616.850	
ASML HOLDING NV EURO.09 NY REGISTRY SHS 2012	437.270	+58.140	881.120	363.150	
NETFLIX INC	268.160	+35.650	700.989	162.710	
DAILY JOURNAL CO	286.040	+35.160	415.660	236.010	
INTUITIVE SURGICAL INC	212.000	+21.620	369.690	180.070	

Top Losers				
Name	Last Done	Change Over 5 Days	52 Weeks High	52 Weeks Low
REGENERON PHARMACEUTICALS INC	705.890	-46.670	761.045	538.010
SVB FINANCIAL GROUP	302.460	-42.610	763.220	316.040
CREDIT ACCEPTANCE CORPORATION	407.700	-42.170	703.265	421.640
POOL CORPORATION	283.920	-37.790	582.265	300.000
REPLIGEN CORP	170.950	-27.510	306.980	137.210

NYSE (USD)

rop damers					
Name	Last Done	Change Over 5 Days	52 Weeks High	52 Weeks Low	
BERKSHIRE HATHAWAY INC	413,950.100	+1190.100	544,389.260	393,012.250	
LOCKHEED MARTIN CORP	444.340	+38.380	479.990	324.228	
ELEVANCE HEALTH INC	502.220	+28.080	512.990	440.020	
CHIPOTLE MEXICAN GRILL	1,536.200	+27.790	1,895.990	1,196.280	
SEADRILL LIMITED	27.490	+26.980	28.500	24.510	

Top Losers					
Name	Last Done	Change Over 5 Days	52 Weeks High	52 Weeks Low	
NVR INC	3,959.550	-77.530	5,982.445	3,576.010	
TEXAS PACIFIC LAND CORPORATION	2,050.050	-47.900	2,108.230	946.290	
LITHIA MOTORS INC	183.090	-37.030	366.360	190.000	
GENERAC HLDGS INC	109.900	-36.530	524.310	109.050	
WATSCO INC	238.250	-33.480	314.000	233.910	

IDX (Rupiah)

Top Gaillers				
Name	Last Done	Change Over 5 Days	52 Weeks High	52 Weeks Low
GUDANG GARAM TBK.	24,675.000	+2350.000	35,350.000	22,075.000
INDO TAMBANGRAYA MEGAH TBK.	43,450.000	+950.000	45,250.000	19,025.000
INDOINTERNET TBK.	20,250.000	+850.000	25,625.000	18,300.000
ASTRA AGRO LESTARI TBK.	8,750.000	+750.000	13,400.000	7,800.000
ASURANSI BINA DANA ARTA TBK.	6,725.000	+675.000	9,275.000	5,275.000

10p Losers						
Name	Last Done	Change Over 5 Days	52 Weeks High	52 Weeks Low		
BAYAN RESOURCES TBK.	71,200.000	-1,725.000	85,000.000	23,500.000		
M CASH INTEGRASI TBK.	10,700.000	-700.000	14,975.000	8,000.000		
METROPOLITAN KENTJANA TBK.	22,250.000	-625.000	24,925.000	21,600.000		
NFC INDONESIA TBK.	12,100.000	-500.000	13,375.000	4,460.000		
UNGGUL INDAH CAHAYA TBK.	10,550.000	-450.000	14,600.000	8,725.000		

SET (Thai Baht)

Top Gainers					
Name	Last Done	Change Over 5 Days	52 Weeks High	52 Weeks Low	
INSURE	238.000	+13.000	700.000	22.000	
scc	319.000	+11.000	402.000	307.000	
DITTO	75.000	+6.000	94.000	15.500	
CBG	88.250	+5.750	126.500	80.250	
BBL	143.000	+5.500	149.000	111.000	

lop Losers				
Name	Last Done	Change Over 5 Days	52 Weeks High	52 Weeks Low
DELTA	612.000	-28.000	708.000	287.000
OHTL	420.000	-6.000	468.000	316.000
вкі	272.000	-4.000	293.000	263.000
SFP	119.500	-2.500	162.000	106.000
THG	66.750	-2.000	99.500	32.750

HKEX (HKD)

Top damers					
Name	Last Done	Change Over 5 Days	52 Weeks High	52 Weeks Low	
SHANGHAI MICROPORT MEDBOT (GROUP) C	28.200	+10.980	73.450	16.400	
REMEGEN CO LTD	44.000	+10.700	112.600	25.050	
ANGELALIGN TECHNOLOGY INC	81.000	+9.350	376.000	64.550	
BEIGENE LTD	95.750	+7.850	239.600	73.800	
ASYMCHEM LABORATORIES (TIANJIN) CO	88.950	+6.400	277.143	80.350	

Top Losers				
Name	Last Done	Change Over 5 Days	52 Weeks High	52 Weeks Low
JD.COM INC	162.000	-14.600	365.000	159.300
TENCENT HOLDINGS LIMITED	232.400	-13.800	497.294	233.600
NIO INC	87.350	-12.350	199.200	83.300
LI AUTO INC	68.700	-10.950	165.300	65.000
BAIDU INC	91.500	-10.700	178.900	90.200

SGX (SGD)

Top Gainers				
Name	Last Done	Change Over 5 Days	52 Weeks High	52 Weeks Low
DIGILIFE TECH	1.400	+0.300	2.110	1.100
PLATOCAPITAL	0.945	+0.140	1.650	0.690
UOI	6.590	+0.130	7.170	6.320
ІНН	1.820	+0.120	2.250	1.680
FIRST RESOURCES	1.440	+0.090	2.370	1.280

Top Losers				
Name	Last Done	Change Over 5 Days	52 Weeks High	52 Weeks Low
JARDINE C&C	30.810	-1.660	36.850	20.120
NIO INC. USD OV	11.070	-1.550	25.350	10.700
JMH USD	49.690	-0.580	62.100	48.290
GREAT EASTERN	17.810	-0.490	22.150	17.490
SGX	8.330	-0.400	10.130	8.300

Disclaimer: The information on this page is provided as a service to readers. It does not constitute financial advice and/or any investment recommendations. Past performance is not indicative of future results. We assume no liability for damages resulting from or arising out of the use of such information. It would be best if you did your own research to make your personal investment decisions wisely or consult a licenced investment advisor.

OBSOLETE BUDGET 2023 SETS BENCHMARK FOR NEW BUDGET 2023



Devanesan Evanson

Chief Executive Officer, Minority **Shareholders Watch** Group

oubtlessly, Budget 2023 only had a threeday lifespan between its tabling on 7 October and the dissolution of Parliament on 10 October to pave the way for the 15th General Election (GE15). Even as the electioncentric budget would become obsolete in every sense of the word, it is still worthwhile to appraise it as a benchmark for future Budget 2023, which

will come under the prerogative of whichever government comes into power postGE15.

Before we proceed to articulate the impact of Budget 2023 on Malaysia's capital markets specifically the stock market – there is a need to point out that although historical trends showed a strong tendency for the FBM KLCI to rally closer to budget day, that trend was missing this year. This is predominantly due to the US Federal Reserve's aggressive monetary tightening process, which is poised to continue, as well as bearish market sentiment stemming from domestic political

FROM THE OBSERVER



uncertainties, especially the widespread belief that the Parliament could be dissolved anytime soon after the tabling of Budget 2023.

In a way, Budget 2023 resembles Budget 2000 as the latter was tabled by the then Barisan Nasional (BN) Government on 29 October 1999, only for the Parliament to be dissolved on 11 November 1999 to make way for GE10 on 29 November 1999. BN eventually retained power in GE10. After GE10, the Parliament reconvened for a special session on 20-22 December 1999 to table a Supplementary Supply Bill to provide for Government expenditure for essentials like civil service salaries, pensions and debt services in early 2000.

Recall that Budget 2000 was re-tabled on 25 February 2000 and passed on 12 April 2000. Under Article 102 of the Federal Constitution, Parliament can authorise expenditure for a part of the year budget under the circumstances of "unusual urgency" until a Supply Bill is formally passed. Assuming that there is little change in the government after GE15, the likelihood is that most of the Budget 2023 allocations will stay with minor tweaking. However, if indeed there is a change of government, differences are likely to be made to the plans and fund allocations before the budget is tabled again.

NO REPEAT OF CUKAI MAKMUR

Given the continuing challenging fiscal situation faced by the Government, the corporate sector was braced for Budget 2023 to potentially contain corporate levies structured along similar lines to Budget 2022's one-off Cukai Makmur prosperity tax. The one-off prosperity tax was applied to companies with taxable income above RM100 million via the excess income being taxed at a higher 33% rate for the 2022 tax assessment year.

While the corporate sector did not receive any significant fiscal "goodies" in Budget 2023, the equity market will be positively biased or able to breathe a sigh of relief that there were no taxes or levies like Cukai Makmur either. Overall, numerous measures articulated in Budget 2023 support the corporate sector's operating recovery and profitability. Still, they are predominantly incremental and/or long-term and do not warrant stock/sector/market earnings adjustments at this juncture.

ESCALATING OPERATING COST

CGS-CIMB Research expects the market reaction to be neutral to negative post Budget 2023, given that there were plenty of election goodies (personal and SME tax cuts) but not significant enough to boost corporate earnings materially. "The lack of details on fiscal revenue reforms and potential dissolution of Parliament before Budget 2023 is passed (Parliament has already been dissolved on 10 October) could weigh on market sentiment," cautioned the research house earlier.

A case in point is that the Government said it plans to implement a multitiered levy for foreign workers in 2023 and re-allocate proceeds raised from this additional levy to support funding automation initiatives for employers. However, it did not provide details on the new levy rate for foreign workers. Some analysts perceive this as a negative surprise for companies with high foreign workforce, especially those in the plantation, manufacturing, services, and construction sectors. Companies involved in these industries are expected to incur higher labour costs but may not be able to pass on these higher costs to consumers.

Moreover, the Government revealed in its fiscal report that the targeted subsidy mechanism will be gradually implemented in 2023. The government has reduced the subsidy and social assistance allocation to RM42 billion in Budget 2023 from RM58.9 billion in 2022. "If targeted fuel subsidy is implemented in 2023, it is likely to raise the operating costs of businesses in 2023. (Also) it was revealed in Budget 2023 that the Government intends to introduce a carbon tax and will study the feasibility of a carbon pricing mechanism. When introduced, this could further raise operating costs," projected CGS-CIMB Research.

WINNERS & LOSERS

At a glance, a higher disposable income (via personal income tax rate reduction but partly offset by lower Bantuan Keluarga Malaysia handouts) is positive for the retail sector. The discontinuation of the one-off prosperity tax in 2023 is favourable for large corporations like banks, utilities and telcos as this will lead to a lower effective tax rate, hence boosting their net profit in 2023.

Meanwhile, the increase in stamp duty exemption to 75% from 50% for residential properties priced above RM500,000 to RM1 million for firsttime homebuyers is positive for the property sector as this will likely spur buying interest among first-time home buyers for real estate in that price range. The construction sector should also benefit from the increase in development expenditure, reaffirmation of the Mass Rapid Transit Line 3 (MRT3) and flood mitigation projects (RM15 billion till 2030, with RM700 million allocated for 2023 alone). However, there is a lack of plans to implement new large-scale contracts (there was also no mention of the High-Speed Rail contract).

The absence of any sin-excise/tax hike should offer relief for gaming players, tobacco companies and brewers. The latter two should also benefit from continued efforts to clamp down on illicit products. The Government's initiative to boost the Malaysian electrical & electronics (E&E) by encouraging industry players to move up the value chain by facilitating the expansion of global multinational (MNC) operations in Malaysia and promoting the integrated circuits (IC) chips design industry will be positive for the semiconductor sector over the longer term.

On the flip side, introducing a multi-tiered levy for foreign workers is likely to be short term pain, long-term gain plan to encourage more automation initiatives. This could be mildly negative towards foreign worker-intensive sectors like the electronic manufacturing service (EMS), construction and plantation sectors – at least for the start.

Above all else, although plenty of goodies like personal income tax cuts and cash handouts were provided in Budget 2023, these may not be significant enough to materially boost corporate earnings, given that they could be offset by plans to implement target subsidies in 2023. This, coupled with the dissolution of Parliament to make way for GE15, is very likely to further weigh down market sentiment, which is already weak. Though obsolete, Budget 2023 as enunciated will serve as a benchmark for the new Budget 2023.

INSIDER ACTIVITY

Invest |30

ON: Insider Activity shows the trades made by substantial shareholders or directors of the company. Purchases by the directors and company share buyback may indicate the share price is undervalued and brings confidence to the price trend of the share price.



ShareInvestor WebPro > Fundamental > Insider Trades > click Search tab > Select Bursa > click Stock name > scroll up and leave at <Select Counter> Type Date Range for Announcement Date > click Search

Notice Period is 09 Octob	Notice Period is 09 October - 15 October 2022								
Effective Change Date	Stock Name	Buyer/ Seller Name [Classification]	Bought / (Sold) ['000]	No. of Shares After Trade ['000]					
			Total	Total	% Held				
12 Oct 2022 - 12 Oct 2022	3A	MR TEO KWEE HOCK [SSH]	-45	40,751	8.333				
11 Oct 2022 - 11 Oct 2022	ABMB	EMPLOYEES PROVIDENT FUND BOARD [SSH]		160,392	10.361				
07 Oct 2022 - 07 Oct 2022	ABMB	EMPLOYEES PROVIDENT FUND BOARD [SSH]	1,968	160,438	10.363				
06 Oct 2022 - 06 Oct 2022	ABMB	EMPLOYEES PROVIDENT FUND BOARD [SSH]	458	158,470	10.236				
07 Oct 2022 - 07 Oct 2022	AEONCR	ABERDEEN ASSET MANAGEMENT PLC [SSH]	-14	13,035	5.106				
07 Oct 2022 - 07 Oct 2022	AEONCR	ABRDN PLC [SSH]	-14	13,035	5.106				
06 Oct 2022 - 06 Oct 2022	AEONCR	ABRDN PLC [SSH]	-10	13,049	5.111				
06 Oct 2022 - 06 Oct 2022	AEONCR	ABERDEEN ASSET MANAGEMENT PLC [SSH]	-10	13,049	5.111				
12 Oct 2022 - 12 Oct 2022	AGMO	MR TAN AIK KEONG [DIR/CEO]	100	87,358	26.88				
12 Oct 2022 - 12 Oct 2022	AGMO	MR TAN AIK KEONG [SSH]	100	87,358	26.88				
07 Oct 2022 - 07 Oct 2022	AGMO	MR TAN AIK KEONG [SSH]	120	87,258	26.849				
07 Oct 2022 - 07 Oct 2022	AGMO	MR TAN AIK KEONG [DIR/CEO]	120	87,258	26.849				
12 Oct 2022 - 13 Oct 2022	AHEALTH	DR KEE KIRK CHIN [DIR/CEO]	172	202,656	42.435				
12 Oct 2022 - 13 Oct 2022	AHEALTH	DR KEE KIRK CHIN [SSH]	172	202,656	42.435				
12 Oct 2022 - 13 Oct 2022	AHEALTH	MR KEE KIRK CHUEN [DIR/CEO]	172	198,312	41.525				
12 Oct 2022 - 13 Oct 2022	AHEALTH	MR KEE KIRK CHUEN [SSH]	172	198,312	41.525				
12 Oct 2022 - 13 Oct 2022	AHEALTH	DR KEE LOO [SSH]	172	197,375	41.329				
12 Oct 2022 - 13 Oct 2022	AHEALTH	MR KEE TAH PENG @ HEE TECK PENG [SSH]	172	197,375	41.329				
12 Oct 2022 - 13 Oct 2022	AHEALTH	XEPA HOLDINGS PTE LTD [SSH]	172	197,375	41.329				
12 Oct 2022 - 13 Oct 2022 12 Oct 2022 - 13 Oct 2022	AHEALTH	MADAM YANG LIEW FANG [SSH]	172	197,375	41.329				
		APEX HOLDINGS (PTE) LTD [SSH]	172	197,375	41.329				
12 Oct 2022 - 13 Oct 2022 13 Oct 2022 - 13 Oct 2022	AHEALTH	XEPA HOLDINGS SDN. BHD. [SSH]	172 137	194,783	40.786 6.082				
12 Oct 2022 - 12 Oct 2022	AIRPORT	KUMPULAN WANG PERSARAAN (DIPERBADANKAN) [SSH] KUMPULAN WANG PERSARAAN (DIPERBADANKAN) [SSH]	98	100,910	6.082				
05 Oct 2022 - 05 Oct 2022	AIRPORT	EMPLOYEES PROVIDENT FUND BOARD [SSH]	785	260,358	15.692				
07 Oct 2022 - 07 Oct 2022	ALLIANZ	EMPLOYEES PROVIDENT FUND BOARD [SSH]	3	13,022	7.317				
06 Oct 2022 - 06 Oct 2022	ALLIANZ	EMPLOYEES PROVIDENT FUND BOARD [SSH]	68	13,019	7.316				
05 Oct 2022 - 05 Oct 2022	ALLIANZ	EMPLOYEES PROVIDENT FUND BOARD [SSH]	20	12,950	7.277				
11 Oct 2022 - 11 Oct 2022	AMBANK	EMPLOYEES PROVIDENT FUND BOARD [SSH]	5,000	373,193	11.269				
07 Oct 2022 - 07 Oct 2022	AMBANK	EMPLOYEES PROVIDENT FUND BOARD [SSH]	3,750	368,193	11.118				
06 Oct 2022 - 06 Oct 2022	AMBANK	EMPLOYEES PROVIDENT FUND BOARD [SSH]	1,500	364,443	11.005				
05 Oct 2022 - 05 Oct 2022	AMBANK	EMPLOYEES PROVIDENT FUND BOARD [SSH]	-1,000	362,943	10.959				
07 Oct 2022 - 07 Oct 2022	AME	MR LIM YOOK KIM [SSH]	200	122,984	19.196				
07 Oct 2022 - 07 Oct 2022	AME	MR LIM YOOK KIM [DIR/CEO] 2		122,984	19.196				
07 Oct 2022 - 07 Oct 2022	AME	MR LEE CHAI [SSH] 2		122,082	19.055				
07 Oct 2022 - 07 Oct 2022	AME	MR LEE CHAI [DIR/CEO] 2		122,082	19.055				
07 Oct 2022 - 07 Oct 2022	AME	MR KANG AH CHEE [DIR/CEO]	200	120,422	18.796				
07 Oct 2022 - 07 Oct 2022	AME	MR KANG AH CHEE [SSH]	200	120,422	18.796				
07 Oct 2022 - 07 Oct 2022	AME	MR LEE SAI BOON [SSH]	200	45,518	7.105				
07 Oct 2022 - 07 Oct 2022	AME	MR LEE SAI BOON [DIR/CEO]	200	45,518	7.105				
13 Oct 2022 - 13 Oct 2022	AMEDIA	MR TAN CHIA HONG @ GAN CHIA HONG [DIR/CEO]	70	58,898	18.912				
13 Oct 2022 - 13 Oct 2022	ARTRONIQ	MR LIAW WAY GIAN [DIR/CEO]	1,170	2,561	0.806				
05 Oct 2022 - 05 Oct 2022	ASTRO	EMPLOYEES PROVIDENT FUND BOARD ("EPF") [SSH]	-77	329,763	6.324				
11 Oct 2022 - 11 Oct 2022	AYREIT	DATO' SRI TAJUDIN BIN MD ISA [DIR/CEO]	5	25	0.01				
07 Oct 2022 - 07 Oct 2022	AXREIT	EMPLOYEES PROVIDENT FUND BOARD [SSH]	-100	264,717	16.131				
06 Oct 2022 - 06 Oct 2022 05 Oct 2022 - 05 Oct 2022	AXREIT	EMPLOYEES PROVIDENT FUND BOARD [SSH] EMPLOYEES PROVIDENT FUND BOARD [SSH]	-366 -4,086	264,817 265,184	16.137 16.159				
11 Oct 2022 - 11 Oct 2022		EMPLOYEES PROVIDENT FUND BOARD [SSH] EMPLOYEES PROVIDENT FUND BOARD [SSH]	-553						
11 Oct 2022 - 11 Oct 2022 11 Oct 2022 - 11 Oct 2022	BAUTO	PRUDENTIAL PLC [SSH]	-504	200,227 63,165	17.237 5.438				
07 Oct 2022 - 17 Oct 2022	BAUTO	EMPLOYEES PROVIDENT FUND BOARD [SSH]	-330	200,780	17.285				
07 Oct 2022 - 07 Oct 2022	BAUTO	PRUDENTIAL PLC [SSH]	-338	63,669	5.481				
07 Oct 2022 - 07 Oct 2022	BAUTO	LEMBAGA TABUNG HAJI [SSH]	-338	58,310	5.02				
06 Oct 2022 - 06 Oct 2022	BAUTO	EMPLOYEES PROVIDENT FUND BOARD [SSH]	-1,000	201,111	17.313				
06 Oct 2022 - 06 Oct 2022	BAUTO	PRUDENTIAL PLC [SSH]	-100	64,007	5.51				
11 Oct 2022 - 11 Oct 2022	ВІМВ	EMPLOYEES PROVIDENT FUND BOARD [SSH]	689	301,395	13.984				
07 Oct 2022 - 07 Oct 2022	ВІМВ	EMPLOYEES PROVIDENT FUND BOARD [SSH]	971	300,705	13.952				
06 Oct 2022 - 06 Oct 2022	ВІМВ	EMPLOYEES PROVIDENT FUND BOARD [SSH]	405	299,734	13.907				
05 Oct 2022 - 05 Oct 2022	ВІМВ	EMPLOYEES PROVIDENT FUND BOARD [SSH]	107	299,330	13.888				
11 Oct 2022 - 13 Oct 2022	BONIA	MR CHIANG SANG SEM [DIR/CEO]	299	145,963	72.62				
11 Oct 2022 - 13 Oct 2022	BONIA	MR CHIANG SANG SEM [SSH]	82	133,915	66.626				
11 Oct 2022 - 12 Oct 2022	BONIA	DATO' SRI CHIANG FONG TAT [DIR/CEO]	117	1,108	0.551				
07 Oct 2022 - 07 Oct 2022	BONIA	MR CHIANG SANG SEM [DIR/CEO]	15	145,664	72.471				
07 Oct 2022 - 07 Oct 2022	BONIA	MR CHIANG SANG SEM [SSH]	15	133,833	66.585				
14 Oct 2022 - 14 Oct 2022	BORNOIL	DATUK JOSEPH LEE YOK MIN @ AMBROSE [DIR/CEO]	2,000	1,538,197	16.475				
	BORNOIL	DATUK JOSEPH LEE YOK MIN @ AMBROSE [DIR/CEO]	1,300	1,536,197					

Notice Period is 09 Octob	er – 15 Octo	ober 2022				
Effective Change Date	Stock Name	Buyer/ Seller Name [Classification]	Bought / (Sold) ['000]	After T	o. of Shares fter Trade ['000]	
			Total	Total	% Held	
13 Oct 2022 - 13 Oct 2022	BORNOIL	MT 23 RESOURCES LTD [SSH]	-7,100	498,926	5.344	
12 Oct 2022 - 12 Oct 2022	BORNOIL	DATUK JOSEPH LEE YOK MIN @ AMBROSE [DIR/CEO]	700	1,534,897	16.44	
11 Oct 2022 - 11 Oct 2022	BORNOIL	DATUK JOSEPH LEE YOK MIN @ AMBROSE [DIR/CEO]	150	1,534,197	16.433	
14 Oct 2022 - 14 Oct 2022	BPURI	DATO' NEOH SOO KEAT [SSH]	3,346	113,727	7.118	
11 Oct 2022 - 12 Oct 2022	CHINHIN	DATUK SERI CHIAU BENG TEIK JP [DIR/CEO]	615	939,520	53.098	
11 Oct 2022 - 12 Oct 2022	CHINHIN	DATUK SERI CHIAU BENG TEIK JP [SSH]	615	939,520	53.098	
06 Oct 2022 - 07 Oct 2022	CHINHIN	DATUK SERI CHIAU BENG TEIK JP [SSH]	1,057	938,905	53.063	
06 Oct 2022 - 07 Oct 2022	CHINHIN	DATUK SERI CHIAU BENG TEIK JP [DIR/CEO]	1,057	938,905	53.063	
05 Oct 2022 - 05 Oct 2022	CHINHIN	DATUK SERI CHIAU BENG TEIK JP [SSH]	2,000	937,848	53.003	
05 Oct 2022 - 05 Oct 2022	CHINHIN	DATUK SERI CHIAU BENG TEIK JP [DIR/CEO]	2,000	937,848	53.003	
13 Oct 2022 - 13 Oct 2022	CHOOBEE	SOON LIAN HUAT HOLDINGS SDN BERHAD [SSH]	2,565	106,506	54.314	
11 Oct 2022 - 11 Oct 2022	CIHLDG	DATO' SUKUMARAN S/O RAMASAMY [DIR/CEO]	18	3,692	2.279	
13 Oct 2022 - 13 Oct 2022	CIMB	KUMPULAN WANG PERSARAAN (DIPERBADANKAN) [SSH]	-844	710,258	6.78	
12 Oct 2022 - 12 Oct 2022	CIMB	KUMPULAN WANG PERSARAAN (DIPERBADANKAN) [SSH]	-94	711,103	6.79	
11 Oct 2022 - 11 Oct 2022	CIMB	EMPLOYEES PROVIDENT FUND BOARD [SSH]	3,496	1,509,625	14.41	
07 Oct 2022 - 07 Oct 2022	CIMB	EMPLOYEES PROVIDENT FUND BOARD [SSH]	6,709	1,506,129	14.38	
11 Oct 2022 - 11 Oct 2022	CIMB	KUMPULAN WANG PERSARAAN (DIPERBADANKAN) [SSH]	-979	711,197	6.79	
06 Oct 2022 - 06 Oct 2022	CIMB	EMPLOYEES PROVIDENT FUND BOARD [SSH]	6,000	1,499,420	14.32	
07 Oct 2022 - 07 Oct 2022	CIMB	KUMPULAN WANG PERSARAAN (DIPERBADANKAN) [SSH]	-1,000	712,176	6.8	
05 Oct 2022 - 05 Oct 2022	CIMB	EMPLOYEES PROVIDENT FUND BOARD [SSH]	-9,000	1,493,420	14.26	
			-			
07 Oct 2022 - 07 Oct 2022	CNOUHUA	MR CHIN KUAN HAOK @ CHEN KOH FOOK [SSH]	200	82,054	12.284	
06 Oct 2022 - 06 Oct 2022	COSMOS	MISS CHUA HUI CHEN [DIR/CEO]	-70	30	0.012	
11 Oct 2022 - 11 Oct 2022	CRG	DATO' SRI CHIANG FONG YEE [DIR/CEO]	10	276,764	34.353	
11 Oct 2022 - 11 Oct 2022	CRG	DATO' SRI CHIANG FONG YEE [SSH]	10	252,594	31.353	
07 Oct 2022 - 07 Oct 2022	CRG	DATO' SRI CHIANG FONG YEE [DIR/CEO]	10	276,754	34.352	
07 Oct 2022 - 07 Oct 2022	CRG	DATO' SRI CHIANG FONG YEE [SSH]	10	252,584	31.352	
05 Oct 2022 - 05 Oct 2022	CTOS	EMPLOYEES PROVIDENT FUND BOARD [SSH]	146	148,360	6.423	
12 Oct 2022 - 12 Oct 2022	CUSCAPI	RADIO PORT LIMITED [SSH]	4,000	47,741	5.053	
16 Jun 2022 - 14 Jul 2022	CUSCAPI	RADIO PORT LIMITED [SSH]	9,177	56,918	6.024	
12 Oct 2022 - 12 Oct 2022	CYL	TAN SRI ABU TALIB BIN OTHMAN [SSH]	-354	13,509	13.509	
12 Oct 2022 - 12 Oct 2022	CYL	TAN SRI ABU TALIB BIN OTHMAN [DIR/CEO]	-354	13,509	13.509	
11 Oct 2022 - 11 Oct 2022	CYL	TAN SRI ABU TALIB BIN OTHMAN [SSH]	-112	13,862	13.862	
11 Oct 2022 - 11 Oct 2022	CYL	TAN SRI ABU TALIB BIN OTHMAN [DIR/CEO]	-112	13,862	13.862	
12 Oct 2022 - 12 Oct 2022	CYPARK	MR CHUNG CHEE YANG [SSH]	300	60,800	10.326	
11 Oct 2022 - 11 Oct 2022	CYPARK	MR CHUNG CHEE YANG [SSH]	900	60,500	10.275	
11 Oct 2022 - 11 Oct 2022	DPHARMA	EMPLOYEES PROVIDENT FUND BOARD [SSH]	90	92,458	9.709	
07 Oct 2022 - 07 Oct 2022	DPHARMA	EMPLOYEES PROVIDENT FUND BOARD [SSH]	332	92,368	9.7	
07 Oct 2022 - 07 Oct 2022	DPHARMA	PERMODALAN NASIONAL BERHAD [SSH]	736	407,931	42.839	
07 Oct 2022 - 07 Oct 2022	DPHARMA	YAYASAN PELABURAN BUMIPUTRA [SSH]	736	407,931	42.839	
06 Oct 2022 - 06 Oct 2022	DPHARMA	EMPLOYEES PROVIDENT FUND BOARD [SSH]	82	92,037	9.665	
06 Oct 2022 - 06 Oct 2022	DPHARMA	PERMODALAN NASIONAL BERHAD [SSH]	121	407,195	42.762	
06 Oct 2022 - 06 Oct 2022	DPHARMA	YAYASAN PELABURAN BUMIPUTRA [SSH]	121	407,195	42.762	
05 Oct 2022 - 05 Oct 2022	DPHARMA	EMPLOYEES PROVIDENT FUND BOARD [SSH]	22,531	91,955	9.657	
05 Oct 2022 - 05 Oct 2022	DRBHCOM	EMPLOYEES PROVIDENT FUND BOARD [SSH]	-4,833	204,183	10.562	
05 Oct 2022 - 05 Oct 2022	DSONIC	MR CHEW BEN BEN [SSH]	-7,100	196,354	6.873	
		MR TAN YOU TIONG [SSH]	570	167,394		
12 Oct 2022 - 13 Oct 2022	ECOFIRS				7.218	
12 Oct 2022 - 13 Oct 2022	ECOFIRS	MADAM YEOH SIOK CHOO [SSH]	570	84,394		
12 Oct 2022 - 12 Oct 2022	ECOFIRS	DATO' TIONG KWING HEE [DIR/CEO]	1,500	82,112	7.022	
12 Oct 2022 - 12 Oct 2022	ECOFIRS	DATO' TIONG KWING HEE [SSH]	1,500	82,112	7.022	
11 Oct 2022 - 11 Oct 2022	ECOFIRS	MR TAN YOU TIONG [SSH]	2,000	166,824	14.267	
11 Oct 2022 - 11 Oct 2022	ECOFIRS	MADAM YEOH SIOK CHOO [SSH]	2,000	83,824	7.169	
05 Oct 2022 - 05 Oct 2022	ECONBHD	EMPLOYEES PROVIDENT FUND BOARD [SSH]	-419	123,034	8.68	
13 Oct 2022 - 13 Oct 2022	EG	DATO' KANG PANG KIANG [SSH]	21	62,689	15.317	
13 Oct 2022 - 13 Oct 2022	EG	DATO' KANG PANG KIANG [DIR/CEO]	21	62,689	15.317	
11 Oct 2022 - 11 Oct 2022	EG	DATO' TERENCE TEA YEOK KIAN [SSH]	-300	38,256	9.578	
11 Oct 2022 - 11 Oct 2022	EG	JUBILEE INDUSTRIES HOLDINGS LTD. [SSH]	-300	37,256	9.328	
11 Oct 2022 - 11 Oct 2022	EG	ACCRELIST LIMITED [SSH]	-300	37,256	9.328	
11 Oct 2022 - 11 Oct 2022	ENGTEX	NH HOLDINGS SDN. BHD. [SSH]	20,000	63,187	14.535	
11 Oct 2022 - 13 Oct 2022	FAVCO	MR MAC NGAN BOON @ MAC YIN BOON [SSH]	884	158,056	67.67	
11 Oct 2022 - 13 Oct 2022	FAVCO	MR MAC NGAN BOON @ MAC YIN BOON [DIR/CEO]	884	158,056	67.67	
11 Oct 2022 - 13 Oct 2022	FAVCO	MUHIBBAH ENGINEERING (M) BHD [SSH]	884	141,632	60.639	
07 Oct 2022 - 07 Oct 2022	FFB	EMPLOYEES PROVIDENT FUND BOARD [SSH]	-0.9	115,771	6.231	
05 Oct 2022 - 05 Oct 2022	FFB	EMPLOYEES PROVIDENT FUND BOARD [SSH]	-404	115,772	6.231	
11 Oct 2022 - 12 Oct 2022	FIAMMA	MR NGO WEE BIN [SSH]	-4,764	25,388	5.063	
06 Oct 2022 - 07 Oct 2022	FIAMMA	MR NGO WEE BIN [SSH]	-5,338	30,152	5.929	
55 OUL 2022 - 07 OUL 2022	1 ICHVIIVICA		0,000	00,102	0.723	

Disclaimer: The Information in Insider Activity is extracted from www.shareinvestor.com/fundamental/insider_trades. The information on this page is provided as a service to readers. It does not constitute financial advice and/or any investment recommendations. We assume no liability for damages resulting from or arising out of the use of such information. Whilst every effort is made to ensure accuracy, the information presented is not the official record of shareholder fillings. Readers are advised to read the original fillings on the Bursa Malaysia website at www.bursamalaysia.com







StromWatch Asia Tele:+65.9817.3378 Email: Il.stromasia@gmail.com

INSIDER ACTIVITY

FRIDAY OCT 21, 2022 Invest | 31

Notice Period is 09 Octob	er – 15 Octo	ober 2022				Notice Period is 09 Octob	ber – 15 Oct	ober 2022			
g ₁₋₁		Bought / (Sold)	After Trade			a. 1			No. of S After T	Trade	
Effective Change Date	Stock Name	Buyer/ Seller Name [Classification]	['000]	['00)0] %	Effective Change Date	Stock Name	Buyer/ Seller Name [Classification]	['000]	['00)0] %
			Total	Total	Held				Total	Total	Held
11 Oct 2022 - 12 Oct 2022	FLEXI	MR TAN KONG LEONG [DIR/CEO]	200	126,831	44.552	05 Oct 2022 - 05 Oct 2022	KLCC	EMPLOYEES PROVIDENT FUND BOARD [SSH]	22	182,689	10.119
11 Oct 2022 - 12 Oct 2022 11 Oct 2022 - 12 Oct 2022	FLEXI	TAN KONG LEONG [SSH] PHITCHAYA ARSANGKU [SSH]	200	126,831	44.552 44.552	11 Oct 2022 - 11 Oct 2022 07 Oct 2022 - 07 Oct 2022	KLK	EMPLOYEES PROVIDENT FUND BOARD [SSH] EMPLOYEES PROVIDENT FUND BOARD [SSH]	104 97	111,177	10.312
06 Oct 2022 - 07 Oct 2022	FLEXI	MR TAN KONG LEONG [DIR/CEO]	200	126,631	44.481	06 Oct 2022 - 06 Oct 2022	KLK	EMPLOYEES PROVIDENT FUND BOARD [SSH]	-419	110,976	10.293
06 Oct 2022 - 07 Oct 2022	FLEXI	TAN KONG LEONG [SSH]	200	126,631	44.481	05 Oct 2022 - 05 Oct 2022	KLK	TAN SRI DATO' SERI LEE OI HIAN [SSH]	36	515,375	47.801
06 Oct 2022 - 07 Oct 2022	FLEXI	PHITCHAYA ARSANGKU [SSH]	200	126,631	44.482	05 Oct 2022 - 05 Oct 2022	KLK	TAN SRI DATO' SERI LEE OI HIAN [DIR/CEO]	36	515,375	47.801
13 Oct 2022 - 13 Oct 2022	FPGROUP	TAN SIN KHOON [SSH]	400	214,089	39.39	05 Oct 2022 - 05 Oct 2022	KLK	EMPLOYEES PROVIDENT FUND BOARD [SSH]	10	111,394	10.332
13 Oct 2022 - 13 Oct 2022 13 Oct 2022 - 13 Oct 2022	FPGROUP	MR TAN SIN KHOON [DIR/CEO] KUMPULAN WANG PERSARAAN (DIPERBADANKAN) [KWAP]	-3,160	214,089 172,677	39.39 6.66	05 Oct 2022 - 05 Oct 2022 07 Oct 2022 - 07 Oct 2022	KLK	MR LEE JIA ZHANG [DIR/CEO] MR LIM KUANG WANG [SSH]	-50	1,242,968	0.012 48.713
13 Oct 2022 - 13 Oct 2022	GAIVIODA	[SSH]	-3,100	172,077	0.00	13 Oct 2022 - 13 Oct 2022	KPSCB	MR LEE SHEE [SSH]	621	28,097	19.007
11 Oct 2022 - 11 Oct 2022	GAMUDA	EMPLOYEES PROVIDENT FUND BOARD (EPF BOARD) [SSH]	449	359,055	13.86	11 Oct 2022 - 11 Oct 2022	KPSCB	MR LEE SHEE [SSH]	600	27,476	18.587
12 Oct 2022 - 12 Oct 2022	GAMUDA	KUMPULAN WANG PERSARAAN (DIPERBADANKAN) [KWAP] [SSH]	-2,000	175,837	6.79	12 Oct 2022 - 12 Oct 2022	KRETAM	DATUK LIM NYUK SANG @ FREDDY LIM [SSH]	-5,118	1,543,251	66.871
07 Oct 2022 - 07 Oct 2022	GAMUDA	EMPLOYEES PROVIDENT FUND BOARD (EPF BOARD) [SSH]	2,986	358,607	13.84	12 Oct 2022 - 12 Oct 2022	KRETAM	DATUK LIM NYUK SANG @ FREDDY LIM [DIR/CEO]	-5,118	1,543,251	66.871
11 Oct 2022 - 11 Oct 2022	GAMUDA	KUMPULAN WANG PERSARAAN (DIPERBADANKAN) [KWAP] [SSH]	-2,000	177,837	6.86	11 Oct 2022 - 11 Oct 2022 11 Oct 2022 - 11 Oct 2022	KSSC	MR YAP CHEE KHENG [DIR/CEO]	34	11,960	9.229
06 Oct 2022 - 06 Oct 2022	GAMUDA	EMPLOYEES PROVIDENT FUND BOARD (EPF BOARD) [SSH]	39	355,620	13.72	11 Oct 2022 - 11 Oct 2022	KSSC	MR YAP CHEE KHENG [SSH] DR LIM PANG KIAM [SSH]	80	11,960	9.229 8.799
07 Oct 2022 - 07 Oct 2022	GAMUDA	KUMPULAN WANG PERSARAAN (DIPERBADANKAN) [KWAP] [SSH]	-1,079	179,837	6.94	07 Oct 2022 - 07 Oct 2022	LAYHONG	DATO' YAP HOONG CHAI [DIR/CEO]	-17,608	287,404	38.821
13 Oct 2022 - 13 Oct 2022	GENTING	MR TAN KONG HAN [DIR/CEO]	150	1,290	0.034	07 Oct 2022 - 07 Oct 2022	LAYHONG	DATO' YAP HOONG CHAI [SSH]	-80,000	241,686	32.646
12 Oct 2022 - 12 Oct 2022	GHLSYS	MR LOH WEE HIAN [DIR/CEO]	180	112,884	9.889	07 Oct 2022 - 07 Oct 2022	LITRAK	EMPLOYEES PROVIDENT FUND BOARD [SSH]	18	33,560	6.208
12 Oct 2022 - 12 Oct 2022	GHLSYS	MR LOH WEE HIAN [SSH]	180	112,884	9.889	05 Oct 2022 - 05 Oct 2022	LITRAK	EMPLOYEES PROVIDENT FUND BOARD [SSH]	-1,345	33,542	6.205
12 Oct 2022 - 12 Oct 2022	GREATEC	DATO' TAN ENG KEE [DIR/CEO]	4	824,009	65.771	07 Oct 2022 - 07 Oct 2022	MAYBANK	EMPLOYEES PROVIDENT FUND BOARD ('EPF BOARD') [SSH] AMANAHRAYA TRUSTEES BERHAD - AMANAH SAHAM	100	928,131 3,898,870	11.853 32.555
12 Oct 2022 - 12 Oct 2022 11 Oct 2022 - 11 Oct 2022	GREATEC	DATO' TAN ENG KEE [SSH] DATUK SERI KENNETH H'NG BAK TEE [DIR/CEO]	100	824,009 3,745	65.771 1.337	12 Oct 2022 - 12 Oct 2022		BUMIPUTERA [SSH]	1,388		
07 Oct 2022 - 07 Oct 2022	GUH	DATUK SERI KENNETH HING BAK TEE [DIR/CEO] DATUK SERI KENNETH HING BAK TEE [DIR/CEO]	122	3,745	1.337	07 Oct 2022 - 07 Oct 2022	MAYBANK	EMPLOYEES PROVIDENT FUND BOARD [SSH]	2,522	1,564,454	13.063
07 Oct 2022 - 07 Oct 2022	нск	TAN SRI HII CHII KOK @ HII CHEE KOK [SSH]	500	235,675	51.844	06 Oct 2022 - 06 Oct 2022 05 Oct 2022 - 05 Oct 2022	MAYBANK	EMPLOYEES PROVIDENT FUND BOARD [SSH] EMPLOYEES PROVIDENT FUND BOARD [SSH]	3,970	1,561,932 1,557,962	13.042
07 Oct 2022 - 07 Oct 2022	нск	TAN SRI HII CHII KOK @ HII CHEE KOK [DIR/CEO]	500	235,675	51.844	07 Oct 2022 - 07 Oct 2022	MBMR	EMPLOYEES PROVIDENT FUND BOARD [SSH] EMPLOYEES PROVIDENT FUND BOARD [SSH]	46	38,661	9.89
11 Oct 2022 - 11 Oct 2022	HEVEA	MR YOONG TEIN SENG @ YONG KIAN SENG [DIR/CEO]	94	196,096	34.654	11 Oct 2022 - 11 Oct 2022	MBRIGHT	DATO' LEE WAI MUN DIMP. J.P. [SSH]	16	994,617	51.076
11 Oct 2022 - 11 Oct 2022	HEVEA	MR YOONG TEIN SENG @ YONG KIAN SENG [SSH]	94	196,096	34.654	11 Oct 2022 - 11 Oct 2022	MBRIGHT	DATO' LEE WAI MUN DIMP. J.P. [DIR/CEO]	16	994,617	51.076
11 Oct 2022 - 11 Oct 2022 11 Oct 2022 - 11 Oct 2022	HEVEA	MR YOONG HAU CHUN [DIR/CEO] MR YOONG HAU CHUN [SSH]	94	186,644	32.984	11 Oct 2022 - 11 Oct 2022	MBRIGHT	LEADING VENTURES SDN. BHD. [SSH]	16	994,617	51.076
11 Oct 2022 - 11 Oct 2022	HEVEA	MISS YOONG LI YEN [DIR/CEO]	94	185,317	32.75	11 Oct 2022 - 11 Oct 2022	MBRIGHT- WB	DATO' LEE WAI MUN DIMP. J.P. [DIR/CEO]	0.221	157,299	20.092
11 Oct 2022 - 11 Oct 2022	HEVEA	MISS YOONG LI YEN [SSH]	94	185,317	32.75	12 Oct 2022 - 12 Oct 2022	MFCB	PROFESOR DATO' DR TAN HUI MENG [DIR/CEO]	5	3,314	0.35
11 Oct 2022 - 11 Oct 2022	HLBANK	EMPLOYEES PROVIDENT FUND BOARD [SSH]	427	199,134	9.543	11 Oct 2022 - 11 Oct 2022	MIECO	DATO' SRI NG AH CHAI [DIR/CEO]	6,500	626,922	62.692
07 Oct 2022 - 07 Oct 2022	HLBANK	EMPLOYEES PROVIDENT FUND BOARD [SSH]	91	198,707	9.523	11 Oct 2022 - 11 Oct 2022	MISC	DATO' SRI NG AH CHAI [SSH]	6,500 85	626,922	5.39
06 Oct 2022 - 06 Oct 2022 07 Oct 2022 - 07 Oct 2022	HLBANK IBHD-PA	EMPLOYEES PROVIDENT FUND BOARD [SSH] TAN SRI LIM KIM HONG [DIR/CEO]	48 369	198,616 602,948	9.519 83.692	12 Oct 2022 - 12 Oct 2022	WIISC	KUMPULAN WANG PERSARAAN (DIPERBADANKAN) (KWAP) [SSH]	65	240,617	5.39
07 Oct 2022 - 07 Oct 2022	IBHD-PA	TAN SRI LIM KIM HONG [SIN/CEO]	369	602,948	83.692	07 Oct 2022 - 07 Oct 2022	MISC	EMPLOYEES PROVIDENT FUND BOARD [SSH]	8	570,174	12.77
07 Oct 2022 - 07 Oct 2022	IBHD-PA	SUMUR VENTURES SDN BHD [SSH]	369	579,719	80.468	07 Oct 2022 - 07 Oct 2022	MISC	KUMPULAN WANG PERSARAAN (DIPERBADANKAN) (KWAP) [SSH]	171	240,532	5.39
07 Oct 2022 - 07 Oct 2022	IBHD-PA	SUMURWANG SDN BHD [SSH]	369	511,391	70.983	13 Oct 2022 - 13 Oct 2022	MYEG	KUMPULAN WANG PERSARAAN (DIPERBADANKAN) [SSH]	2,000	526,976	7.085
12 Oct 2022 - 14 Oct 2022	ICON	DATO' SRI HADIAN BIN HASHIM [DIR/CEO]	3,850	90,116	3.332	11 Oct 2022 - 11 Oct 2022	MYEG	EMPLOYEES PROVIDENT FUND BOARD [SSH]	-500	462,550	6.217
11 Oct 2022 - 11 Oct 2022	IGBB	TAN CHIN NAM SDN BHD [SSH]	-1,431 -140	437,944	48.578	07 Oct 2022 - 07 Oct 2022	MYEG	EMPLOYEES PROVIDENT FUND BOARD [SSH]	1,936	463,050	6.224
05 Oct 2022 - 05 Oct 2022 11 Oct 2022 - 11 Oct 2022	IGBREIT	EMPLOYEES PROVIDENT FUND BOARD ("EPF BOARD") [SSH] EMPLOYEES PROVIDENT FUND BOARD [SSH]	5,243	413,057 854,869	9.708	06 Oct 2022 - 06 Oct 2022 07 Oct 2022 - 07 Oct 2022	MYEG	EMPLOYEES PROVIDENT FUND BOARD [SSH] KUMPULAN WANG PERSARAAN (DIPERBADANKAN) [SSH]	-1,943 322	461,114 524,976	6.196 7.056
07 Oct 2022 - 07 Oct 2022	IHH	EMPLOYEES PROVIDENT FUND BOARD [SSH]	-950	849,626	9.648	05 Oct 2022 - 05 Oct 2022	MYEG	EMPLOYEES PROVIDENT FUND BOARD [SSH]	1,516	463,056	6.221
06 Oct 2022 - 06 Oct 2022	IHH	EMPLOYEES PROVIDENT FUND BOARD [SSH]	-1,432	850,576	9.659	11 Oct 2022 - 13 Oct 2022	NCT	DATO' SRI YAP NGAN CHOY [SSH]	1,122	602,259	56.563
11 Oct 2022 - 11 Oct 2022	IJM	URUSHARTA JAMAAH SDN BHD [SSH]	1	216,858	6.16	11 Oct 2022 - 13 Oct 2022	NCT	DATO' SRI YAP NGAN CHOY [DIR/CEO]	1,122	602,259	56.563
07 Oct 2022 - 07 Oct 2022	IJM	URUSHARTA JAMAAH SDN BHD [SSH]	39	216,857	6.159	11 Oct 2022 - 13 Oct 2022	NCT	DATO' YAP FOOK CHOY [DIR/CEO]	1,122	600,340	56.383
12 Oct 2022 - 12 Oct 2022 12 Oct 2022 - 12 Oct 2022	IMPIANA	DATO' SERI ISMAIL @ FAROUK BIN ABDULLAH [DIR/CEO] DATO' SERI ISMAIL @ FAROUK BIN ABDULLAH [SSH]	-250 -250	643,821 643,821	44.576	11 Oct 2022 - 13 Oct 2022 11 Oct 2022 - 13 Oct 2022	NCT	DATO' YAP FOOK CHOY [SSH] YBG YAP CONSOLIDATED SDN. BHD. [SSH]	1,122	600,340 595,553	56.383 55.933
12 Oct 2022 - 12 Oct 2022	IMPIANA	IMPIANA SDN BHD [SSH]	-250	350,077	24.238	11 Oct 2022 - 11 Oct 2022	NESTCON	ENCIK NOR AZZAM BIN ABDUL JALIL [DIR/CEO]	-20	95	0.014
11 Oct 2022 - 11 Oct 2022	INARI	EMPLOYEES PROVIDENT FUND BOARD [SSH]	2,065	361,466	9.683	11 Oct 2022 - 11 Oct 2022	NESTLE	EMPLOYEES PROVIDENT FUND BOARD [SSH]	-29	20,966	8.941
12 Oct 2022 - 12 Oct 2022	INARI	KUMPULAN WANG PERSARAAN (DIPERBADANKAN) [SSH]	-30	351,152	9.407	07 Oct 2022 - 07 Oct 2022	NESTLE	EMPLOYEES PROVIDENT FUND BOARD [SSH]	4	20,996	8.953
12 Oct 2022 - 12 Oct 2022	INARI	MR FOO KOK SIEW [DIR/CEO]	-50	72	0.002	07 Oct 2022 - 07 Oct 2022	NESTLE	EMPLOYEES PROVIDENT FUND BOARD [SSH]	4	20,996	8.953
12 Oct 2022 - 12 Oct 2022 07 Oct 2022 - 07 Oct 2022	INNATURE	PRUDENTIAL PLC [SSH] PRUDENTIAL PLC [SSH]	-156	39,428 38,594	5.586	06 Oct 2022 - 06 Oct 2022 05 Oct 2022 - 05 Oct 2022	NESTLE NESTLE	EMPLOYEES PROVIDENT FUND BOARD [SSH] EMPLOYEES PROVIDENT FUND BOARD [SSH]	3 47	20,991	8.952 8.95
11 Oct 2022 - 11 Oct 2022	IOICORP	EMPLOYEES PROVIDENT FUND BOARD [SSH]	-1,032	642,213	10.345	12 Oct 2022 - 13 Oct 2022	NGGB	DATO' GAN KONG HIOK [SSH]	79	154,779	19.748
07 Oct 2022 - 07 Oct 2022	IOICORP	EMPLOYEES PROVIDENT FUND BOARD [SSH]	-519	643,245	10.36	07 Oct 2022 - 11 Oct 2022	NIHSIN	ENCIK SOFIYAN BIN YAHYA [DIR/CEO]	500	15,868	3.017
06 Oct 2022 - 06 Oct 2022	IOICORP	EMPLOYEES PROVIDENT FUND BOARD [SSH]	-1,612	643,764	10.365	07 Oct 2022 - 11 Oct 2022	NWP	DATO' SRI KEE SOON LING [SSH]	-50	43,852	7.73
07 Oct 2022 - 13 Oct 2022	IOIPG	MR LEE YEOW SENG [SSH]	149	3,686,789	66.957	11 Oct 2022 - 13 Oct 2022	орсом	DATO' ONG CHOO MENG [SSH]	8,121	57,738	20.688
07 Oct 2022 - 13 Oct 2022	IOIPG	MR LEE YEOW SENG [DIR/CEO]	2 700	3,686,789	66.957	05 Oct 2022 - 05 Oct 2022	PADINI	EMPLOYEES PROVIDENT FUND BOARD [SSH]	-1,645	36,764	5.588
12 Oct 2022 - 12 Oct 2022 12 Oct 2022 - 12 Oct 2022	JADEM	CHONG WEI CHUAN [DIR/CEO] CHONG WEI CHUAN [DIR/CEO]	2,700 1,735	13,443 12,478	3.211 2.981	11 Oct 2022 - 11 Oct 2022 07 Oct 2022 - 07 Oct 2022	PBBANK PBBANK	EMPLOYEES PROVIDENT FUND BOARD [SSH] EMPLOYEES PROVIDENT FUND BOARD [SSH]	2,388 6,000	2,865,364 2,862,976	14.76
11 Oct 2022 - 11 Oct 2022	JADEM	CHONG WEI CHUAN [DIR/CEO]	2,000	10,743	2.566	06 Oct 2022 - 06 Oct 2022	PBBANK	EMPLOYEES PROVIDENT FUND BOARD [SSH]	11,430	2,856,976	14.72
07 Oct 2022 - 07 Oct 2022	JAG	DATO' NG AIK KEE [SSH]	500	151,741	25.519	05 Oct 2022 - 05 Oct 2022	PBBANK	EMPLOYEES PROVIDENT FUND BOARD [SSH]	-11,403	2,845,546	14.66
11 Oct 2022 - 13 Oct 2022	KAB	KINGTON TONG KUM LOONG [SSH]	2,744	236,593	13.09	11 Oct 2022 - 11 Oct 2022	PCHEM	EMPLOYEES PROVIDENT FUND BOARD ("EPF BOARD") [SSH]	-7,808	646,637	8.083
12 Oct 2022 - 12 Oct 2022	KABEY	DATIN CHAN PEY KHENG [DIR/CEO]	3,321	12,736	0.705	07 Oct 2022 - 07 Oct 2022	PCHEM	EMPLOYEES PROVIDENT FUND BOARD ("EPF BOARD") [SSH]	1,304	654,445	8.181
12 Oct 2022 - 12 Oct 2022 12 Oct 2022 - 13 Oct 2022	KAREX	MADAM GOH YIN [SSH] DR ROSHAYATI BINTI BASIR [SSH]	25 26	140,438 170,844	13.331	06 Oct 2022 - 06 Oct 2022 07 Oct 2022 - 07 Oct 2022	PCHEM	EMPLOYEES PROVIDENT FUND BOARD ("EPF BOARD") [SSH] MR LOO HOOI KEAT [DIR/CEO]	-8,014 50	653,141 106,412	8.164 17.641
12 Oct 2022 - 13 Oct 2022	KFIMA	DATIN ROZILAWATI BINTI HAJI BASIR [DIR/CEO]	26	170,844	60.533	07 Oct 2022 - 07 Oct 2022	PELIKAN	MR LOO HOO! KEAT [SSH]	50	106,273	17.618
12 Oct 2022 - 13 Oct 2022	KFIMA	PUAN ROZANA ZETI BINTI BASIR [DIR/CEO]	26	170,844	60.533	11 Oct 2022 - 11 Oct 2022	PETGAS	EMPLOYEES PROVIDENT FUND BOARD [SSH]	494	285,136	14.41
12 Oct 2022 - 13 Oct 2022	KFIMA	PUAN ROZANA ZETI BINTI BASIR [SSH]	26	170,844	60.533	07 Oct 2022 - 07 Oct 2022	PETGAS	EMPLOYEES PROVIDENT FUND BOARD [SSH]	452	284,643	14.385
12 Oct 2022 - 13 Oct 2022	KFIMA	BHR ENTERPRISE SDN BHD [SSH]	26	150,190	53.215	06 Oct 2022 - 06 Oct 2022	PETGAS	EMPLOYEES PROVIDENT FUND BOARD [SSH]	5	284,192	14.362
07 Oct 2022 - 11 Oct 2022	KFIMA KFIMA	PUAN ROZANA ZETI BINTI BASIR [DIR/CEO]	16	170,818	60.524	05 Oct 2022 - 05 Oct 2022	PETGAS PGB	EMPLOYEES PROVIDENT FUND BOARD [SSH]	-23 -50	284,187 48,677	14.362
07 Oct 2022 - 11 Oct 2022 07 Oct 2022 - 11 Oct 2022	KFIMA	DR ROSHAYATI BINTI BASIR [SSH] PUAN ROZANA ZETI BINTI BASIR [SSH]	16 16	170,818	60.524	07 Oct 2022 - 07 Oct 2022 19 Sep 2022 - 21 Sep 2022	PGB	EXPORT-IMPORT BANK OF MALAYSIA BERHAD [SSH] EXPORT-IMPORT BANK OF MALAYSIA BERHAD [SSH]	-50 -150	48,677	8.055 8.063
07 Oct 2022 - 11 Oct 2022	KFIMA	DATIN ROZILAWATI BINTI HAJI BASIR [DIR/CEO]	16	170,818	60.524	11 Oct 2022 - 11 Oct 2022	PPB	EMPLOYEES PROVIDENT FUND BOARD [SSH]	433	146,583	10.304
07 Oct 2022 - 11 Oct 2022	KFIMA	BHR ENTERPRISE SDN BHD [SSH]	16	150,163	53.206	07 Oct 2022 - 07 Oct 2022	PPB	EMPLOYEES PROVIDENT FUND BOARD [SSH]	15	146,150	10.273
06 Oct 2022 - 06 Oct 2022	ККВ	DATO SRI KHO KAK BENG [DIR/CEO]	6	117,838	40.813	06 Oct 2022 - 06 Oct 2022	PPB	EMPLOYEES PROVIDENT FUND BOARD [SSH]	-108	146,135	10.272
06 Oct 2022 - 06 Oct 2022	KKB	DATO SRI KHO KAK BENG [SSH]	6	117,350	40.644	11 Oct 2022 - 11 Oct 2022	QL	EMPLOYEES PROVIDENT FUND BOARD [SSH]	0.9	128,673	5.287
06 Oct 2022 - 06 Oct 2022 06 Oct 2022 - 06 Oct 2022	KKB	MADAM KHO POH LIN [DIR/CEO] MR KHO POK TONG [DIR/CEO]	6	113,509	39.313 39.178	05 Oct 2022 - 05 Oct 2022 06 Oct 2022 - 06 Oct 2022	QL RCECAP	EMPLOYEES PROVIDENT FUND BOARD [SSH] TAN SRI AZMAN HASHIM [SSH]	6,084	128,672	5.287 58.636
06 Oct 2022 - 06 Oct 2022 06 Oct 2022 - 06 Oct 2022	KKB	MR KHO POK TONG [DIR/CEO] MR KHO POK TONG [SSH]	6	113,116	39.178	06 Oct 2022 - 06 Oct 2022 06 Oct 2022 - 06 Oct 2022	RCECAP	CEMPAKA EMPAYAR SDN BHD [SSH]	240	429,435 394,039	58.636
06 Oct 2022 - 06 Oct 2022	ККВ	MADAM KHO POH LIN [SSH]	6	112,909	39.106	06 Oct 2022 - 06 Oct 2022	RCECAP	AMCORP GROUP BERHAD [SSH]	240	394,039	53.802
06 Oct 2022 - 06 Oct 2022	KKB	DATIN SRI LIEW MOI FAH [SSH]	6	112,587	38.995	06 Oct 2022 - 06 Oct 2022	RCECAP	CLEAR GOAL SDN BHD [SSH]	240	394,039	53.802
06 Oct 2022 - 06 Oct 2022	KKB	MADAM KHO POH JOO [SSH]	6	112,483	38.959	11 Oct 2022 - 11 Oct 2022	REVENUE	ENCIK NOR AZZAM BIN ABDUL JALIL [DIR/CEO]	-10	110	0.023
06 Oct 2022 - 06 Oct 2022	KKB	KHO KAK BENG HOLDING COMPANY SDN. BHD. [SSH]	6	112,291	38.892	13 Oct 2022 - 13 Oct 2022	RHBBANK	KUMPULAN WANG PERSARAAN (DIPERBADANKAN) [SSH]	1,324	227,487	5.401
05 Oct 2022 - 05 Oct 2022	KLCC	EMPLOYEES PROVIDENT FUND BOARD [SSH]	22	182,689	10.119	12 Oct 2022 - 12 Oct 2022	RHBBANK	KUMPULAN WANG PERSARAAN (DIPERBADANKAN) [SSH]	191	226,163	5.369



Notice Period is 09 October – 15 October 2022								
Effective Change Date	Stock Name	Buyer/ Seller Name [Classification]	Bought / (Sold) ['000]	No. of Shares After Trade ['000]				
			Total	Total	Held			
07 Oct 2022 - 07 Oct 2022	RHBBANK	EMPLOYEES PROVIDENT FUND BOARD [SSH]	586	1,733,666	41.159			
11 Oct 2022 - 11 Oct 2022	RHBBANK	KUMPULAN WANG PERSARAAN (DIPERBADANKAN) [SSH]		225,972	5.365			
06 Oct 2022 - 06 Oct 2022	RHBBANK	EMPLOYEES PROVIDENT FUND BOARD [SSH] 3		1,733,079	41.145			
07 Oct 2022 - 07 Oct 2022	RHBBANK	KUMPULAN WANG PERSARAAN (DIPERBADANKAN) [SSH]	60	225,576	5.355			
05 Oct 2022 - 05 Oct 2022	RHBBANK	EMPLOYEES PROVIDENT FUND BOARD [SSH]	126	1,730,079	41.074			
11 Oct 2022 - 11 Oct 2022	SAPIND	MR KOH KOK HOOI [SSH]	1	5,491	7.545			
07 Oct 2022 - 07 Oct 2022	SAPIND	MR KOH KOK HOOI [SSH]	5	5,490	7.543			
11 Oct 2022 - 11 Oct 2022	SCICOM	KRISHNAN A/L C K MENON [DIR/CEO]	100	69,553	19.567			
11 Oct 2022 - 11 Oct 2022	SCICOM	KRISHNAN A/L C K MENON [SSH]	100	69,553	19.567			
11 Oct 2022 - 11 Oct 2022	SDRED	MR LOONG CHING HONG [DIR/CEO]	14	2,671	0.627			
06 Oct 2022 - 06 Oct 2022	SDRED	MR LOONG CHING HONG [DIR/CEO]	1	2,657	0.62			
11 Oct 2022 - 11 Oct 2022	SDS	MR TAN KIM SENG [SSH]	190	102,822	25.101			
11 Oct 2022 - 11 Oct 2022	SDS	MR TAN KIM SENG [DIR/CEO]	190	102,822	25.101			
12 Oct 2022 - 12 Oct 2022	SEG	RODNEY CHADWICK MUSE [SSH]	-18,600	823,860	67.242			
12 Oct 2022 - 12 Oct 2022	SEG	HAL INVESTMENTS (ASIA) LTD [SSH]	-18,600	823,860	67.242			
12 Oct 2022 - 12 Oct 2022	SEG	NAVIS ASIA FUND VI G.P. LTD [SSH]	-18,600	823,860	67.242			
				-				
12 Oct 2022 - 12 Oct 2022	SEG	PINNACLE HERITAGE SOLUTIONS SDN BHD [SSH]	-18,600	823,860	67.243			
12 Oct 2022 - 12 Oct 2022	SEG	NAVIS GP INVESTMENT HOLDCO LTD [SSH]	-18,600	823,860	67.242			
12 Oct 2022 - 12 Oct 2022	SEG	HAL TRUST [SSH]	-18,600	823,860	67.242			
12 Oct 2022 - 12 Oct 2022	SEG	DATO' SRI NICHOLAS RUPERT HEYLETT BLOY [DIR/CEO]	-18,600	823,860	67.242			
12 Oct 2022 - 12 Oct 2022	SEG	SMARTUNI 1 LTD [SSH]	-18,600	823,860	67.242			
12 Oct 2022 - 12 Oct 2022	SEG	TAN SRI HII CHII KOK @ HII CHEE KOK [DIR/CEO]	-18,600	823,860	67.243			
12 Oct 2022 - 12 Oct 2022	SEG	TAN SRI HII CHII KOK @ HII CHEE KOK [SSH]	-18,600	823,860	67.243			
12 Oct 2022 - 12 Oct 2022	SEG	DATO' SRI NICHOLAS RUPERT HEYLETT BLOY [SSH]	-18,600	823,860	67.242			
12 Oct 2022 - 12 Oct 2022	SEG	RICHARD ELLETSON FOYSTON [SSH]	-18,600	823,860	67.242			
12 Oct 2022 - 12 Oct 2022	SEG	HAL HOLDING N.V. [SSH]	-18,600	823,860	67.242			
12 Oct 2022 - 12 Oct 2022	SEG	NAVIS CAPITAL PARTNERS LIMITED [SSH]		823,860	67.242			
07 Oct 2022 - 07 Oct 2022	SIME	EMPLOYEES PROVIDENT FUND BOARD [SSH]	1,473	666,175	9.783			
06 Oct 2022 - 06 Oct 2022	SIME	EMPLOYEES PROVIDENT FUND BOARD [SSH]	-1,266	664,702	9.761			
06 Oct 2022 - 06 Oct 2022	SIME	AMANAHRAYA TRUSTEES BERHAD - AMANAH SAHAM BUMIPUTERA [SSH]		2,710,000	39.795			
05 Oct 2022 - 05 Oct 2022	SIME	EMPLOYEES PROVIDENT FUND BOARD [SSH]	17,025	665,968	9.78			
05 Oct 2022 - 06 Oct 2022	SIME	KUMPULAN WANG PERSARAAN (DIPERBADANKAN) [SSH]	1,453	530,465	7.79			
13 Oct 2022 - 13 Oct 2022	SKPRES	KUMPULAN WANG PERSARAAN (DIPERBADANKAN) [SSH] 1,		131,722	8.431			
12 Oct 2022 - 12 Oct 2022	SKPRES	KUMPULAN WANG PERSARAAN (DIPERBADANKAN) [SSH] 3		130,722	8.367			
11 Oct 2022 - 11 Oct 2022	SKPRES	KUMPULAN WANG PERSARAAN (DIPERBADANKAN) [SSH] 4		130,683	8.364			
07 Oct 2022 - 07 Oct 2022	SKPRES	KUMPULAN WANG PERSARAAN (DIPERBADANKAN) [SSH] 1		130,637	8.362			
11 Oct 2022 - 11 Oct 2022	SNC	DATO' GOH SOO WEE [SSH]	5,200	65,379	28.214			
11 Oct 2022 - 11 Oct 2022	SNC	DATO' GOH SOO WEE [DIR/CEO]	5,200	65,379	28.214			
11 Oct 2022 - 11 Oct 2022	SNC	MAYAPADA CAPITAL SDN BHD [SSH]	5,200	64,089	27.657			
11 Oct 2022 - 11 Oct 2022	SNC	MR TEH KOK LIANG [DIR/CEO]	5,200	64,089	27.657			
11 Oct 2022 - 11 Oct 2022	SNC	MR TEH KOK LIANG [SSH]	5,200	64,089	27.657			
11 Oct 2022 - 11 Oct 2022	SUNWAY	EMPLOYEES PROVIDENT FUND BOARD [SSH]	-125	406,196	8.31			
06 Oct 2022 - 06 Oct 2022	SUNWAY	EMPLOYEES PROVIDENT FUND BOARD [SSH]	-50	406,322	8.31			
07 Oct 2022 - 12 Oct 2022	SWIFT	MR LOO HOOI KEAT [SSH]	-50	342,153	38.646			
07 Oct 2022 - 12 Oct 2022	SWIFT	MR LOO HOOI KEAT [SSH] MR LOO HOOI KEAT [DIR/CEO]	86	342,153	38.646			
	TAFI		260	200,384	52.813			
11 Oct 2022 - 12 Oct 2022		DATO' SRI WONG SZE CHIEN [SSH]						
11 Oct 2022 - 12 Oct 2022	TAFI	DATO' SRI WONG SZE CHIEN [DIR/CEO]	260	200,384	52.813			
11 Oct 2022 - 11 Oct 2022	TAFI-WA	DATO' SRI WONG SZE CHIEN [DIR/CEO]	258	20,099	32.435			
11 Oct 2022 - 11 Oct 2022	TAKAFUL	EMPLOYEES PROVIDENT FUND BOARD [SSH]	335	102,778	12.275			
07 Oct 2022 - 07 Oct 2022	TAKAFUL	EMPLOYEES PROVIDENT FUND BOARD [SSH]	358	102,443	12.235			
06 Oct 2022 - 06 Oct 2022	TAKAFUL	EMPLOYEES PROVIDENT FUND BOARD [SSH]	-36	102,085	12.192			
05 Oct 2022 - 05 Oct 2022	TAKAFUL	EMPLOYEES PROVIDENT FUND BOARD [SSH]	113	102,121	12.196			
13 Oct 2022 - 13 Oct 2022	TAMBUN	MR TEH KIAK SENG [DIR/CEO]	90	211,800	48.22			
11 Oct 2022 - 12 Oct 2022	TAMBUN	MR TEH KIAK SENG [DIR/CEO]	142	211,709	48.2			
07 Oct 2022 - 07 Oct 2022	TAMBUN	MR TEH KIAK SENG [DIR/CEO]	360	211,568	48.16			
13 Oct 2022 - 13 Oct 2022	TIMECOM	KUMPULAN WANG PERSARAAN (DIPERBADANKAN) ("KWAP") [SSH]	1,000	102,245	5.567			
11 Oct 2022 - 11 Oct 2022	TIMECOM	EMPLOYEES PROVIDENT FUND BOARD [SSH]	-856	141,187	7.687			
07 Oct 2022 - 07 Oct 2022	TIMECOM	EMPLOYEES PROVIDENT FUND BOARD [SSH]	-808	142,043	7.734			
11 Oct 2022 - 11 Oct 2022	TIMECOM	KUMPULAN WANG PERSARAAN (DIPERBADANKAN) ("KWAP") [SSH]	1,000	101,245	5.513			
06 Oct 2022 - 06 Oct 2022	TIMECOM	EMPLOYEES PROVIDENT FUND BOARD [SSH]	-3,190	142,851	7.778			
06 Oct 2022 - 06 Oct 2022	TITIJYA	MR LIM POH YIT [DIR/CEO]	15,946	831,066	62.025			
06 Oct 2022 - 06 Oct 2022	TITIJYA	MR LIM POH YIT [SSH]	15,946	831,066	62.025			
06 Oct 2022 - 06 Oct 2022	TITIJYA	MISS LIM PUAY FUNG [SSH]	15,946	765,455	57.129			

Notice Period is 09 Octob	er – 15 Octo	ober 2022			
Effective Change Date	Stock Name	Buyer/ Seller Name [Classification]	Bought / (Sold) ['000]	No. of Shares After Trade ['000]	
	- Tunic		Total	Total	% Held
06 Oct 2022 - 06 Oct 2022	TITIJYA	MISS LIM PUAY FUNG [DIR/CEO]	15,946	765,455	57.129
06 Oct 2022 - 06 Oct 2022	TITIJYA	TAN SRI SYED MOHD YUSOF BIN TUN SYED NASIR [DIR/CEO]	120	955	0.072
13 Oct 2022 - 13 Oct 2022	ТМ	KUMPULAN WANG PERSARAAN (DIPERBADANKAN) [SSH] 2,8		392,908	10.374
11 Oct 2022 - 11 Oct 2022	ТМ	EMPLOYEE PROVIDENT FUND BOARD (EPF BOARD) [SSH]	-3,035	634,042	16.74
12 Oct 2022 - 12 Oct 2022	ТМ	KUMPULAN WANG PERSARAAN (DIPERBADANKAN) [SSH]	710	390,078	10.298
07 Oct 2022 - 07 Oct 2022	ТМ	EMPLOYEE PROVIDENT FUND BOARD (EPF BOARD) [SSH]	-151	637,076	16.82
11 Oct 2022 - 11 Oct 2022	ТМ	KUMPULAN WANG PERSARAAN (DIPERBADANKAN) [SSH]	1,000	389,368	10.28
06 Oct 2022 - 06 Oct 2022	ТМ	EMPLOYEE PROVIDENT FUND BOARD (EPF BOARD) [SSH]	-2,706	637,227	16.824
05 Oct 2022 - 05 Oct 2022	ТМ	EMPLOYEE PROVIDENT FUND BOARD (EPF BOARD) [SSH]	-2,222	639,933	16.895
06 Oct 2022 - 11 Oct 2022	TOPGLOV	TAN SRI DR LIM WEE CHAI [DIR/CEO]	5,500	2,914,535	36.399
06 Oct 2022 - 11 Oct 2022	TOPGLOV	TAN SRI DR LIM WEE CHAI [SSH]	5,500	2,914,535	36.399
06 Oct 2022 - 11 Oct 2022	TOPGLOV	PUAN SRI TONG SIEW BEE [SSH]	5,500	2,914,535	36.399
06 Oct 2022 - 11 Oct 2022	TOPGLOV	MR LIM HOOI SIN [SSH]	5,500	2,914,335	36.397
06 Oct 2022 - 11 Oct 2022	TOPGLOV	MR LIM HOOI SIN [DIR/CEO]	5,500	2,914,335	36.397
06 Oct 2022 - 11 Oct 2022	TOPGLOV	MR LIM JIN FENG [SSH]	5,500	2,814,473	35.149
14 Oct 2022 - 14 Oct 2022	TSH	TAN AIK PEN [DIR/CEO]	500	312,299	22.628
13 Oct 2022 - 13 Oct 2022	TSH	TAN AIK PEN [SSH]	500	311,799	22.591
13 Oct 2022 - 13 Oct 2022	TSH	TAN AIK PEN [DIR/CEO]	500	311,799	22.591
12 Oct 2022 - 12 Oct 2022	TSH	TAN AIK PEN [SSH]	500	311,299	22.555
12 Oct 2022 - 12 Oct 2022	TSH	TAN AIK PEN [DIR/CEO]	500	311,299	22.555
11 Oct 2022 - 11 Oct 2022	TSH	TAN AIK PEN [SSH]	500	310,799	22.519
11 Oct 2022 - 11 Oct 2022	TSH	TAN AIK PEN [DIR/CEO]	500	310,799	22.519
07 Oct 2022 - 07 Oct 2022	TSH	TAN AIK PEN [SSH]	500	310,299	22.483
06 Oct 2022 - 11 Oct 2022	TWL	MISS TAN LEE CHIN [SSH]	18,797	1,053,158	28.233
06 Oct 2022 - 11 Oct 2022	TWL	DATIN SEK CHIAN NEE [DIR/CEO]	18,797	1,053,158	28.233
06 Oct 2022 - 11 Oct 2022	TWL	TWL CAPITAL BERHAD [SSH]	18,797	1,053,158	28.234
06 Oct 2022 - 11 Oct 2022	TWL	DATO TAN WEI LIAN [DIR/CEO]	18,797	1,053,158	28.233
06 Oct 2022 - 11 Oct 2022	TWL	DATIN SEK CHIAN NEE [SSH]	18,797	1,053,158	28.233
06 Oct 2022 - 11 Oct 2022	TWL	DATO' TAN WEI LIAN [SSH]	18,797	1,053,158	28.233
06 Oct 2022 - 11 Oct 2022 12 Oct 2022 - 12 Oct 2022	UCHITEC	MISS TAN LEE CHIN [DIR/CEO]	18,797	1,053,158 23,415	5.15
		PRUDENTIAL PLC [SSH] PRUDENTIAL PLC [SSH]		-	
07 Oct 2022 - 07 Oct 2022 12 Oct 2022 - 12 Oct 2022	UCHITEC		200 59	23,315	5.13
12 Oct 2022 - 12 Oct 2022	UMCCA	DATO' SRI TEE LIP SIN [DIR/CEO] MR TEE CHENG HUA [DIR/CEO]	59	49,348 43,556	20.764
12 Oct 2022 - 12 Oct 2022	UMCCA	PROSPER CAPITAL HOLDINGS SDN BHD [SSH]	59	25,137	11.983
11 Oct 2022 - 11 Oct 2022	UMCCA	DATO' SRI TEE LIP SIN [DIR/CEO]	41	49,289	23.497
11 Oct 2022 - 11 Oct 2022	UMCCA	MR TEE CHENG HUA [DIR/CEO]	41	43,497	20.736
11 Oct 2022 - 11 Oct 2022	UMCCA	PROSPER CAPITAL HOLDINGS SDN BHD [SSH]	41	25,078	11.955
07 Oct 2022 - 07 Oct 2022	UMCCA	DATO' SRI TEE LIP SIN [DIR/CEO]	0.5	49,248	23.477
07 Oct 2022 - 07 Oct 2022	UMCCA	MR TEE CHENG HUA [DIR/CEO]	0.5	43,456	20.716
07 Oct 2022 - 07 Oct 2022	UMCCA	PROSPER CAPITAL HOLDINGS SDN BHD [SSH]	0.5	25,037	11.935
05 Oct 2022 - 05 Oct 2022	UMW	EMPLOYEES PROVIDENT FUND BOARD [SSH]	-2,921	146,178	12.512
11 Oct 2022 - 11 Oct 2022	UTDPLT	EMPLOYEES PROVIDENT FUND BOARD [SSH]	-279	35,706	8.608
07 Oct 2022 - 07 Oct 2022	UTDPLT	EMPLOYEES PROVIDENT FUND BOARD [SSH]	-264	35,706	8.676
06 Oct 2022 - 06 Oct 2022	UTDPLT	EMPLOYEES PROVIDENT FUND BOARD [SSH]	-204	35,831	8.638
06 Oct 2022 - 07 Oct 2022	UTDPLT	DATO' MOHAMAD NASIR BIN AB. LATIF [DIR/CEO]	5	50	0.012
05 Oct 2022 - 05 Oct 2022	UTDPLT	EMPLOYEES PROVIDENT FUND BOARD [SSH]	1,033	36,037	8.688
11 Oct 2022 - 11 Oct 2022	UWC	EMPLOYEES PROVIDENT FUND BOARD [SSH]	29	76,417	6.938
07 Oct 2022 - 07 Oct 2022	UWC	EMPLOYEES PROVIDENT FUND BOARD [SSH]	104	76,388	6.936
12 Oct 2022 - 14 Oct 2022	VS-WB	MR BEH CHERN WEI [DIR/CEO]	-12,820	19,970	2.624
11 Oct 2022 - 11 Oct 2022	WILLOW	MR WONG AH CHIEW [DIR/CEO]	23	275,127	56.752
11 Oct 2022 - 11 Oct 2022	WILLOW	MR WONG AH CHIEW [SSH]	23	275,127	56.752
11 Oct 2022 - 11 Oct 2022	WPRTS	EMPLOYEES PROVIDENT FUND BOARD [SSH]	98	294,343	8.632
07 Oct 2022 - 07 Oct 2022	YINSON	EMPLOYEES PROVIDENT FUND BOARD [SSH]	5	482,374	16.631
11 Oct 2022 - 11 Oct 2022	YINSON	KUMPULAN WANG PERSARAAN (DIPERBADANKAN) [SSH]	-600	215,357	7.425
06 Oct 2022 - 06 Oct 2022	YINSON	EMPLOYEES PROVIDENT FUND BOARD [SSH]	554	482,369	16.631
12 Oct 2022 - 12 Oct 2022	YSPSAH	MR CHIN CHEW MUN [DIR/CEO]	10	10	0.007
13 Oct 2022 - 13 Oct 2022	YTL	PUAN SRI DATIN TAN KAI YONG @ TAN KAY NEONG [SSH]	-475,333	5,646,535	51.499
13 Oct 2022 - 14 Oct 2022	YTL	DATO' YEOH SOO KENG [DIR/CEO]	1,913	60,799	0.554
13 Oct 2022 - 13 Oct 2022	YTLPOWR	PUAN SRI DATIN TAN KAI YONG @ TAN KAY NEONG [SSH]	-307,785	5,330,818	65.795
11 Oct 2022 - 14 Oct 2022	YTLPOWR	DATO' YEOH SOO KENG [DIR/CEO]	2,958	20,197	0.249
06 Oct 2022 - 06 Oct 2022	ZECON	DATUK HAJI ZAINAL ABIDIN BIN HAJI AHMAD [DIR/CEO]	10	63,616	43.158
06 Oct 2022 - 06 Oct 2022	ZECON	DATUK HAJI ZAINAL ABIDIN BIN HAJI AHMAD [SSH]	10	63,616	39.158
13 001 2022 00 001 2022		The Commendation of the Armen [55]		55,510	55.150


Disclaimer: The Information in Insider Activity is extracted from www.shareinvestor.com/fundamental/insider_trades. The information on this page is provided as a service to readers. It does not constitute financial advice and/or any investment recommendations. We assume no liability for damages resulting from or arising out of the use of such information. Whilst every effort is made to ensure accuracy, the information presented is not the official record of shareholder filings. Readers are advised to read the original filings on the Bursa Malaysia website at www.bursamalaysia.com





AFFIN BANK BERHAD

On behalf of the Board of Affin Bank Berhad (AFFIN), Affin Hwang IB wishes to announce that the additional listing application for the listing of and quotation for up to 255,285,502 new ABB Shares on the Main Market of Bursa Malaysia Securities Berhad (Bursa Securities) in relation to the 5th DRP has been submitted to Bursa Securities on 19 October 2022.



DAYANG ENTERPRISE HOLDINGS BERHAD

The Board of Directors of Dayang Enterprise Holdings Berhad (DAYANG) is pleased to announce that its whollyowned subsidiary company, Dayang Enterprise Sdn Bhd ("DESB"), has

been awarded a contract amendment and extension for the Provision of Offshore Maintenance, Construction and Modification (MCM) Services from PETRONAS Carigali Sdn Bhd (PCSB). The value of the Contract is based on work orders issued by PETRONAS Carigali Sdn Bhd (PCSB) throughout the extended contract duration effective from 20 September 2022 until 31 December 2023. Risk factors affecting the Contract Amendment and Extension include execution risks such as availability of skilled manpower and materials, changes in prices of materials, changes in political, economic and regulatory conditions. DESB shall ensure strict compliance with the safety and operational procedures in the execution of contract requirements. The Contract Amendment and Extension will have no effect on the issued capital of the Company and is expected to contribute to the earnings of DEHB over the duration of the Contract.



EKOVEST BERHAD

Ekovest Berhad (EKOVEST) wishes to announce that in accordance

with Paragraph 10.09 and Practice Note 12 of the Main Market Listing Requirements of Bursa Malaysia Securities Berhad on Recurrent Related Party Transactions of a Revenue or Trading Nature ("RRPTs"), the Board of Directors of EKOVEST proposes to seek Shareholders' approval for the proposed renewal of shareholders' mandate for EKOVEST and its subsidiaries to enter into RRPTs at the forthcoming 37th Annual General Meeting ("37th AGM") of the Company.

At the 36th Annual General Meeting held on 13 December 2021, the Shareholders of the Company had granted a mandate for EKOVEST and its subsidiaries to enter into RRPTs. The said mandate if not renewed will lapse at the conclusion of the forthcoming 37th AGM.

The proposed renewal of the mandate will take effect from the date of passing the relevant resolution at the forthcoming 37th AGM until the conclusion of the next Annual General Meeting in 2023. A Circular to Shareholders of EKOVEST setting out the details of the above proposal and the resolution pertaining thereto will be dispatched to the Shareholders in due course.



FM GLOBAL LOGISTICS HOLDINGS BERHAD

The Board of Directors of FM Global Logistics Holdings Berhad (FM) wishes to announce that

the Company proposes to seek the approval of the shareholders on the Proposed Renewal of Shareholders' Mandate for Share Buy-Back at the forthcoming 26th Annual General Meeting. A Statement to Shareholders in relation to the above will be issued to the shareholders of the Company in due course.

ICON OFFSHORE

ICON OFFSHORE BERHAD

Circular to shareholders in relation to the proposed disposal of 'PERISAI PACIFIC 101', a Jack-Up Rig by Icon Caren (L) Inc, a wholly-owned subsidiary of Icon Fleet Sdn Bhd, which in turn is a whollyowned subsidiary of Icon Offshore Berhad (ICON) to Ades Saudi Limited Company for a disposal consideration of



USD85 million to be satisfied entirely in cash.



KEJURUTERAAN ASASTERA BERHAD

On behalf of Kejuruteraan Asastera Berhad (KAB), Kenanga IB wishes to announce that

KAB has received a letter dated 13 October 2022 from SCB, who is one of the Vendors in relation to the Proposed Acquisition by Kab Energy Holdings Sdn Bhd, a wholly-owned subsidiary of KAB, of 100% equity interest in Pt Inpola Mitra Elektrindo, notifying KAB that SCB had obtained a restraining order in the High Court of Kuching ("Court") pursuant to Section 368 of the Act ("Restraining Order"). In the said letter, SCB informed that it would be unable to proceed with the fulfilment of conditions precedent and prehandover issues of the SPA during the period of the Restraining Order. SCB also stated in the letter that it would notify KAB when the Restraining Order is lifted by the Court. Pursuant to the above, KAB is in the midst of deliberating on the next course of action. Any further developments pertaining to this matter will be announced in due course.



MALAYAN BANKING BERHAD

On behalf of the Board of Malayan Banking Berhad (MAYBANK), Maybank IB wishes to announce that Maybank has allotted and issued 77,876,862 new Maybank Shares on 19 October 2022 pursuant to the 23rd DRP. The said new Maybank Shares were listed and quoted on the Main Market of Bursa Securities with effect from 9:00 a.m. on Thursday, 20 October 2022. With the listing of the said new Maybank Shares, the enlarged issued share capital of Maybank comprises 12,054,127,092 Maybank Shares.

TTODIIO BERHAD **MOBILIA HOLDINGS**

On behalf of the Board of Mobilia Holdings Berhad (MOBILIA), HLIB wishes to announce that the transfer application in relation to the Proposed Transfer Listing has been submitted to Bursa Securities on 19 October 2022.



SUNSURIA BERHAD

Sunsuria Berhad (SUNSURIA) is pleased to announce that the Company had on 14

October 2022 made its 2nd issuance of Sukuk Wakalah amounting to RM66.0 million in nominal value under the Sukuk Wakalah Programme. The Sukuk Wakalah issued has a tenure of three (3) years and will mature on 14 October 2025.

The rating of A+ is with a stable outlook on the Sukuk Wakalah Programme and had recently been affirmed by MARC Ratings Berhad on 15 September 2022. Proceeds from the issuance of the Sukuk Wakalah shall be utilised by the Company to finance the capital expenditure, working capital requirements and/or investments as well as for general corporate purposes of the Issuer and its subsidiaries from time to time which shall be Shariah-compliant. Maybank Investment Bank Berhad is the Sole Principal Adviser, Sole Lead Arranger and Sole Lead Manager for the Sukuk Wakalah Programme.



REACH ENERGY BERHAD

On behalf of the Board of **Directors of Reach Energy** Berhad (REACH), HLIB wishes



to announce that Bursa Securities had vide its letter dated 19 October 2022 resolved to approve the listing and quotation of 1,032,544,282 new REACH Shares to be issued pursuant to the Proposed Debt Settlement. The approval by Bursa Securities for the above is subject to the following conditions:

- REACH and HLIB must fully comply with the relevant provisions under the Listing Requirements pertaining to the implementation of the Proposals;
- (ii) REACH is required to furnish Bursa Securities with certified true copy of the resolution passed by the shareholders at the extraordinary general meeting approving the Proposals;
- (iii) REACH and HLIB are required to inform Bursa Securities upon completion of the Proposals;
- (iv) REACH is required to furnish Bursa Securities with a written confirmation of its compliance with the terms and conditions of Bursa Securities' approval once the proposal is completed; and
- (v) REACH must comply with the public shareholding spread requirements pursuant to paragraph 8.02(1) of the Listing Requirements upon the listing and quotation of the new shares.

Upcoming PO									
NAME OF COMPANY	OFFER	PERIOD	ISSUE PRICE	LISTING	DATE OF				
	OPENING	CLOSING	(Per Ordinary Share)	SOUGHT	LISTING				
BETAMEK BERHAD	28 Sep 2022	07 Oct 2022	RM0.50	ACE MARKET	26 Oct 2022				

ShareInvestor is a technology based company with a focus on Internet media and we have operations in Malaysia, Singapore and Thailand.

We are the market leader in providing a combination of market data, analysis and news on various platforms to traders and investors.

Our websites include <u>www.shareinvestor.com</u> and <u>www.bursastation.com</u>. More information about our products and services can be found at www.shareinvestorholdings.com

We're looking for Drupal Developers who will be in charge of front-end development and backend/module development. This role requires expertise in PHP, HTML, CSS, JS, and an eye for design aesthetics. The candidates should be familiar and have a passion working with content management systems.

Interested candidates are encouraged to apply with full resume, present and expected salary and a recent photograph. Please send these to hr.my@shareinvestor.com for processing. ShareInvestor regrets that only shortlisted candidates shall be notified.

Drupal Developers (2 vacancies)

Job Responsibilities:

- Active participation in all UI / UX decisions
- Contribute actively to the continuous development and maintenance of development projects
- Enhance Drupal development quality
- Provide solutions to issues and suggestions for improvements.
- Designing and implementing new features to the system
- Ensuring optimal performance

Required Skills:

- At least 3 years of Drupal Theming and Front-End Development experience
- Proficient in PHP, HTML5/XHTML, CSS, Javascript, jQuery, AJAX, XML, Json
- Good Diploma/Degree in Computer Science/Computer Engineering.
- Experience working with Drupal's main modules, such as CTools, Views, Rules, Webform, and so on
- Ability to create custom Drupal modules
- Strong troubleshooting skills to fix bugs

Benefits:

- Career & growth opportunities
- Interesting projects
- Medical Insurance
- Incentives

Ruby on Rails Developer (1 vacancy)

Job Responsibilities:

- Develop quality web-based software modules on schedule with a focus on Ruby and Ruby on Rails applications.
- Explore and utilize the latest web-based technologies.
- Document design specifications, logic concepts and module description.
- Maintain and enhance existing web-based applications.

Required Skills:

- Experience in web-based programming/scripting is essential. Candidate must be able to explain clearly technical aspects of his/her past experiences and projects.
- Passion for programming and desire to learn new languages like Go.
- Good Diploma/Degree in Computer Science/Computer Engineering.
- · Able to work well in a team and be able to follow documentation and coding standards.
- Knowledge in any of the following would be an added advantage
 - Ruby and Ruby on Rails Framework
 - Javascript and jQuery library
 - Go
 - Perl



Job Responsibilities

- Deliver quality software modules on schedule.
- Document design specifications, conceptions, module description.
- Maintain and enhance existing applications.

Required Skills:

- Passion for programming and desire to learn.
- Good Diploma/Degree in Computer Science/Computer Engineering.
- Skills in C++ is essential.
- Experience with Visual Studio, networking stack and Golang would be an advantage.
- Proactive, resourceful and self-motivated with strong analytical skills.
- Good interpersonal, written and communication skills.
- Able to work with little supervision.



Job Responsibilities

- Conceptualise and create visual artwork for inhouse publications, promotional posters, web banners, social media posts, infographics, and other marketing collaterals
- Understand creative directions and objectives
- Experienced in desktop publishing
- Meticulous with housekeeping and good organisational skills to manage design assets

Required Skills

- Diploma / Degree in Advertising/Visual Communications, Graphic Design or equivalent
- Minimum 2 years of Designer experience
- Highly proficient with Adobe CC apps (Adobe InDesign, Illustrator, Photoshop, etc) and Microsoft Office software
- Proven experience in graphic design with a strong portfolio
- Video production and web design experience will be an advantage

Marketing **Executive** (1 vacancy) Vacancy Filled

Job Responsibilities

- Assist MarCom Manager in all marketing undertakings
- Coordinating with all relevant parties to ensure timely delivery of projects
- Manage social media assets and digital marketing campaigns
- Execution of online & on-ground events

Required Skills

- Graduate with Degree/Diploma in any Marketing disciplines.
- Minimum 1 year experience
- Excellent command of English and BM, both written and spoken.
- Familiar with digital platforms. (Google, Facebook, YouTube, LinkedIn, Instagram, WhatsApp and Telegram).

Interested candidates are encouraged to apply with full resume, present and expected salary and a recent photograph. Please send these to hr.my@shareinvestor.com for processing. ShareInvestor regrets that only shortlisted candidates shall be notified.