Invest

A free weekly e-Publication by SHAREINVESTOR.com





- O2 Malaysian bonds stay attractive - foreign holdings at 25%
- 04 LEADERBOARD
- 06 BEHIND THE ACTION
- 08 FROM THE OBSERVER

- 10 SHARIAH HOT STOCKS
- 12 SHARIAH MOMENTUM UP STOCKS
- 13 нот этоскя
- 14 UP TRENDING STOCKS
- 15 GROWTH STOCKS

- 16 DIVIDEND STOCKS
- 17 LONG COMPANIES
- 18 INSIDER ACTIVITY
- 20 investor relations
- 22 REGIONAL MARKETS



BROKER'S CALL

Valuable BUY/SELL/HOLD calls

from leading stock brokers.

All at one easy location

READ REPORTS NOW





Invest with Knowledge

Corporate

Managing Director (Malaysia) | Edward Stanislaus & Publisher edward@shareinvestor.com

Sales & Marketing

Director

| Elizabeth Tan

elizabeth.tan@shareinvestor.com

Online IR Manager

| Letticia Wong

letticia.wong@shareinvestor.com

Advertising & Sponsorship Sales

Manager

| Sharon Lee sharon.lee@shareinvestor.com

Market Data Analytics: (marketdata.my@shareinvestor.com)

Account Manager

| Heidee Ahmad

heidee.ahmad@shareinvestor.com

Assistant Manager | Foo Yong Jui

yongjui.foo@shareinvestor.com

Coordinator | Watie Nordin

Market Data Analytics & Editorial

Data Analyst Market Data & Media Coordinator | Evelyn Yong | Silas Emmanuel Joseph silas.joseph@shareinvestor.com

Marketing Communications

Marcomm Manager

| Danny Ng

Creative & Design

Manager Asst. Manager Web Developer

| Andric See | Ivy Yap | Nurul Atiqah | Aiman Jasmin

| Izwan Rusli | Hamed Bohloul

IT Apps

Project Manager Sr. Software Engineer Software Engineer

| Amir Yusoff | Mohd. Qasem | Lian Kok Keong

Finance, Admin & HR

Manager **Accounts Executive**

| Shireen Goh

| Jessie Ho

Shareinvestor Holdings

Chairman | Patrick Daniel **Group CEO** | Christopher Lee **Group COO** | Lim Dau Hee **Group CFO** | Teo Siew May



GIVE A MAN A FISH AND YOU FEED HIM FOR A DAY; TEACH A MAN TO FISH AND YOU FEED HIM FOR A LIFETIME

SI Portal.com Sdn Bhd (200001023956) (526564-M)

Unit No. DF2-07-03A. Level 7, Persoft Tower, 6B Persiaran Tropicana, 47410 Petaling Jaya, Selangor Darul Ehsan.

Hotline : 603 7803 1791 Mobile : 011 6343 8939 : 603 7803 1792

Website: www.ShareInvestor.com.my www.ShareInvestorHoldings.com

www.Facebook.com/ShareInvestorMalaysia

ADVERTISEMENT ENQUIRY

Malaysian bonds stay attractive foreign holdings at 25%

ccording to Securities Commission (SC) chairman Datuk Syed Zaid Albar, Malaysian bonds continue to attract interest, with foreign holdings amounting to 25% of outstanding government bonds. As at end-April 2021, foreign investment in the government bond market stood at RM232bil. In his keynote address at the MARC virtual Malaysian bond and sukuk conference themed "Riding the Wave" he noted the SC has long recognised the role of private debt securities as a source of funding, particularly for large-scale, long-term projects. It also increases private sector participation in economic development. According to the Asian Development Bank, in gross domestic product (GDP) terms, the three largest bond markets in Asia are Japan, followed by South Korea and Malaysia. Given the outlays required for infrastructure development, opportunities abound for the Malaysian bond and sukuk markets to continue to be a major funding source for nation building initiatives. This, however, is not unique to Malaysia. In fact, 79% of the respondents to the 2020 Global Infrastructure Index believe that infrastructure investments will be one of the main drivers that will create new jobs and boost their economies. At end-2020, the domestic bond market grew to RM1.6 trillion (government bonds constituting 53% and corporate bonds 47%) despite the challenging environment, up from RM1.49 trillion as at end-2019. While this augers well for the country's recovery and future growth, more needs to be done for growth to be sustainable. There was a need to broaden the credit spectrum to include smaller bond issuers, given the significant contribution of MSMEs (micro, small and medium enterprises) to GDP and employment. The challenge is adapting the bond and sukuk markets to provide cost-effective means for small and lower-rated issuers to raise funds to meet their growth and expansion plans. This is particularly important because the greater or more inventive use of traditional assets alone will not be enough to foster better growth. Securitisation transactions embedded with the necessary safeguards had the potential to be a valuable financing tool, transforming illiquid

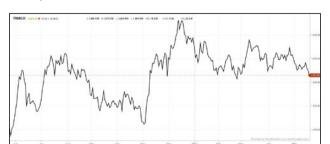
Malaysia's economic performance doesn't depend only on Covid-19, MCO impact: MARC research head

assets into liquid and tradable assets.

According to Malaysian Rating Corp Bhd (MARC) head of economic research Firdaos Rosli, Malaysia's economic performance depends largely on internal and external factors, and not only on how the Covid-19 pandemic and the movement control order (MCO) play out. There have been narratives by economists and opinion makers that the country's economy is dependent on the MCO, given its impact on business activities and the economy in general. However, it is not really dependent on the pandemic per se as all economic sectors are open, even with the MCO in place. He was presenting on 'Economic Report & Capital Market Outlook 2021' at the MARC Malaysian Bond and Sukuk Conference 2021. We are seeing that economic activities are running as usual, and that will give some rebound compared to what it was in the previous year. Externally, the performance of Malaysia's economy is linked to its major export markets. Major trade partners such as the US and the UK have ramped up their Covid-19 inoculation drive, which will translate into heightened demand for Malaysian exports, particularly for electrical & electronic and petroleum products. There has not been much communication on the government's medium to long-term economic action plan as it is busy fighting the pandemic. There is the need for signals on policy since the pandemic differs from the Asian and the global economic crises in the past, which were due to financial and trade factors. This crisis is non-financial and non-export led, which means that as the balloon is squeezed, the economy will still be in contraction mode. The country will see continued positive growth in the future as the government eases the restrictions. On foreign direct investments (FDI) in equities, the foreign investors have left the market, but in the debt market there has been a healthy inflow since the start of the year. However, for manufacturing FDI, it is a completely different perspective altogether. As far as incentives are concerned, what Malaysia has been offering are generic, whether it is pioneer status or tax perks, as there is nothing it can offer that its neighbours cannot. To gain a competitive edge, there has to be something "magical" that the government can offer to attract such investments. The country can examine the trade agreements which it has participated in but has yet to ratify, such as the Comprehensive and Progressive Transpacific Partnership and the Regional Comprehensive Economic Partnership, to obtain such advantage. While this would be one way to look at it, the other is the autonomous liberalisation route, similar to what was done in the 1980s following the commodity crisis, where liberalised foreign equity in manufacturing allowed 100% equity to foreign manufacturers. But such a move will require indepth policy justification. On the possibility of more stimulus measures, his educated guess was that they will be related to the social security net, particularly with regard to employment and the job market. This was in reference to Finance Minister's statement that the reason behind the government's decision to keep the economy open was primarily to address the unemployment rate. Noting that in the past, the unemployment rate following a crisis is responsible for projecting the country's growth trajectory in the post-crisis era. The country would likely see slow growth in private consumption if it is not able to contain the unemployment rate this time around. However, he is not sure that more cash handout is the answer as people are likely to turn it into savings but it is left to be seen what the government has in store.

Eye On The Markets

This week, on Thursday (20May), the Ringgit was 4.1443 against the USD from 4.1310 on Monday (17May). Meanwhile, the Ringgit was 3.1085 to the Sing Dollar on Thursday (20May). On Monday (17May), the FBM KLCI opened at 1577.49. As at Friday (21May) 10:00am, the FBM KLCI is down 12.42 points for the week at 1565.07. Over in US, the overnight Dow Jones Industrial Average closed up 188.11 points (+0.55%) to 34,084.15 whilst the NASDAQ added 236.00 points (+1.77%) to 13,535.74.



KLCI 1 Year Chart

Special feature from INVESTOR-ONE

Singapore Companies with Net Earnings CAGR above 40% for the Past 3 Years

The Net Earnings Compound Annual Growth Rate ("CAGR") measures the rate of growth in each company's net earnings. It indicates the growth in earnings across a specific period. A Net Earnings CAGR of 40% and above demonstrates the capability of the company to grow its profits across the period.

All data are accurate as of 14 May 2021.

D (SGX: U09)

For the past 3 financial years, Avarga's Net Earning CAGR stands at 49.71%. Despite the fluctuation in its revenue (Blue Bar), the growth in Net Earnings was due to the higher gross profit and a better net earnings margin (Blue Line) achieved across the years.

Avarga's share price is last traded at \$\$0.31, with a market capitalization of \$\$286.06 million.

Click here to find out more about the company profile and key statistics.





2 Cortina Holdings Limited (SGX: C41)

For the past 3 financial years, Cortina's Net Earnings CAGR stands at 49.35% despite the flat top-line. This is largely due to higher gross margins due to a steady decline in its Cost of Revenue.

Cortina's share price is last traded at \$\$2.26, with a market capitalization of \$\$374.20 million.

Click here to find out more about the company profile and key statistics.





(SGX: F13)

For the past 3 financial years, Fu Yu's Net Earnings CAGR stands at 55.75%. Despite the declining revenue (Blue Bar) across the years, its earnings continue its upward momentum during the period. This was largely attributed to a series of cost-reduction measures, which resulted in the improvement in its Net Earnings' margin (Blue Line).

Fu Yu's share price is last traded at S\$0.295, with a market capitalization of S\$222.13 million.

Click here to find out more about the company profile and key statistics.



More investing ideas on SGX listed companies are available at Investor-One, click here to read.

Supported by Singapore Exchange and managed by ShareInvestor, Investor-One is a portal that provides content with a holistic approach to assess companies through a wide array of viewpoint.

Check out the preferred brokers to trade SGX listed companies











Presented by

Leaderboard

<u>www.shareinvestor.com</u> - market data at your fingertips



ShareInvestor WebPro (www.shareinvestor.com/my)

mouse over Ranking > select Top Active > all Shariah stocks are denoted with an [S] > mouse over Column Layout > select Edit Customs > select Name > select Volume > select Last Done Price > Mouse Over Column Layout > select Custom

- mouse over Ranking > select Top Turnover > all Shariah stocks are denoted with an [S] > mouse over Column Layout > select Edit Customs > select Name > select Last Done Price > select Value > Mouse Over Column Layout > select Custom
 mouse over Ranking > select Top Gainers (Over 5 Trading Days) > mouse over Column Layout > select Edit Customs > select Name
- > select Last Done Price > select 5 Days Change > select 5 Days % Change > Mouse Over Column Layout > select Custom

 4. mouse over Ranking > select Top Losers (Over 5 Trading Days)

 5. mouse over Ranking > select Top % Gainers (Over 5 Trading Days)

 6. mouse over Ranking > select Top % Losers (Over 5 Trading Days)

Shariah Top Actives

Name	Price (RM)	Volume
LKL [S]	0.395	2,957,337
SEDANIA [S]	0.605	2,679,030
KANGER [S]	0.085	1,838,115
UCREST [S]	0.340	1,695,744
CAREPLS [S]	2.530	1,601,403
HIAPTEK [S]	0.460	1,295,190
SASBADI [S]	0.205	1,213,429
ADVENTA [S]	2.390	1,171,040
PRIVA [S]	0.165	1,169,352
KARYON [S]	0.275	1,164,445

Shariah Top Turnover

	Value (RM)
2.530	435,405,377
2.390	299,597,538
4.850	152,817,184
0.395	124,368,359
0.605	122,789,329
5.370	94,819,244
9.920	84,177,154
0.705	77,880,165
1.070	72,218,150
5.070	68,337,977
	2.390 4.850 0.395 0.605 5.370 9.920 0.705 1.070

Top Gainers

(over 5 Trading days as at Yesterday)

(over 5 mading days as at resterday)				
Name	Price (RM)	Change (RM)		
Y&G [S]	1.500	+0.940		
WIDETEC	3.380	+0.830		
BAT	15.460	+0.700		
VITROX [S]	15.120	+0.520		
BKAWAN [S]	19.600	+0.460		
HARTA [S]	9.920	+0.390		
TOMEI	1.320	+0.310		
SEDANIA [S]	0.605	+0.290		
MCEMENT [S]	3.050	+0.250		
ADVENTA [S]	2.390	+0.230		

Top % Gainers

Name	Price (RM)	Change (%)
Y&G	1.500	+167.86
SEDANIA	0.605	+92.06
MTOUCHE	0.400	+40.35
SNC	0.760	+34.51
WIDETEC	3.380	+32.55
TOMEI	1.320	+30.69
MILUX	0.770	+25.20
FITTERS	0.305	+24.49
BCMALL	0.165	+17.86
POHKONG	0.965	+17.68

Top Losers

(over 5 Trading days as at Yesterday)

Name	Price (RM)	Change (RM)
F&N	27.00	-1.80
MPI	34.80	-1.40
TOCEAN	4.86	-1.06
NESTLE	135.10	-0.90
HEIM	24.10	-0.78
ANNJOO	2.30	-0.60
CARLSBG	21.30	-0.56
uwc	4.88	-0.52
LCTITAN	2.90	-0.48
ATAIMS	2.33	-0.46

Top % Losers

5 Trading days as at Yesterday)

(Over 3 Trading days as at re	(over 3 frauling days as at resterday)					
Name	Price (RM)	Change (%)				
SANICHI	0.130	-57.38				
HHGROUP	0.610	-38.69				
LAMBO	0.010	-33.33				
HIAPTEK	0.460	-28.12				
KAMDAR	0.260	-27.78				
OVERSEA	0.105	-27.59				
LIONIND	0.625	-27.33				
JAG	0.345	-26.60				
MELEWAR	0.500	-26.47				
GPACKET	0.260	-25.71				

Disclaimer: The information on this page is provided as a service to readers. It does not constitute financial advice and/or any investment recommendations. Past performance is not indicative of future results. We assume no liability for damages resulting from or arising out of the use of such information. It would be best if you did your own research to make your personal investment decisions wisely or consult a licenced investment advisor.





CHAR

C² Chart is WebPro's new feature-packed technical analysis tool for the modern stock investor





Over 100 Indicators

Select your preferred indicators to best suit your technical strategies



Drawing Tools

Multiple drawing tools to easily identify chart patterns



Events Indicators

Key events can be pinned onto your charts for a better overview



Compare Tool

Conveniently compare multiple stock prices at the same time



Historical Data

Extract price data from over 30 years



Over 10 Chart Styles

Various charts to suit your preferred style



No App Needed

Access your charts from any computer or mobile



Easy Zoom

Intuitive zooming function on charts







15th and 22nd May 2021 | 9am - 3pm

Do you know that SREITs and Property Trust have the *highest yield at 5.8%* vs other asset classes? Join us at the LARGEST Gathering of SREITs and interact with the CEOs and industry experts live!



REGISTER FOR FREE

ORGANIZED BY

SUPPORTED BY

OFFICIAL SOCIAL MEDIA PARTNER









PARTICIPATING REITS







































Pankaj C Kumar

Covid + Inflation + Volatility = Lethal Headwinds

Markets

The sell-off in the cryptocurrency space was the highlight of markets this week. Comments by three Chinese industry bodies banning financial institutions and payment companies from providing cryptocurrency transactions as well as a warning to investors against speculative crypto trading fuelled what was already a difficult week for cryptos following a slew of tweets from Elon Musk. However, Bitcoin, which fell to just a little over US\$30,000 per coin, or down by more than 50% from its recent peak of near US\$65,000, recovered and was last seen just under US\$40,000 per coin. The virtual currency world also saw recent big gainers like Ethereum and Dogecoin too taking a hit.

In the real world, from India to Malaysia, the spread of Covid-19 remains the most talked about topic among investors as the rising numbers are now threatening the economic recovery path that is very much anticipated. For Malaysia, the imposition of nationwide Movement Control Order and restriction of inter-state and interdistrict travels up to June 7 may impact the expected stellar 2Q GDP growth that is expected due to the low base effect from 2020. While we are caught up with news related to Covid-19, Malaysia's quest to recoup losses suffered due to 1MDB remains unabated following the filing of six separate lawsuits to recover almost RM96.6bil from various institutions and individuals. In another development, Malaysia also received RM1.9bil related to 1MDB from the US Department of Justice (DoJ).

Economy

From the US, the much anticipated April job report was unexpected as the non-farm payrolls came in at just 266,000 against the consensus estimate of 1mil while the unemployment rate surged to 6.1% against the preceding month's reading of 6% and well above the consensus expectations of 5.8%. The headline and core Consumer Price Index (CPI) for April was a complete shocker for the market, coming in at 4.2% and 3% y-o-y, the strongest pace of increase in 13 years and a quarter of a century respectively. Another disappointing reading was the weak US housing market as housing stats fell by 9.5% annualized rate of 1.569mil for April.

Out of Eurozone, 1Q GDP contracted by 0.6% g-o-g and 1.8% y-o-y. Thailand too saw its 1Q GDP in contraction as the economy decelerated by 2.6%, although better than the forecasted 3.3% contraction. With raging Covid-19 cases, Thailand also lowered this year's GDP forecast to 1.5%-2.5%. From China, April economic data points towards slight moderation as retail sales slowed with a 17.7% y-o-y growth. Locally, the headline 1Q GDP of -0.5% came in slightly ahead of expectations as Malaysia remained in economic recession for the fourth quarterly period. In other economic news, vehicle sales for April eased by 9.3% to 57,912 from 63,878 in the preceding month. Due to the MCO 1.0 last year, the year-to-date vehicle sales leapfrogged 89.3% to 199,556 units.

Corporate

Inari announced plans to undertake a

private placement that will raise up to RM1.07bil for the company while Green Packet called for a rights issue to raise as much as RM328.4mil on the basis of three rights shares for every five shares held together with two free detachable warrants for every three shares subscribed. In other corporate news, SP Setia entered into an agreement to dispose eight parcels of land, located along the Senai-Desaru Expressway and measuring some 960 acres, to Scientex Bhd, in a deal valued at RM518.1mil or an average of RM12.39psf. SP Setia is expected to realize some RM290mil from the sale of the lands. In a related party transaction and reorganization of YTL's cement business, the company plans to dispose 12 companies presently held via subsidiary, YTL Cement, to another subsidiary, Malayan Cement Berhad (MCB), for RM5.16bil, which will be satisfied via RM2bil cash and issuance of new MCB shares and Irredeemable Convertible Preference Shares (ICPS).

Equity

In terms of the equity markets' performance, markets generally closed on a firmer note the past week as gains posted were between 0.4% to as much as 2.6% on the Hang Seng Index. Markets that closed lower fell by between 0.3% and 2.4%.

Next week, more corporate earnings for the quarterly period ended 31-March are expected to be announced. Major economic news to look forward to is the US consumer confidence figure for May, which will be released on Tuesday.

Pankaj is a former CIO and Head of Research, presently focused on economic, market and corporate analyses. The views expressed here are entirely the writer's own.









The advanced analytics software designed for today's active traders

Fully Customisable . Powerful Charting .

Multiple Platform Access . High Speed Updates .

Price Movements . Screener (FA & TA)

Jimat

RM288

apabila anda langgani

SHAREINVESTOR STATION

Kod Kupon

MYRAYA21SIS

Tempoh Promosi:

30 April 2021 - 31 Mei 2021

Langgan Sekarang





Devanesan Evanson Chief Executive Officer, Minority Shareholders Watch Group

MCCG 2021 - a boon to minority shareholders

On 28 April 2021, the Securities Commission (SC) announced a revision to the Malaysian Code on Corporate Governance (MCCG). The MCCG 2021 has introduced new practices and enhancements. Key focus areas are as follows:

- 1. Board policies and practices on the selection and nomination processes/criteria for directors,
- 2. The role of the board and senior management in addressing sustainability risks and opportunities
- Engagement between the company and its stakeholders,
- Gender diversity
- 5. Guidance for practices with low levels of adoption. We believe these changes are positive for minority shareholders and minority shareholder activism.

Two-tier voting for IDs of more than 9 years

One of the most notable changes in the MCCG 2021 is the adoption of the two-tier voting approach to retain independent directors (IDs) with tenure of more than nine years. The two-tier voting process was introduced in MCCG 2017. It was to be applied by PLCs to retain IDs with tenure of more than 12 years. The two-tier voting is a powerful empowerment tool for minority shareholder activism as it empowers them to have a say in the re-election of long-serving IDs. It provides minority shareholders the opportunity to vote against such retention as they comprise the second tier in the voting process. Stern action should be taken against PLCs which do not adopt 2-tier voting when they should. As of 31 March 2021, 434 IDs have tenures of more than 12 years, out of which 49 IDs have served on the same board for more than 20 years and one ID in his 42nd year. Long tenure tends to compromise independence as, over time, IDs become less and less independent as they become more and more familiar with management. There is a risk that long-tenure IDs will lose the motivation and the will to challenge management and exercise tactful scepticism; they may become subservient to management.

A 12-year tenure limit for IDs

Following the MCCG 2021 update, Bursa Malaysia will introduce a 12-year tenure limit for IDs in the Listing Requirements (LRs). The targeted issuance of this cap is in fourth quarter of 2021. Bursa will solicit feedback from listed issuers and industry before finalising the Requirement. The LRs provide 'more bite' as they are rules which PLCs must comply with. Failure to comply with LRs may result in sanctions by Bursa Malaysia. The MCCG, however, is a principle-based code of practices which PLCs must 'apply or explain an alternative'. Some PLCs have been ingenious in explaining alternatives that are not satisfactory alternatives to the advocated practice; they do not achieve the intended outcome. An example is when PLCs explain, in their Corporate Governance Report, that the two-tier voting is against the Companies Act 2016, that it is against the principle of one-shareone-vote and that it goes against the principle of 'majority rule'. Sometimes, such explanations are accompanied with legal opinion and case law to try and justify the non-adoption of the two-tier voting process in the retention of long-serving IDs. The SC has made it clear in its FAQs that the two-tier voting approach does not go against the Companies Act 2016 nor the one-share-one-vote principle - the SC has also outlined its reasoning in the FAQs. Perhaps only a judicial review will put an end to this issue.

Appointment of active politicians on Boards

A PLC is now discouraged from appointing active politicians on its board. A person is considered politically active if he is a Member of Parliament, State Assemblyman or holds a position at the Supreme Council, or division level in a political party. We believe there are two main reasons for this discouragement. Firstly, an active politician may have time constraints as serving the constituents can be a substantial time commitment. There may not be much time left over to address PLC matters. Secondly, there may be a risk of conflict of interest between the political interests (including the citizens interest) and the shareholders' interest when making decisions at the PLC level. Bank Negara Malaysia, under its CG guideline, already

prohibits the appointment of active politicians as directors of financial institutions.

Conduct of general meeting including e-AGMs

The importance of meaningful engagement between the Board, senior management and shareholders could not be stressed enough in the MCCG 2021. PLCs should have the required infrastructure and tools to support the smooth broadcast of the AGM and the interactive participation by shareholders. Besides, questions raised by shareholders should be made visible to all meeting participants during the meeting itself. Doing so will enhance the transparency and accountability by the Board. Many PLCs do not display all the questions raised by shareholders during their virtual general meetings. To ensure that all questions receive meaningful response from the Board during virtual meetings, PLCs should not pre-fix a duration for the Q&A session. One of the common reasons given for cutting short the Q&A session is 'time constraint', despite MCCG stating that shareholders should be given the opportunity to ask questions during meeting, and the Board should provide meaningful response to questions addressed to them. Hence, all relevant questions must be answered; and answered meaningfully during the meeting itself - no beating around the bush or vague and ambiguous answers. Another common pitfall in virtual general meetings is the practice of stating that the board will respond to the shareholder's questions after the end of the meeting. This should be prohibited unless it is such a complicated question that the board does not have the answer at hand. A virtual general meeting should strive to emulate a physical meeting as far as possible. As such, PLCs should strive to allow for audio-visual shareholders participation at general meeting.

The Chairman of the board should not be a member of the Audit Committee, Nomination **Committee or Remuneration Committee**

The Chairman of the Board should not chair a Board's sub-committee due to the persuasive and influential role that a chairman plays at Board and committee meetings. It would be awkward for a chairman of a sub-committee to address himself (as chairman of the board) when he presents the sub committee's findings to the Board.

In the same vein, it is untenable for the Chairman of the Board to sit as a member of a Board's subcommittee; the chairman and other members of the sub-committee will feel obliged to defer to the chairman of the board who is sitting as a member of the sub-committee. If this advocated practice is difficult to achieve, the PLC should re-examine the board size – maybe, there are not enough directors to go around the various sub-committees.

Introduction of new sections on sustainability

The MCCG 2021 introduces several new practices that place greater emphasis on the sustainability risks and opportunities in the PLC's day-to-day operation. This emphasis on sustainability is in line with the definition of CG which talks about structures and processes that enhance long-term shareholder value whilst taking into consideration stakeholders' interests; sustainability is both a shareholder and stakeholder interest. Medium and smaller PLCs tend to place lesser emphasis on the importance of sustainability issues by providing limited disclosure to shareholders. It is common to see just two or three pages of disclosure in annual reports on the different material risks that affect business sustainability. But sometimes, the nature of the business of these medium and smaller PLCs has a substantial impact on their sustainability. Under the revision, it is clearly stated that the Board and management are responsible for the governance of sustainability in the company including setting the company's sustainability strategies, priorities and targets. In addition, the performance assessment of board and senior management will now have to include a review on their performance in addressing the company's material sustainability risks.

Independent experts for board evaluations

Large Companies will now have to engage

independent experts to conduct board evaluation at least once every three years. This is a more specific requirement (with timeline stated) as opposed to the previous Practice of carrying out such evaluations periodically; periodically being subject to subjective interpretations. There is also a requirement that the Board discloses on a named basis the top five senior management's remuneration component including salary, bonus, benefits in-kind and other emoluments in bands of RM50,000. This is an existing Practice with the lowest adoption rate, even by bigger PLCs. Only 122 PLCs applied this practice out of the 868 PLCs assessed by the SC (CG Monitor 2020). The common reason given by a PLC for not adopting this practice is the fear/risk that their senior management staff will be 'pinched' by another company if the approximate remuneration of these senior management is disclosed. Another reason given is the maintenance of 'harmony' amongst the senior management by avoiding them being able to compare their salaries.

Publication of AGM minutes within 30 business days

Some PLCs either do not publish the minutes of AGM or if they do, they normally take months to do so. Under the MCCG 2021, PLCs should publish the complete minutes of the AGM not later than 30 business days after the meeting. The minutes should comprise meeting proceedings including issues or concerns raised by shareholders and responses by the company. This will enable those shareholders who were unable to attend the AGM to appreciate the deliberations at the AGM. Again, transparency is enhanced. There is already a listing requirement for PLCs to publish a summary of the key matters discussed (KMD) at the AGM though no timeframe is stipulated. Since the KMD at the AGM is part of the meeting minutes, it would make more sense to amend the LRs to stipulate that the minutes should be published within 30 days as the minutes incorporates the KMD anyway. If there is a need to emphasize the KMD, this can be done by highlighting the related paragraphs, perhaps in bold font, within the minutes. This would cut down the work for PLCs as they will no longer need to prepare a KMD for the meeting to comply with LRs and the disclosure of minutes of AGM within 30 days as a MCCG 2021 requirement.

30% women at board and senior management

Previously, the Practice of having at least 30% women directors only applies to Large Companies. Now, this Practice will be applied across the board. The company's policy on gender diversity now extends to senior management and needs to be disclosed in the annual report. If the composition of women directors on a Board is less than 30%, the Board should disclose the timeframe and measures that it has taken or will be taking to achieve the 30%. A reasonable timeframe is one that is three years or less. It is time for all PLCs to relook at their board composition if they have not done so earlier, especially the all-male boards. Empowering calibre women to be on boards enhances board diversity. These women should be independent directors preferably. Hopefully, we do not see more wives and daughters being appointed to the board as executive directors to make up the numbers. And we all know that the excuse that there are not enough capable women candidates is just a convenient excuse.

The implementation timeline of MCCG 2021

The first batch of companies that is required to report their application of the MCCG 2021 will be companies with financial year ended 31 Dec 2021. The reporting will be based on their activities from 1 January 2021 to 31 December 2021. This may leave PLCs a very tight deadline (it is already May 2021 now) to apply some of the Practices especially on matters regarding nomination and appointment of directors.

Conclusion

The MCCG 2021 is a boon for minority shareholder activism. Overall, much subjectivity has been enhanced by quantifiable objective measures. The CG bar has been raised for the better.



Extraordinary moments happen on ordinary days. Let's set the stage for the extraordinary to happen every day.



XTRA

XTRA FURNITURE SDN BHD
The Gardens Mall, Mid Valley City
Lot S-201A & B (2nd flr centre escalator)
Lingkaran Syed Putra, 59200 Kuala Lumpur
Facebook @XTRAfurniture
Instagram @xtrafurnituremsia
www.malaysia.bulthaup.com



SHARIAH HOT STOCKS

Price & Volume Distribution Charts (As at Yesterday)

Technical Analysis

Definition

Shariah compliant stocks with Technical Analysis showing the closing price Yesterday is higher than previous closing price and 5-days Moving Average Price with Volume Spike



Volume Distribution Chart is a statistical interpretation of the current sentiment on each stock in graphical format. The highest bar categorized as >150k is likely to be traded by institutions or super dealers, while the lowest bar categorized as <15k usually represents retail investors. "Buy Up" refers to more buyers snatching up the lots queued at selling price. "Sell Down" refers to sellers selling their shares to the buying queue



20-May-21 4:59PM

15:00 - 17:00hr

13:00 - 15:00hr

11:00 - 12:30hr

9:00 - 11:00hr

20-May-21 4:59PM

15:00 - 17:00hr

13:00 - 15:00hr

11:00 - 12:30hr


09:00 - 11:00hr



ShareInvestor WebPro > Screener > Market Screener (FA & TA) > select BURSA

- **B.Conditions (Criteria Filters)**
- > click Save Template > Create New Template type (Shariah Hot

- > Mouse over stock name > Charts > click Interactive Charts or



 Stocks) > click Create
 click Save Template as > select Shariah Hot Stocks > click Save
 click Screen Now (may take a few minutes)
 Sort By: Select (Vol) Select (Desc)
 Moure agent take names (Bartis > click Interesting Chartes or B.Conditions (Criteria Filters)

Revenue - select (more than) type (1) for the past select (1) financial year(s)

Moving Average Below Close - select (MA) type (5) below close price for type (1) days

ADX Trend - ADX type (5) type (1) above type (20) for type (1) days

Bullish ADX +DI/-DI - ADX type (5) type (1): +DI above -DI

Volume Spike - Volume type (1) times greater than type (5) days average

RSI Overbought - RSI type (1) above (99) for (1) days ndamental Analysis Conditions tab >select (i) Revenue Technical Analysis Conditions tab select (ii) Moving Average Below Close (iii) select ADX Trend (iv) select Bullish ADX +DI/-DI (v) select Volume Spike (vi) select RSI Overbought
Prices & Other Conditions tab > select (vii) Is Shariah Compliant Volume Distribution Is Shariah Compliant – select Yes SEDANIA (0178.MY) 0.606 0.660 SD > 150k BU **SEDANIA** SD 50 ~ 150k **INNOVATOR** BU **BERHAD** SD 15 ~ 50k (0178)Per SD < 15k BU 2000 4000 6000 Number of Lots (x100 Lots) KANGER (0170.MY) SD A STATE OF THE PARTY OF THE PAR > 150k BU **KANGER** 50 ~ 150k **INTERNATIONAL** 0.120 **BERHAD** SD 15 ~ 50k BU (0170)SD < 15k BU 2000 4000 6000 8000 Number of Lots (x100 Lots) SASBADI (5252.MY) SD > 150k BU **SASBADI** 50 ~ 150k **HOLDINGS** BU



BERHAD (5252)

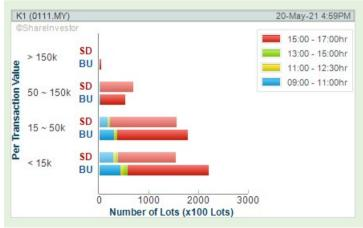






K-ONE **TECHNOLOGY BERHAD** (0111)

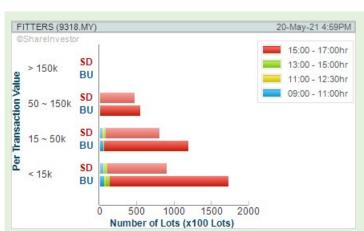






FITTERS (9318)









Stock Market Data
At Your Fingertips

Powerful browser-based market analytics platform. Access from anywhere



Jimat

RMG8

apabila anda langgani

SHAREINVESTOR

WEBPR

Kod Kupon
MYRAYA21WP

Tempoh Promosi:

30 April 2021 - 31 Mei 2021

Langgan Sekarang



SHARIAH MOMENTUM UP STOCKS

Price & Volume Distribution Charts (As at Yesterday)

Technical Analysis

Definition

Shariah compliant stocks with Technical Analysis showing Bullish Momentum and Price Uptrend. The share price closed at the highest price yesterday. Both the highest and lowest price were higher than the previous day's highest and lowest price.

Chart Guide

Volume Distribution Chart is a statistical interpretation of the current sentiment on each stock in graphical format. The highest bar categorized as >150k is likely to be traded by institutions or super dealers, while the lowest bar categorized as <15k usually represents retail investors. "Buy Up" refers to more buyers snatching up the lots queued at selling price. "Sell Down" refers to sellers selling their shares to the buying queue.



ShareInvestor WebPro > Screener > Market Screener (FA & TA) > select BURSA >

- L'riteria
 Fundamental Analysis Conditions tab: select (i)Revenue
 Technical Analysis Conditions tab: select (ii) Stochastic Overbrought (iii) select
 Bullish ADX +DI/-DI (iv) select Average Volume (v) select RSI Overbought
 Prices & Other Conditions tab: select (vi) Last Done Price (vii) select Is Shariah

- Revenue select (more than) type (1) for the past select (1) financial year(s)
 Stochastic Overbrought FatSO type (1), type (1) above type (99) for type (1) days
 Bullish ADX+DI/-DI ADX Type (1), type (1): +DI above -DI
 Average Volume type (1) days average volume greater than type (1000) lots
 RSI Overbought RSI type (1) above (99) for (1) days

- Last Done Price select (more than) type (0.3)

- > click Save Template > Create New Template type (Shariah Momentum Up Stocks) > click Create
- > click Save Template as > select Shariah Momentum Up Stocks >
- click Save > click Screen Now (may take a few minutes)
- Sort By: Select (Vol) Select (Desc) Mouse over stock name > Charts > click Interactive Charts tab or
- Volume Distribution



SEDANIA INNOVATOR BERHAD (0178)







EURO HOLDINGS BERHAD (7208)

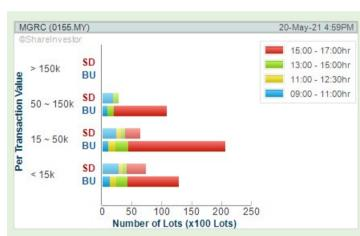






MSIAN GENOMICS RES CENTRE BERHAD (0155)

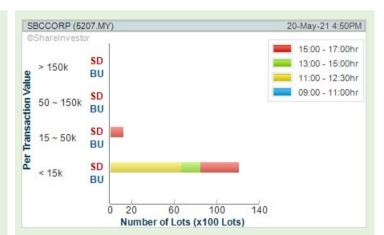






SBC CORPORATION **BERHAD** (5207)

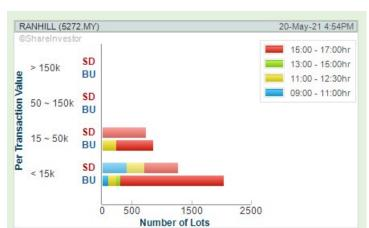






RANHILL





HOT STOCKS

Price & Volume Distribution Charts (Over 5 trading days As at Yesterday)

Technical Analysis

Definition

Non-Shariah compliant stocks with Technical Analysis showing the closing price Yesterday is higher than previous closing price and 5-days Moving Average Price with Volume Spike

Chart Guide

Volume Distribution Chart is a statistical interpretation of the current sentiment on each stock in graphical format. The highest bar categorized as >150k is likely to be traded by institutions or super dealers, while the lowest bar categorized as <15k usually represents retail investors. "Buy Up" refers to more buyers snatching up the lots queued at selling price. "Sell Down" refers to sellers selling their shares to the buying queue.



ShareInvestor WebPro > Screener > Market Screener (FA & TA) > select

- Fundamental Analysis Conditions tab >select (i) Revenue
- Technical Analysis Conditions tab select (ii) Moving Average Below Close (iii) select Volume Spike (iv) select RSI Overbought Price & Other Conditions tab > select (v) Is Shariah Compliant
- **B.Conditions**
- Revenue select (more than) type (1) for the past select (1) financial year(s)

 Moving Average Below Close select (MA) type (5) below close price for type (1) days

 Volume Spike Volume type (1) times greater than type (5) days average

 RSI Overbought - RSI type (1) above (99) for (1) days

 Is Shariah Compliant select No

- > click Save Template > Create New Template type (Non-Shariah Hot Stocks) > click Create
 > click Save Template as > select Non-Shariah Hot Stocks > click Save
 > click Screen Now (may take a few minutes)
 > Sort By: Select (Vol) Select (Desc)
 > Mouse over stock name > Charts > click Interactive Charts tab or Volume



PUBLIC BANK BERHAD (1295)

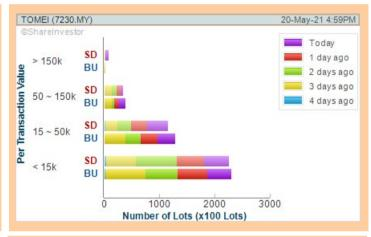


20-May-21 4:57PM PBBANK (1295.MY) Today SD 1 day ago > 150k BU 2 days ago 3 days ago **Transaction** 50 ~ 150k 4 days ago SD 15 ~ 50k BU Per SD < 15k BU 500 1000 1500 2000 2500 Number of Lots (x100 Lots)



TOMEI CONSOLIDATED **BERHAD** (7230)

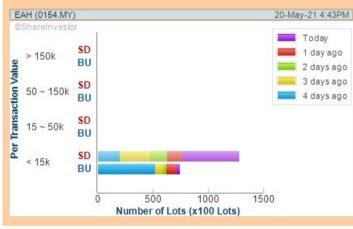






HOLDINGS **BERHAD** (0154)

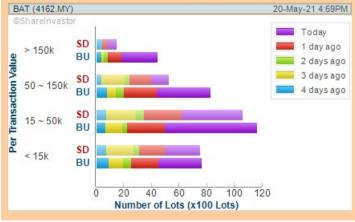






BRITISH AMERICAN TOBACCO (M) BERHAD (4162)

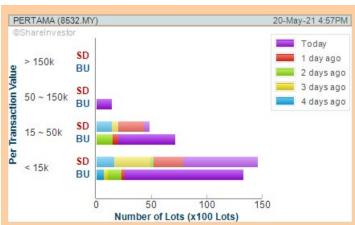






PERTAMA DIGITAL BERHAD (8532)







UP TRENDING STOCKS

Price & Volume Distribution Charts (Over 5 trading days As at Yesterday)

Technical Analysis

Definition

Stocks with Technical Analysis showing Bullish Momentum and Price Uptrend.

Chart Guide

Volume Distribution Chart is a statistical interpretation of the current sentiment on each stock in graphical format. The highest bar categorized as >150k is likely to be traded by institutions or super dealers, while the lowest bar categorized as <15k usually represents retail investors. "Buy Up" refers to more buyers snatching up the lots queued at selling price. "Sell Down" refers to sellers selling their shares to the buying queue.



- damental Analysis Conditions tab >select (i) Revenue Technical Analysis Conditions tab (ii) select Moving Average Below Close (iii) select Average Volume (iv) select Bullish ADX +DI/-DI (v) select ADX Trend Prices & Other Conditions tab: select (vi) Last Done Price

- Technical Analysis Conditions tab (vii) select Moving Average Below Close

- B. Conditions

 Revenue select (more than) type (1) for the past select (1) financial year(s)

 Moving Average Below Close select (MA) type (20) below close price for type (1) days

 Average Volume type (5) days average volume type (1000) lots

 Last Done Price select (more than) type (0.3)

 Moving Average Below Close select (MA) type (40) below close price for type (1) days

 Bullish ADX ADX type (20) type (1): +DI above -DI

 ADX Trend ADX type (20), type (1) above type (20) for type (1) days

- > click Save Template > Create New Template type (Non-Shariah Up-Trending Stocks) > click Create Click Save Template As > select Non-Shariah Up Trending
- Stocks > click Save · click Screen Now (may take a few minutes)
- Sort By: Select (Vol) Select (Desc)
 Mouse over stock name > Charts > click Interactive Charts tab
 or Volume Distribution



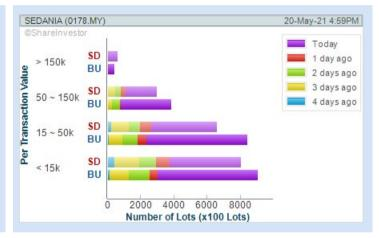






SEDANIA INNOVATOR BERHAD (0178)

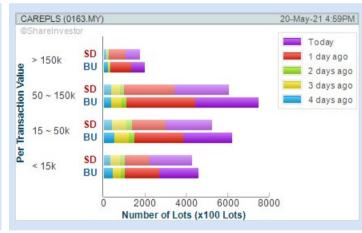






CAREPLUS GROUP BERHAD (0163)

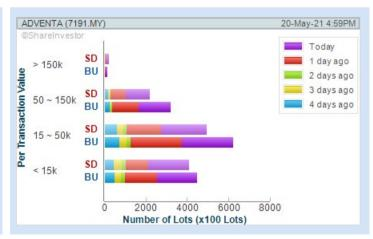






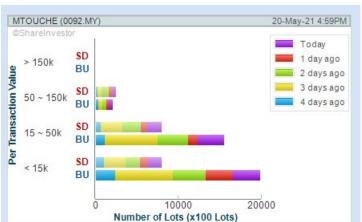
ADVENTA BERHAD (7191)





MTOUCHE TECHNOLOGY BERHAD (0092)





GROWTH STOCKS

Price & Total Shareholder Return (As at Yesterday)

Fundamental Analysis

Definition

A growth company is any company whose business generates significant positive cash flows or earnings which increase at significantly faster rates than the overall economy. A growth company tends to have very profitable reinvestment opportunities for its own retained earnings.

Chart Guide

Total Shareholder Return (TSR) combines share price appreciation and dividends paid to show the total return to the shareholder expressed as a percentage.



- ShareInvestor WebPro > Screener > Market Screener (FA & TA) > select BURSA
- Fundamental Analysis Conditions tab > select (i) Free Cash Flow, (ii) Revenue Growth, (iii) Gross Profit (Earnings) Margin, (iv) Quality of Earnings, (v) Total Shareholder Returns,
- Fundamental Analysis Conditions tab >select (vi) Total Shareholder Returns

- Free Cash Flow select (more than) type (1) for the past select (1) financial year(s) Revenue Growth select (more than) type (1) for the past select (1) financial year(s) Gross Profit (Earnings) Margin select (more than) type (30) % for the past select (1) financial
- year(s)
 Quality of Earnings select (more than) type (1) for the past select (1) financial year(s)
 Total Shareholder Return select (more than) type (5) % for the past select (3) financial year(s)
 Total Shareholder Return select (more than) type (5) % for the past select (5) financial year(s)

- > click Save Template > Create New Template type (Growth
- Companies) > click Create > click Save Template as > select Growth Companies > click

- Save

 > click Screen Now (may take a few minutes)

 > Sort By: Select (Revenue Growth) Select (Desc)

 > Mouse over stock name > Factsheet > looking for Total
 Shareholder Return



LAGENDA PROPERTIES BERHAD (7179)







HARTALEGA HOLDINGS BERHAD (5168)



Period		Dividend Capital Received Appreciation		Total Shareholder Return	
	5 Days	-	+0.390		+4.09 %
Short Term Return	10 Days		+0.090		+0.92 %
	20 Days		-0.200		-1.98 %
	3 Months		-2.580		-20.64 %
Medium Term Return	6 Months	0.135	-4.500		-30.27 %
	1 Year	0.177	+0.500	ı	+7.19 %
	2 Years	0.251	+4.720	_	+95.60 %
Long Term Return	3 Years	0.337	+3.810	_	+67.87 %
	5 Years	0.537	+7.780		+388.64 %
Annualised Return	Annualised				+37.34 %



RUBBEREX CORPORATION (M) BERHAD (7803)



Period Dividend Capital Total Shareholder Return						
Period		Dividend Capital Received Appreciation	Total Shareholder Return			
	5 Days	-	+0.010		+0.83 %	
Short Term Return	10 Days		-0.020		-1.63 %	
	20 Days	(4)	-0.190	1	-13.57 %	
Medium Term Return 6 Mor	3 Months	-	-0.250		-17.12 %	
	6 Months	-	-0.750		-38.27 %	
	1 Year	0	+0.557	-	+85.30 %	
	2 Years	0.020	+1.055	G.	+693.55 5	
Long Term Return	3 Years	0.038	+1.013		+533.50 %	
	5 Years	0.075	+0.950		+394.23 %	
Annualised Return	Annualised				+37.66 %	



FOCUS DYNAMICS GROUP BERHAD



Period		Dividend	Capital	Total Shareholder Return	
		Received Appreciation			
	5 Days	(*)	(%)		
Short Term Return	10 Days		-0.040	•	-40.00 %
	20 Days	100	-0.055	-	-47.83 %
Medium Term Return 6 Months 1 Year	3 Months	*	-0.585	_	-90.70 %
	6 Months		-0.640	_	-91.43 %
	1 Year	-	-0.177		-74.68 %
	2 Years	v	+0.020	-	+50.00 %
Long Term Return	3 Years	-	+0.013		+27.66 %
	5 Years	(5)	+0.050	<u>a</u>	+500.00 %
Annualised Return	Annualised		14.		+43.10 %



TOP GLOVE CORPORATION BERHAD (7113)



Period Dividend Capital Total S						
Period		Dividend Capital Received Appreciation		Total Shareholder Return		
	5 Days		+0.020		+0.37 %	
Short Term Return	10 Days		+0.050		+0.94 %	
	20 Days	-	-0.080		-1.47 %	
Medium Term Return	3 Months	0.252	-0.820	1	-9.18 %	
	6 Months	0.417	-1.640	1	-17.45 %	
	1 Year	0.602	+1.770		+65.89 %	
	2 Years	0.677	+3.687		+259.30 %	
Long Term Return	3 Years	0.797	+3.700		+269.28 %	
	5 Years	1.087	+4.505		+646.47 %	
Annualised Return	Annualised		-:	•	+49.49 %	

as a percentage.

DIVIDEND STOCKS

Price & Total Shareholder Return (As at Yesterday)

Fundamental Analysis

Definition

A dividend company is any company that pays out regular dividends. It is usually a well-established company with a track record of distributing earnings back to shareholders.

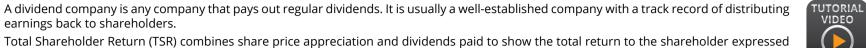


Chart Guide

SHAREINVESTOR
WEBPR

GUIDE

ShareInvestor WebPro > Screener > Market Screener (FA & TA) > select

- Fundamental Analysis Conditions tab > select (i) Dividend Yield, (ii) Dividend Payout, (iii) Total Debt To Equity, (iv) Total Shareholder Returns > click Add Criteria
- · Fundamental Analysis Conditions tab >select (v) Total Shareholder Returns
- Dividend Yield select (more than) type (5) % for the past select (1) financial year(s)
 Dividend Payout (Historical) select (more than) type (0.5) times for the past select (1)
- Total Debt To Equity select (less than) type (1) for the past select (1) financial year(s)
 Total Shareholder Return select (more than) type (5) % for the past select (3) financial
- year(s)
 Total Shareholder Return select (more than) type (5) % for the past select (5) financial
- > click Save Template > Create New Template type (Dividend Companies) > click Create > click Save Template as > select Dividend Companies >

- click Save > click Screen Now (may take a few minutes) > Sort By: Select (Dividend Vield) Select (Desc) > Mouse over stock name > Factsheet > looking for Total Shareholder Return



ZHULIAN CORPORATION BERHAD (5131)



		Dividend Capital Received Appreciation	Total Shareholder Return		
	5 Days		-0.050	1	-2.62 %
Return	10 Days	0.030	-0.080	1	-2.58 %
	20 Days	0.030	-0.110		-4.06 %
Medium Term Return	3 Months	0.030	+0.130	-	+9.25 %
	6 Months	0.110	+0.401		+35.02 %
	1 Year	0.200	+0.634		+68.03 %
	2 Years	0.300	+0.496		+58.36 %
Long Term Return	3 Years	0.400	+0.488		+64.72 %
	5 Years	0.540	+0.574		+86.63 %
Annualised Return	Annualised	14		_	+13.29 %



TALIWORKS CORPORATION **BERHAD** (8524)



Period		Dividend Capital Received Appreciation	Total Shareholder Return		
	5 Days		+0.010	1	+1.19 %
Short Term Return	10 Days		+0.015	ı	+1.80 %
	20 Days	14	+0.020	1	+2.41 %
	3 Months	0.017	+0.016		+3.83 %
Medium Term Return	6 Months	0.033	+0.040	-	+9.01 %
	1 Year	0.066	+0.005	= 1	+8.40 %
	2 Years	0.119	-0.085		+3.64 %
Long Term Return	3 Years	0.183	+0.310		+91.30 %
	5 Years	0.323	-0.008		+36.71 9
Annualised Return	Annualised			•	+6.45 %



FIMA CORPORATION BERHAD (3107)



Period		Dividend Received	Capital Appreciation	Total Shareholder Return	1
	5 Days		+0.050		+2.78 %
Short Term Return	10 Days		+0.050		+2.78 %
Keturn	20 Days	ů.	+0.050		+2.78 %
Medium Term Return	3 Months	-			
	6 Months	0.050	+0.140	_	+11.11
	1 Year	0.125	+0.450	8	+41.07 %
Long Term Return	2 Years	0.250	-0.050	_	+10.53
	3 Years	0.375	-0.077		+15.46
	5 Years	0.600	-0.302		+13.85 9
Annualised Return	Annualised				+2.63 %



BURSA



Period		Dividend Received	Capital Appreciation	Total Shareholder Retu	rn
	5 Days		-0.040	1	-0.49 %
Short Term Return	10 Days		-0.350		-4.11 %
Keturn	20 Days		-0.300		-3.55 %
	3 Months	14	-1.120	_	-12.07 %
Medium Term Return	6 Months	12	-0.560		-6.42 %
	1 Year	0.170	+0.670	_	+11.21 %
Long Term Return	2 Years	0.378	+2.020		+39.06 %
	3 Years	0.714	+0.528	_	+16.27 %
	5 Years	1.589	+2.605		+75.50 %
Annualised Return	Annualised			_	+11.91 %



JAYCORP



JAYCORP (715	2.MY)				
Period		Dividend Received	Capital Appreciation	Total Shareholder Retu	urn
	5 Days		-0.050	1	-2.99 %
Short Term Return	10 Days	(4)	-0.070		-4.14 %
	20 Days	-	-0.080		-4.71 %
	3 Months	0.050	-0.210		-8.74 %
Medium Term Return	6 Months	0.115	+0.100	-	+14.14 %
	1 Year	0.150	+0.820	g.	+121.25 %
	2 Years	0.220	+0.675		+94.71 %
Long Term Return	3 Years	0.300	+0.725	2	+114.63 %
	5 Years	0.510	+0.665	8	+123.04 %
Annualised Return	Annualised	-	-:		+17.40 %

Long Companies



ShareInvestor WebPro > Screener > Predefined TA Screens > select market BURSA > Most Long Signals > click Scan Results or mouse over each company > Charts > click Interactive Charts for Price & Volume Distribution

Definition

Top 9 stocks with Technical Analysis plus Pattern Matching by 60 pre-defined indicators by the system showing a higher probability of bullish sentiment on the share price.



ENEST GROUP BERHAD (3025)

ENEST

Price updated at 20 May 2021 09:08

Last: 0.140	Change: -	Volume: 45,000
Last: U. 14U	Change (%): -	Range: 0.140 - 0.140

TA Scanner Results based on historical data up to 20 May 2021

Condition	Signal	Explanation
Bollinger Band: Bullish Short Term Volatility Breakout and Trending	Long	1. Close price above upper bollinger band(33,1). 2. Volume above average volume(10). 3. Average volume(10) is above 300,000.
Bollinger Band: High Above Upper Bollinger Band	Neutral	1. High above upper bollinger band(20,2). 2. Average volume(5) is above 100,000.
Donchian Channels: High Above Upper Donchian Channels	Long	High crossed above the upper Donchian Channel(14,4)
Historical Volatility: Increasing Historical Volatility	Neutral	Historical Volatility(100,365) increasing for the last 10 days
MA: Medium Term Bullish Moving Average Crossover	Long	MA(25) crossed above MA(50) within the last 1 day.
MA: Short Term Bullish Moving Average Crossover	Long	MA(10) crossed above MA(15) within the last 1 day.
MACD: Bullish MACD Crossover	Long	MACD(12,26) diff line crossed above the MACD(12,26) signal line. MACD Histogram(12,26) is above 0.
Price: New 52 Week High	Long	1. Stock reach a new 52 week high. 2. Average volume(30) is above 50000.
Stochastic: Fast Stochastic Buy Signal	Long	1. Fast Stochastic(15,5) %K crossed above 20. 2. Fast Stochastic(15,5) %K 1 day ago was below 20 for the last 5 days. 3. Average volume(30) is above 50000
Volume: Volume Spike	Long	Volume is more than 500% above average volume(10). Volume above 200000. Close price above 0.10



SOLUTION GROUP BERHAD (0093)

SOLUTN

Price updated at 20 May 2021 16:59

1 210	Change: -0.070	Volume: 503,608
Last: 1.210	Change (%): -5.47	Range: 1.210 - 1.330

TA Scanner Results based on historical data up to 20 May 2021

Condition	Signal	Explanation
Bollinger Band: Bullish Long Term Volatility Breakout and Trending	Long	Close price above upper bollinger band(33,1). Volume above average volume(50). Average volume(50) is above 300,000.
Bollinger Band: Bullish Short Term Volatility Breakout and Trending	Long	Close price above upper bollinger band(33,1). Volume above average volume(10). Average volume(10) is above 300,000.
Bollinger Band: High Above Upper Bollinger Band	Neutral	1. High above upper bollinger band(20,2). 2. Average volume(5) is above 100,000.
Donchian Channels: High Above Upper Donchian Channels	Long	High crossed above the upper Donchian Channel(14,4)
Parabolic SAR: Bearish Parabolic SAR Reversal	Neutral	Parabolic SAR 1 day ago above close price day ago for the last 5 days. Parabolic SAR below close price
Volume: 10 Days large value Buy Up trade	Long	1. 150K value Buy Up greater than Sell Down by 20% for 10 days. 2. 50K-100K value Buy Up greater than Sell Down by 20% for 10 days. 3. Average volume(10) is above 1000000
Volume: 5 Days large value Buy Up trade	Long	1. 150K value Buy Up greater than Sell Down by 20% for 5 days. 2. 50K-100K value Buy Up greater than Sell Down by 20% for 5 days. 3. Average volume(10) is above 1000000
Volume: Volume Spike	Long	Volume is more than 500% above average volume(10). Volume above 200000. Close price above 0.10



SCGM BERHAD (7247)

SCGM

Price updated at 20 May 2021 16:59

Last: 2.250	Change: -	Volume: 16,621	
Last: 2.250	Change (%): -	Range: 2.230 - 2.300	
TA Scanner Results based on historical data up to 20 May 2021			

TA Scanner Results based on historical data up to 20 May 2021				
Condition	Signal	Explanation		
Bollinger Band: Bullish Lower Bollinger Band Support	Long	Low 1 day ago below lower bollinger band(20,2). Close above close 1 day ago. Average volume(5) is above 100,000.		
DM: Bullish Directional Movement	Long	-DI(14) crossed below +DI(14)		
MA: Bullish Price Crossover	Long	Close price crossed above MA(40) within the last 1 day. Previous day close price is below the MA(10) for the last 5 days		
Parabolic SAR: Bearish Parabolic SAR Reversal	Neutral	Parabolic SAR 1 day ago above close price 1 day ago for the last 5 days. Parabolic SAR below close price		
Stochastic: Fast Stochastic Buy Signal	Long	Fast Stochastic(15,5) %K crossed above 20. Fast Stochastic(15,5) %K 1 day ago was below 20 for the last 5 days. Average volume(30) is above 50000		



LKL INTERNATIONAL **BERHAD (0182)**

LKL

Price updated at 20 May 2021 16:59

Last: 0.395	Change: -0.010	Volume: 2,957,337
Last: 0.393	Change (%): -2.47	Range: 0.390 - 0.445

Condition	Signal	Explanation
Bollinger Band: Bullish Long Term Volatility Breakout and Trending	Long	Close price above upper bollinger band(33,1). Volume above average volume(50). Average volume(50) is above 300,000.
Bollinger Band: Bullish Short Term Volatility Breakout and Trending	Long	Close price above upper bollinger band(33,1). Volume above average volume(10). Average volume(10) is above 300,000.
Bollinger Band: High Above Upper Bollinger Band	Neutral	1. High above upper bollinger band(20,2). 2. Average volume(5) is above 100,000.
Parabolic SAR: Bearish Parabolic SAR Reversal	Neutral	Parabolic SAR 1 day ago above close price 1 day ago for the last 5 days. Parabolic SAR below close price
RSI: Short Term RSI 50 Bullish Crossover	Long	RSI(20) crossed above 50 within the last 1 day and RSI(20) 1 day ago below 50 for the last 5 days. Volume above average volume(125), 3. Average volume(5) is above 100,000.
Volume: 5 Days large value Buy Up trade	Long	1. 150K value Buy Up greater than Sell Down by 20% for 5 days. 2. 50K-100K value Buy Up greater than Sell Down by 20% for 5 days. 3. Average volume(10) is above 1000000



PARAGON GLOBE BERHAD (3611)

PGLOBE

Price updated at 20 May 2021 16:59

Last: 0.800	Change: +0.030	Volume: 4,282
Last: 0.800	Change (%): +3.90	Range: 0.755 - 0.840

TA Scanner Results based on historical data up to 20 May 2021

Condition	Signal	Explanation
Bollinger Band: High Above Upper Bollinger Band	Neutral	High above upper bollinger band(20,2). Average volume(5) is above 100,000.
Donchian Channels: High Above Upper Donchian Channels	bove Upper Bollinger and band(20,2). 2. Average volume(conchian Channels: High bove Upper Donchian hannels MACD: Bullish MACD rossover Arabolic SAR: Bearish arabolic SAR Reversal band(20,2). 2. Average volume(High crossed above Channel(14,4) high crossed above Channel(14,2) bit the MACD(12,26) diff the MACD(12,26) signature MACD Histogram Neutral 1. Parabolic SAR 1 or price 1 day ago for 2. Parabolic SAR be	
MACD: Bullish MACD Crossover	Long	MACD(12,26) diff line crossed above the MACD(12,26) signal line. MACD Histogram(12,26) is above 0.
Parabolic SAR: Bearish Parabolic SAR Reversal	Neutral	Parabolic SAR 1 day ago above close price 1 day ago for the last 5 days. Parabolic SAR below close price
RSI: Short Term RSI 50 Bullish Crossover	Long	RSI(20) crossed above 50 within the last 1 day and RSI(20) 1 day ago below 50 for the last 5 days. Volume above average volume(125). Average volume(5) is above 100,000.
Volume: Volume Spike	Long	Volume is more than 500% above average volume(10). Volume above 200000. Close price above 0.10



RUBBEREX CORPORATION (M) BERHAD (7803)

RUBEREX

Price updated at 20 May 2021 16:59

	Lact. 1 210	Change: -0.070	Volume: 474,773		
		Change (%): -5.47	Range: 1.200 - 1.320		

TA Scanner Results based on historical data up to 20 May 2021

Condition	Signal	Explanation
Candlestick: Bullish Engulfing	Long	Bullish: Engulfing
DM: Bullish Directional Movement	Long	-DI(14) crossed below +DI(14)
MA: Bullish Price Crossover	Long	Close price crossed above MA(40) within the last 1 day. Previous day close price is below the MA(10) for the last 5 days
RSI: Short Term RSI 50 Bullish Crossover	Long	RSI(20) crossed above 50 within the last 1 day and RSI(20) 1 day ago below 50 for the last 5 days. Volume above average volume(125). Average volume(5) is above 100,000.
Volume: 10 Days large value Buy Up trade	Long	1. 150K value Buy Up greater than Sell Down by 20% for 10 days. 2. 50K-100K value Buy Up greater than Sell Down by 20% for 10 days. 3. Average volume(10) is above 1000000
Volume: 5 Days large value Buy Up trade	Long	1. 150K value Buy Up greater than Sell Down by 20% for 5 days. 2. 50K-100K value Buy Up greater than Sell Down by 20% for 5 days. 3. Average volume(10) is above 1000000



COMFORT GLOVES **BERHAD (2127)**

COMFORT

Price updated at 20 May 2021 16:59

Last: 2.310	Change: -0.120	Volume: 194,514		
Last: 2.310	Change (%): -4.94	Range: 2.300 - 2.500		

Condition	Signal	Explanation
DM: Bullish Directional Movement	Long	-DI(14) crossed below +DI(14)
MA: Bullish Price Crossover	Long	Close price crossed above MA(40) within the last 1 day. Previous day close price is below the MA(10) for the last 5 days
RSI: Short Term RSI 50 Bullish Crossover	Long	1. RSI(20) crossed above 50 within the last 1 day and RSI(20) 1 day ago below 50 for the last 5 days. 2. Volume above average volume(125). 3. Average volume(5) is above 100,000.
Stochastic: Fast Stochastic Buy Signal	Long	1. Fast Stochastic(15,5) %K crossed above 20. 2. Fast Stochastic(15,5) %K 1 day ago was below 20 for the last 5 days. 3. Average volume(30) is above 50000
Volume: 5 Days large value Buy Up trade	Long	1. 150K value Buy Up greater than Sell Down by 20% for 5 days. 2. 50K-100K value Buy Up greater than Sell Down by 20% for 5 days. 3. Average volume(10) is above 1000000



GRAND HOOVER BERHAD (7010)

HOOVER

Price updated at 20 May 2021 16:54

1 000	Change: -0.070	Volume: 4,624	
Last: 1.080	Change (%): -6.09	Range: 1.080 - 1.180	
TA Conner Boults has	ad an historical data un to 30 M	In: : 2021	

TA Scanner Results based on hi	Storical dat	a up to 20 May 2021
Condition	Signal	Explanation
Bollinger Band: High Above Upper Bollinger Band	Neutral	1. High above upper bollinger band(20,2). 2. Average volume(5) is above 100,000.
DM: Bullish Directional Movement	Long	-DI(14) crossed below +DI(14)
Donchian Channels: High Above Upper Donchian Channels	Long	High crossed above the upper Donchian Channel(14,4)
Parabolic SAR: Bearish Parabolic SAR Reversal	Neutral	Parabolic SAR 1 day ago above close price 1 day ago for the last 5 days. Parabolic SAR below close price
Stochastic: Fast Stochastic Buy Signal	Long	1. Fast Stochastic(15,5) %K crossed above 20. 2. Fast Stochastic(15,5) %K 1 day ago was below 20 for the last 5 days. 3. Average volume(30) is above 50000
Volume: Volume Spike	Long	Volume is more than 500% above average volume(10). Volume above 200000. Close price above 0.10



SIME DARBY PLANTATION **BERHAD (5285)**

SIMEPLT

Price updated at 20 May 2021 16:55

4 450	0 - 0 - 0 - 0 - 0 - 0 - 0 - 0 - 0 - 0 -	Volume: 20,965
Last: 4.450	Change (%): +0.91	Range: 4.420 - 4.520

Condition	Signal	Explanation
Bollinger Band: Bearish Long Term Volatility Breakout and Trending	Short	1. Close price below lower bollinger band(33,1). 2. Volume above average volume(50). 3. Average volume(50) is above 300,000.
Bollinger Band: Bearish Short Term Volatility Breakout and Trending	Short	Close price below lower bollinger band(33,1). Volume above average volume(10). Average volume(10) is above 300,000.
CCI: Bullish CCI Oversold And Reversing	Long	1. CCI(26) below -100 and CCI(26) 1 day ago decreasing for the last 3 days. 2. CCI(26) above CCI(26) 1 day ago
MACD: Bearish MACD Crossover	Short	MACD(12,26) diff line crossed below the MACD(12,26) signal line. MACD Histogram(12,26) is below 0.
Price: Consecutive Days Loss	Short	Close price has been decreasing over the last 5 days. Average volume(5) is above 100,000.
Volume: 10 Days large value Buy Up trade	Long	1. 150K value Buy Up greater than Sell Down by 20% for 10 days. 2. 50K-100K value Buy Up greater than Sell Down by 20% for 10 days. 3. Average volume(10) is above 1000000
Volume: 5 Days large value Buy Up trade	Long	1. 150K value Buy Up greater than Sell Down by 20% for 5 days. 2. 50K-100K value Buy Up greater than Sell Down by 20% for 5 days. 3. Average volume(10) is above 1000000
Williams %R: Bullish Williams %R	Long	1. Williams %R(26) between -80 and -100. 2. Average volume(5) is above 100,000.

Disclaimer: The information on this page is provided as a service to readers. It does not constitute financial advice and/or any investment recommendations. Past performance is not indicative of future results. We assume no liability for damages resulting from or arising out of the use of such information. It would be best if you did your own research to make your personal investment decisions wisely or consult a licenced investment advisor.

Insider Activity

Definition

Insider Activity shows the trades made by substantial shareholders or directors of the company. Purchases by the directors and company share buyback may indicate the share price is undervalued and brings confidence to the price trend of the share price.



ShareInvestor WebPro > Fundamental > Insider Trades > click Search tab > Select Bursa > **click Stock name** > scroll up and leave at <Select Counter> Type Date Range for Announcement Date > click Search

Effective Change Date	Stock	stock Buyer/ Seller Name [Classification]			No. of Shares Afte Trade ['000]	
Effective Change Date	Name	e Buyer/ Seller Name [Classification]		Total % He		
05 May 2021 - 06 May 2021	3A	MR TEO KWEE HOCK [SSH]	Total 89	48,291	9.851	
05 May 2021 - 05 May 2021	AEON	EMPLOYEES PROVIDENT FUND BOARD [SSH]	-16	166,428	11.85	
7 May 2021 - 07 May 2021	AEONCR	STANDARD LIFE ABERDEEN PLC (REFER TO REMARKS) [SSH]	-21	16,155	6.328	
7 May 2021 - 07 May 2021	AEONCR	ABERDEEN ASSET MANAGEMENT PLC [SSH]	-21	16,155	6.328	
0 May 2021 - 10 May 2021	AFFIN	LEMBAGA TABUNG ANGKATAN TENTERA [SSH]	-300	749,440	0.520	
7 May 2021 - 07 May 2021	AFFIN	LEMBAGA TABUNG ANGKATAN TENTERA [SSH]	-26	749,740		
			294	244,269	1471	
5 May 2021 - 05 May 2021	AIRPORT	EMPLOYEES PROVIDENT FUND BOARD [SSH]			14.72	
6 May 2021 - 06 May 2021	ALAQAR	EMPLOYEES PROVIDENT FUND BOARD [SSH]	-949	79,857	5.024	
6 May 2021 - 06 May 2021	ALLIANZ	EMPLOYEES PROVIDENT FUND BOARD [SSH]	1	10,323	5.826	
5 May 2021 - 05 May 2021	ALLIANZ	EMPLOYEES PROVIDENT FUND BOARD [SSH]	2	10,322	5.826	
7 May 2021 - 07 May 2021	AMBANK	EMPLOYEES PROVIDENT FUND BOARD [SSH]	-170	322,521	9.749	
6 May 2021 - 06 May 2021	AMBANK	EMPLOYEES PROVIDENT FUND BOARD [SSH]	-167	322,691	9.755	
5 May 2021 - 05 May 2021	AMBANK	EMPLOYEES PROVIDENT FUND BOARD [SSH]	-200	322,858	9.76	
1 May 2021 - 11 May 2021	AMPROP	TAN SRI AZMAN HASHIM [SSH]	500,160	1,024,985	84.35	
1 May 2021 - 11 May 2021	AMPROP	AMCORP GROUP BERHAD [SSH]	500,000	995,626	81.93	
1 May 2021 - 11 May 2021	AMPROP	CLEAR GOAL SDN BHD [SSH]	500,000	995,626	81.93	
May 2021 - 11 May 2021	AMPROP-PB	AMCORP GROUP BERHAD [SSH]	-500,000			
May 2021 - 11 May 2021	AMPROP-PB	TAN SRI AZMAN HASHIM [SSH]	-500,160			
May 2021 - 11 May 2021	AMPROP-PB	CLEAR GOAL SDN BHD [SSH]	-500,000			
1 May 2021 - 04 May 2021	AMTEL	GAINFACTOR SDN. BHD. [SSH]	-80	9,054	9.28	
' May 2021 - 07 May 2021	AMWAY	EMPLOYEES PROVIDENT FUND BOARD [SSH]	-16	11,055	6.72	
May 2021 - 06 May 2021	ANCOM	DATO' SIEW KA WEI [DIR/CEO]		12,115	20.2	
May 2021 - 05 May 2021	ANCOMLB	DATO' SIEW KA WEI [SSH]	-168	161,823	34.1	
6 May 2021 - 05 May 2021	ANCOMLB	DATO SIEW KA WEI [DIR/CEO]	-168	161,823	34.1	
		DATO' SIEW KA WEI [DIR/CEO] DATO' SHAHRIR BIN ABDUL IALIL [DIR/CEO]	-140	101,023	34.1	
May 2021 - 10 May 2021	ARANK		_	422	0.0	
May 2021 - 05 May 2021	ARANK	MR GAN CHOON SUN [DIR/CEO]	-100	422	0.24	
May 2021 - 10 May 2021	ARMADA	MR GARY NEAL CHRISTENSON [DIR/CEO]	5,437	5,437	0.09	
' May 2021 - 07 May 2021	AXREIT	EMPLOYEES PROVIDENT FUND BOARD [SSH]	223	214,630	14.8	
7 May 2021 - 07 May 2021	AXREIT	KUMPULAN WANG PERSARAAN (DIPERBADANKAN) [SSH]	-120	174,354	12.0	
May 2021 - 06 May 2021	AXREIT	EMPLOYEES PROVIDENT FUND BOARD [SSH]	95	214,407	14.8	
5 May 2021 - 05 May 2021	AXREIT	EMPLOYEES PROVIDENT FUND BOARD [SSH]	177	214,312	14.8	
May 2021 - 07 May 2021	BAUTO	DATO' AMER HAMZAH BIN AHMAD [SSH]	125	167,404	14.4	
5 May 2021 - 07 May 2021	BAUTO	DATO' SRI YEOH CHOON SAN [SSH]	125	166,448	14.3	
May 2021 - 07 May 2021	BAUTO	DATO' SRI YEOH CHOON SAN [DIR/CEO]	125	166,448	14.3	
May 2021 - 07 May 2021	BAUTO	DATO' LEE KOK CHUAN [DIR/CEO]	125	164,801	14.1	
May 2021 - 07 May 2021	BAUTO	DATO' LEE KOK CHUAN [SSH]	125	164,801	14.1	
	BAUTO	DYNAMIC MILESTONE SDN BHD [SSH]	125	162,960	14.0	
6 May 2021 - 07 May 2021					_	
7 May 2021 - 07 May 2021	BIMB	EMPLOYEES PROVIDENT FUND BOARD [SSH]	-50	280,384	13.5	
1 May 2021 - 12 May 2021	BJCORP	ENCIK ABDUL JALIL BIN ABDUL RASHEED [DIR/CEO]	1,550	172,921	3.43	
7 May 2021 - 10 May 2021	BJCORP	TAN SRI DATO' SERI VINCENT TAN CHEE YIOUN [DIR/CEO]	-1,500	2,463,862	48.9	
0 May 2021 - 10 May 2021	BJFOOD	TAN SRI DATO' SERI VINCENT TAN CHEE YIOUN [SSH]	-4,000	251,105	70.6	
0 May 2021 - 10 May 2021	BJFOOD	BERJAYA GROUP BERHAD [SSH]	-4,000	206,630	58.1	
0 May 2021 - 10 May 2021	BJFOOD	BERJAYA CORPORATION BERHAD [SSH]	-4,000	206,630	58.1	
0 May 2021 - 10 May 2021	BJFOOD	JUARA SEJATI SDN BHD [SSH]	-4,000	57,330	16.1	
May 2021 - 10 May 2021	BJFOOD	BERJAYA LAND BERHAD [SSH]	-4,000	22,550	6.34	
May 2021 - 10 May 2021	BJFOOD	TERAS MEWAH SDN BHD [SSH]	-4,000	22,550	6.34	
6 May 2021 - 06 May 2021	BJFOOD	TAN SRI DATO' SERI VINCENT TAN CHEE YIOUN [SSH]	87	255,105	71.8	
2 May 2021 - 12 May 2021	BONIA	MR CHIANG SANG SEM [DIR/CEO]	163	142,427	70.8	
2 May 2021 - 12 May 2021	BONIA	MR CHIANG SANG SEM [SSH]	163	129,560	64.4	
May 2021 - 11 May 2021	BONIA	MR CHIANG SANG SEM [DIR/CEO]	80	142,264	70.7	
May 2021 - 11 May 2021	BONIA	MR CHIANG SANG SEM [SSH]	80	129,397	64.3	
) May 2021 - 10 May 2021	BONIA		18		70.7	
<u> </u>		MR CHIANG SANG SEM [DIR/CEO]		142,185	_	
May 2021 - 10 May 2021	BONIA	MR CHIANG SANG SEM [SSH]	18	129,318	64.3	
May 2021 - 07 May 2021	BURSA	EMPLOYEES PROVIDENT FUND BOARD [SSH]	81	55,076	6.80	
May 2021 - 06 May 2021	BURSA	EMPLOYEES PROVIDENT FUND BOARD [SSH]	286	54,995	6.79	
May 2021 - 05 May 2021	BURSA	EMPLOYEES PROVIDENT FUND BOARD [SSH]	109	54,708	6.76	
May 2021 - 10 May 2021	CAMRES	MR GOH YOK TEK [SSH]	-200			
May 2021 - 07 May 2021	CARIMIN	MR WONG KONG FOO [SSH]		50,960	21.7	
' May 2021 - 07 May 2021	CARIMIN	CIPTA PANTAS SDN. BHD. [SSH]		39,910	17.0	
May 2021 - 11 May 2021	ССВ	JARDINE CYCLE & CARRIAGE LIMITED [SSH]	28	76,196	75.6	
May 2021 - 11 May 2021	ССВ	JARDINE MATHESON HOLDINGS LIMITED [SSH]	28	76,196	75.6	
May 2021 - 11 May 2021	ССВ	JSH ASIAN HOLDINGS LIMITED [SSH]	28	76,196	75.6	
May 2021 - 11 May 2021	ССВ	JARDINE STRATEGIC SINGAPORE PTE LTD [SSH]	28	76,196	75.6	
May 2021 - 11 May 2021	ССВ	JMH INVESTMENTS LIMITED [SSH]	28	76,196	75.6	
1 May 2021 - 11 May 2021	ССВ	JARDINE STRATEGIC LIMITED [SSH]	283		75.6	
				76,196	_	
Apr 2021 - 03 May 2021	CCB	JARDINE STRATEGIC LIMITED [SSH]	8,927	75,912	75.3	
Apr 2021 - 14 Apr 2021	ССВ	JARDINE STRATEGIC LIMITED [SSH]	66,985	66,985	66.4	
May 2021 - 07 May 2021	ССВ	JARDINE CYCLE & CARRIAGE LIMITED [SSH]	89	76,168	75.6	
May 2021 - 07 May 2021	ССВ	JARDINE STRATEGIC SINGAPORE PTE LTD [SSH]	89	76,168	75.6	
May 2021 - 07 May 2021	ССВ	JSH ASIAN HOLDINGS LIMITED [SSH]	89	76,168	75.6	
May 2021 - 07 May 2021	ССВ	JMH INVESTMENTS LIMITED [SSH]	89	76,168	75.6	
May 2021 - 07 May 2021	ССВ	JARDINE MATHESON HOLDINGS LIMITED [SSH]	89	76,168	75.6	
May 2021 - 07 May 2021	ССВ	OPEN ROAD ASIA SDN BHD [SSH]	5,060	5,060	5.02	
May 2021 - 10 May 2021	CIHLDG	DATO' SUKUMARAN S/O RAMASAMY [DIR/CEO]	18	3,000	1.85	
May 2021 - 07 May 2021	CMMT	EMPLOYEES PROVIDENT FUND BOARD [SSH]	4	282,255	13.4	
May 2021 - 06 May 2021	CMMT	EMPLOYEES PROVIDENT FUND BOARD [SSH]	-1,640	282,250	13.4	
					13.4	
May 2021 - 07 May 2021	CMSB	EMPLOYEES PROVIDENT FUND BOARD [SSH]	-2,529	96,842		
May 2021 - 10 May 2021	CMSB	LEMBAGA TABUNG HAJI [SSH]	-951	84,419		
May 2021 - 06 May 2021	CMSB	EMPLOYEES PROVIDENT FUND BOARD [SSH]	-1,130	99,371		
' May 2021 - 07 May 2021	CRG	DATO' SRI CHIANG FONG YEE [DIR/CEO]	25	245,749	30.5	
' May 2021 - 07 May 2021	CRG	DATO' SRI CHIANG FONG YEE [SSH]	25	245,749	30.5	
May 2021 - 11 May 2021	CUSCAPI	DATUK JAYAKUMAR A/L PANNEER SELVAM [SSH]	2,000	204,959	23.8	
					_	
1 May 2021 - 11 May 2021	CUSCAPI	DATUK JAYAKUMAR A/L PANNEER SELVAM [DIR/CEO]	2,000	204,959	23.8	

	ay 2021 - 15 N	May 2021)	,			
	Canali				No. of Shares After	
Effective Change Date	Stock Name	Buyer/ Seller Name [Classification]	/ (Sold) ['000]	Trade	[000]	
05 May 2024 05 May 2024	DAVANG	UDUGUADTA IAMAAU CDN DUD (CCU)	Total	Total	% Held	
05 May 2021 - 05 May 2021 12 May 2021 - 12 May 2021	DAYANG	URUSHARTA JAMAAH SDN BHD [SSH] DATO ROZABIL @ ROZAMUJIB BIN ABDUL RAHMAN [DIR/CEO]	-319 100	94,891 331,024	8.196 21.702	
12 May 2021 - 12 May 2021	DESTINI	DATO' ROZABIL @ ROZAMUJIB BIN ABDUL RAHMAN [SSH]	100	331,024	21.702	
I1 May 2021 - 11 May 2021	DESTINI	DATO' ROZABIL @ ROZAMUJIB BIN ABDUL RAHMAN [SSH]	174	330,924	21.695	
11 May 2021 - 11 May 2021	DESTINI	DATO' ROZABIL @ ROZAMUJIB BIN ABDUL RAHMAN [DIR/CEO]	174	330,924	21.695	
10 May 2021 - 10 May 2021	DESTINI	DATO' ROZABIL @ ROZAMUJIB BIN ABDUL RAHMAN [DIR/CEO]	200	330,750	21.684	
10 May 2021 - 10 May 2021	DESTINI	DATO' ROZABIL @ ROZAMUJIB BIN ABDUL RAHMAN [SSH]	200	330,750	21.684	
07 May 2021 - 07 May 2021	DIALOG	EMPLOYEES PROVIDENT FUND BOARD [SSH]	190	609,491	10.8	
06 May 2021 - 06 May 2021	DIALOG	EMPLOYEES PROVIDENT FUND BOARD [SSH]	720	609,300	10.8	
05 May 2021 - 05 May 2021	DIALOG	EMPLOYEES PROVIDENT FUND BOARD [SSH]	690	608,580	10.79	
07 May 2021 - 07 May 2021	DIGI	EMPLOYEES PROVIDENT FUND BOARD [SSH]	370	1,159,570	14.914	
6 May 2021 - 06 May 2021 7 May 2021 - 07 May 2021	DIGI	EMPLOYEES PROVIDENT FUND BOARD [SSH] EMPLOYEES PROVIDENT FUND BOARD [SSH]	-679	1,159,200 68,087	9.644	
2 May 2021 - 12 May 2021	E&O	MR KHOO SIONG KEE [DIR/CEO]	125	125	0.01	
2 May 2021 - 12 May 2021	E&O	MR LIM KIEN LAI @ LIM KEAN LAI [DIR/CEO]	10	10	0.001	
0 May 2021 - 11 May 2021	E&O	DATUK TEE ENG HO [DIR/CEO]	5,951	654,532	45.73	
0 May 2021 - 11 May 2021	E&O	MR TEE ENG SENG [SSH]	5,951	654,247	45.71	
0 May 2021 - 11 May 2021	E&O	DATUK TEE ENG HO [SSH]	5,951	654,247	45.71	
0 May 2021 - 11 May 2021	E&O	DATIN TOH SIEW CHUON [SSH]	5,951	511,106	35.71	
0 May 2021 - 11 May 2021	E&O	AMAZING PARADE SDN BHD [SSH]	5,951	510,821	35.69	
7 May 2021 - 07 May 2021	E&O	DATUK TEE ENG HO [DIR/CEO]	521	648,581	45.31	
7 May 2021 - 07 May 2021	E&O	MR TEE ENG SENG [SSH]	521	648,296	45.29	
7 May 2021 - 07 May 2021	E&O	DATUK TEE ENG HO [SSH]	521	648,296	45.29	
7 May 2021 - 07 May 2021	E&O	DATIN TOH SIEW CHUON [SSH]	521	505,155	35.29	
7 May 2021 - 07 May 2021	E&O	AMAZING PARADE SDN BHD [SSH]	521	504,870	35.27	
0 May 2021 - 11 May 2021	EATECH	DATUK DATO' ABDUL HAK BIN MD. AMIN [SSH]	-1,234	445		
0 May 2021 - 11 May 2021	ECM	DATO' LIM KIAN ONN [DIR/CEO]	476	167,225	34.844	
0 May 2021 - 11 May 2021	ECM	DATO LIM KIAN ONN [SSH]	476	167,225	34.844	
6 May 2021 - 07 May 2021	ECM	DATO LIM KIAN ONN [DIR/CEO]	105	166,748	34.744	
6 May 2021 - 07 May 2021	ECM	DATO LIM KIAN ONN [SSH]		166,748	_	
1 May 2021 - 11 May 2021	EITA	MR LIM JOO SWEE [DIR/CEO]	10	40,340	15.516	
1 May 2021 - 11 May 2021	EITA	MR LIM JOO SWEE [SSH] MADAM GOH KIN BEE [SSH]	10	40,340	15.516	
1 May 2021 - 11 May 2021 0 May 2021 - 10 May 2021	ESCERAM	ENCIK ROSLI BIN HAMAT [SSH]	1,458	47,493	9.55	
0 May 2021 - 10 May 2021 0 May 2021 - 10 May 2021	ESCERAM	ENCIK ROSLAND BIN OTHMAN [SSH]	767	39,971	8.04	
6 Apr 2021 - 16 Apr 2021	EWINT	HONG LEONG COMPANY (MALAYSIA) BERHAD [SSH]	-648,000	39,971	0.04	
6 Apr 2021 - 16 Apr 2021	EWINT	HL HOLDINGS SDN BHD [SSH]	-648,000			
7 May 2021 - 07 May 2021	F&N	EMPLOYEES PROVIDENT FUND BOARD [SSH]	58	46,383	12.646	
5 May 2021 - 05 May 2021	F&N	EMPLOYEES PROVIDENT FUND BOARD [SSH]	18	46,324	12.63	
0 May 2021 - 10 May 2021	FARLIM	FARLIM HOLDING SDN. BHD. [SSH]	-10	72,675	47.492	
7 May 2021 - 07 May 2021	FBBHD	MR NG KIAN BOON [SSH]	300	186,647	86.411	
7 May 2021 - 07 May 2021	FBBHD	MR NG KIAN BOON [DIR/CEO]	300	186,647	86.411	
0 May 2021 - 10 May 2021	FRONTKN-WB	MR NG WAI PIN [DIR/CEO]	-1,255	109,047	20.805	
7 May 2021 - 07 May 2021	GENP	EMPLOYEES PROVIDENT FUND BOARD [SSH]	314	120,510	13.432	
6 May 2021 - 06 May 2021	GENP	EMPLOYEES PROVIDENT FUND BOARD [SSH]	-694	120,196	13.397	
5 May 2021 - 05 May 2021	GENP	EMPLOYEES PROVIDENT FUND BOARD [SSH]	904	120,890	13.474	
0 May 2021 - 10 May 2021	GPHAROS	TERENGGANU INCORPORATED SDN. BHD. [SSH]	-102	85,585	62.083	
7 May 2021 - 07 May 2021	GPHAROS	TERENGGANU INCORPORATED SDN. BHD. [SSH]	-442	85,687	62.156	
6 May 2021 - 07 May 2021	GREATEC	DATO' SERI WONG SIEW HAI [DIR/CEO]	40	674	0.054	
6 May 2021 - 06 May 2021	GREATEC	MR TAN ENG KEE [DIR/CEO]	50	847,831	67.718	
6 May 2021 - 06 May 2021	GREATEC	MR TAN ENG KEE [SSH]	50	847,831	67.718	
0 May 2021 - 12 May 2021	GTRONIC	GENERAL PRODUCE AGENCY SDN. BERHAD [SSH]	12	52,855		
0 May 2021 - 12 May 2021	GTRONIC	MR NG KWENG CHONG [DIR/CEO]	12	38,630	5.77	
0 May 2021 - 12 May 2021	GTRONIC	MR NG KWENG CHONG [SSH]	12	35,735		
7 May 2021 - 07 May 2021	HARTA	EMPLOYEES PROVIDENT FUND BOARD [SSH]	558	250,020	7.294	
6 May 2021 - 06 May 2021	HARTA	EMPLOYEES PROVIDENT FUND BOARD [SSH]	3,000	249,462	7.278	
6 May 2021 - 06 May 2021	HARTA	MR KUAN KAM HON @ KWAN KAM ONN [DIR/CEO] MR KUAN KAM HON @ KWAN KAM ONN [SSH]	-100,820 -100,820	1,582,808	46.178	
6 May 2021 - 06 May 2024				1,582,808	46.178	
				1.267.971	36.00	
6 May 2021 - 06 May 2021	HARTA	MR KUAN KAM PENG [SSH]	-412,451	1,267,871	36.99	
6 May 2021 - 06 May 2021 6 May 2021 - 06 May 2021		MR KUAN KAM PENG [SSH] HARTALEGA INDUSTRIES SDN BHD [SSH]	-412,451 -443,241	1,175,318	34.29	
6 May 2021 - 06 May 2021 6 May 2021 - 06 May 2021 6 May 2021 - 06 May 2021	HARTA HARTA	MR KUAN KAM PENG [SSH] HARTALEGA INDUSTRIES SDN BHD [SSH] BUDI TENGGARA SDN BHD [SSH]	-412,451 -443,241 269,429	1,175,318 294,918	34.29 8.604	
6 May 2021 - 06 May 2021 6 May 2021 - 06 May 2021 6 May 2021 - 06 May 2021 5 May 2021 - 05 May 2021	HARTA HARTA HARTA	MR KUAN KAM PENG [SSH] HARTALEGA INDUSTRIES SDN BHD [SSH]	-412,451 -443,241	1,175,318	34.29 8.604 7.19	
6 May 2021 - 06 May 2021 6 May 2021 - 06 May 2021 6 May 2021 - 06 May 2021 5 May 2021 - 05 May 2021 7 May 2021 - 07 May 2021	HARTA HARTA HARTA	MR KUAN KAM PENG [SSH] HARTALEGA INDUSTRIES SDN BHD [SSH] BUDI TENGGARA SDN BHD [SSH] EMPLOYEES PROVIDENT FUND BOARD [SSH]	-412,451 -443,241 269,429 3,093	1,175,318 294,918 246,462	34.29 8.604 7.19 10.442	
6 May 2021 - 06 May 2021 6 May 2021 - 06 May 2021 6 May 2021 - 06 May 2021 5 May 2021 - 05 May 2021 7 May 2021 - 07 May 2021 6 May 2021 - 06 May 2021	HARTA HARTA HARTA HARTA HLBANK	MR KUAN KAM PENG [SSH] HARTALEGA INDUSTRIES SDN BHD [SSH] BUDI TENGGARA SDN BHD [SSH] EMPLOYEES PROVIDENT FUND BOARD [SSH] EMPLOYEES PROVIDENT FUND BOARD [SSH]	-412,451 -443,241 269,429 3,093 -15	1,175,318 294,918 246,462 217,891	34.29 8.604 7.19 10.442 10.443	
6 May 2021 - 06 May 2021 6 May 2021 - 06 May 2021 6 May 2021 - 06 May 2021 5 May 2021 - 05 May 2021 7 May 2021 - 07 May 2021 6 May 2021 - 06 May 2021 5 May 2021 - 05 May 2021	HARTA HARTA HARTA HARTA HLBANK HLBANK	MR KUAN KAM PENG [SSH] HARTALEGA INDUSTRIES SDN BHD [SSH] BUDI TENGGARA SDN BHD [SSH] EMPLOYEES PROVIDENT FUND BOARD [SSH] EMPLOYEES PROVIDENT FUND BOARD [SSH] EMPLOYEES PROVIDENT FUND BOARD [SSH]	-412,451 -443,241 269,429 3,093 -15	1,175,318 294,918 246,462 217,891 217,905	34.29 8.604 7.19 10.442 10.443	
6 May 2021 - 06 May 2021 6 May 2021 - 06 May 2021 6 May 2021 - 06 May 2021 5 May 2021 - 05 May 2021 7 May 2021 - 07 May 2021 6 May 2021 - 06 May 2021 5 May 2021 - 05 May 2021 2 May 2021 - 12 May 2021	HARTA HARTA HARTA HARTA HLBANK HLBANK HLBANK	MR KUAN KAM PENG [SSH] HARTALEGA INDUSTRIES SDN BHD [SSH] BUDI TENGGARA SDN BHD (SSH) EMPLOYEES PROVIDENT FUND BOARD [SSH]	-412,451 -443,241 269,429 3,093 -15 99 102	1,175,318 294,918 246,462 217,891 217,905 217,806	34.29 8.604 7.19 10.442 10.443	
6 May 2021 - 06 May 2021 6 May 2021 - 06 May 2021 6 May 2021 - 06 May 2021 5 May 2021 - 05 May 2021 7 May 2021 - 07 May 2021 6 May 2021 - 06 May 2021 5 May 2021 - 05 May 2021 2 May 2021 - 12 May 2021 1 May 2021 - 11 May 2021	HARTA HARTA HARTA HARTA HLBANK HLBANK HLBANK HLBANK HLBANK	MR KUAN KAM PENG [SSH] HARTALEGA INDUSTRIES SDN BHD [SSH] BUDI TENGGARA SDN BHD (SSH) EMPLOYEES PROVIDENT FUND BOARD [SSH] EMCIK LAU KIING KANG [DIR/CEO]	-412,451 -443,241 269,429 3,093 -15 99 102 30	1,175,318 294,918 246,462 217,891 217,905 217,806 3,402	34.29 8.604 7.19 10.442 10.443 10.438 0.619	
6 May 2021 - 06 May 2021 6 May 2021 - 06 May 2021 6 May 2021 - 06 May 2021 5 May 2021 - 05 May 2021 7 May 2021 - 07 May 2021 6 May 2021 - 06 May 2021 5 May 2021 - 105 May 2021 2 May 2021 - 12 May 2021 1 May 2021 - 11 May 2021 1 May 2021 - 11 May 2021	HARTA HARTA HARTA HARTA HLBANK HLBANK HLBANK HLBANK HSL HSL	MR KUAN KAM PENG [SSH] HARTALEGA INDUSTRIES SDN BHD [SSH] BUDI TENGGARA SDN BHD (SSH) EMPLOYEES PROVIDENT FUND BOARD [SSH] ENCIK LAU KIING KANG [DIR/CEO] DATO YU CHEE HOE [DIR/CEO]	-412,451 -443,241 269,429 3,093 -15 99 102 30 150	1,175,318 294,918 246,462 217,891 217,905 217,806 3,402 343,998	34.29 8.604 7.19 10.442 10.443 10.438 0.619 62.6	
6 May 2021 - 06 May 2021 6 May 2021 - 06 May 2021 6 May 2021 - 05 May 2021 5 May 2021 - 05 May 2021 7 May 2021 - 07 May 2021 6 May 2021 - 06 May 2021 5 May 2021 - 05 May 2021 2 May 2021 - 05 May 2021 2 May 2021 - 12 May 2021 1 May 2021 - 11 May 2021 1 May 2021 - 11 May 2021 1 May 2021 - 11 May 2021	HARTA HARTA HARTA HARTA HARTA HLBANK HLBANK HLBANK HSL HSL	MR KUAN KAM PENG [SSH] HARTALEGA INDUSTRIES SDN BHD [SSH] BUDI TENGGARA SDN BHD (SSH) EMPLOYEES PROVIDENT FUND BOARD [SSH] ENCIK LAU KIING KANG [DIR/CEO] DATO YU CHEE HOE [DIR/CEO]	-412,451 -443,241 269,429 3,093 -15 99 102 30 150	1,175,318 294,918 246,462 217,891 217,905 217,806 3,402 343,998 22,731	34.29 8.604 7.19 10.442 10.443 0.619 62.6 62.6 0.614	
6 May 2021 - 06 May 2021 6 May 2021 - 06 May 2021 6 May 2021 - 05 May 2021 5 May 2021 - 05 May 2021 5 May 2021 - 07 May 2021 6 May 2021 - 06 May 2021 5 May 2021 - 05 May 2021 2 May 2021 - 11 May 2021 1 May 2021 - 11 May 2021 0 May 2021 - 10 May 2021 0 May 2021 - 10 May 2021	HARTA HARTA HARTA HARTA HARTA HLBANK HLBANK HLBANK HSL HSL HSL HSL HSL HSL HSL HSL HSL	MR KUAN KAM PENG [SSH] HARTALEGA INDUSTRIES SDN BHD [SSH] BUDI TENGGARA SDN BHD [SSH] EMPLOYEES PROVIDENT FUND BOARD [SSH] ENCIK LAU KIING KANG [DIR/CEO] DATO YU CHEE HOE [DIR/CEO] DATO YU CHEE HOE [SSH] ENCIK LAU KIING KANG [DIR/CEO] DATO YU CHEE HOE [SSH]	-412,451 -443,241 269,429 3,093 -15 99 102 30 150 150 20 52	1,175,318 294,918 246,462 217,891 217,905 217,806 3,402 343,998 22,731 3,372	34.29 8.604 7.19 10.443 10.438 0.619 62.6 62.6 0.614 62.573	
6 May 2021 - 06 May 2021 6 May 2021 - 06 May 2021 6 May 2021 - 05 May 2021 5 May 2021 - 05 May 2021 5 May 2021 - 07 May 2021 6 May 2021 - 06 May 2021 5 May 2021 - 05 May 2021 2 May 2021 - 11 May 2021 1 May 2021 - 11 May 2021 0 May 2021 - 10 May 2021 0 May 2021 - 10 May 2021	HARTA HARTA HARTA HARTA HLBANK HLBANK HLBANK HSL HSL HSL HSL HSL	MR KUAN KAM PENG [SSH] HARTALEGA INDUSTRIES SDN BHD [SSH] BUDI TENGGARA SDN BHD [SSH] EMPLOYEES PROVIDENT FUND BOARD [SSH] ENCIK LAU KIING KANG [DIR/CEO] DATO YU CHEE HOE [DIR/CEO] ENCIK LAU KIING KANG [DIR/CEO] DATO YU CHEE HOE [SSH] ENCIK LAU KIING KANG [DIR/CEO]	-412,451 -443,241 269,429 3,093 -15 99 102 30 150 150 20 52	1,175,318 294,918 246,462 217,891 217,905 217,806 3,402 343,998 22,731 3,372 343,848	34.29 8.604 7.19 10.443 10.438 0.619 62.6 62.6 0.614 62.573	
6 May 2021 - 06 May 2021 6 May 2021 - 06 May 2021 5 May 2021 - 06 May 2021 5 May 2021 - 05 May 2021 7 May 2021 - 07 May 2021 6 May 2021 - 07 May 2021 6 May 2021 - 07 May 2021 1 May 2021 - 11 May 2021 0 May 2021 - 10 May 2021 0 May 2021 - 10 May 2021 0 May 2021 - 10 May 2021	HARTA HARTA HARTA HARTA HARTA HLBANK HLBANK HLBANK HSL HSL HSL HSL HSL HSL HSL HSL HSL	MR KUAN KAM PENG [SSH] HARTALEGA INDUSTRIES SDN BHD [SSH] BUDI TENGGARA SDN BHD [SSH] EMPLOYEES PROVIDENT FUND BOARD [SSH] ENCIK LAU KIING KANG [DIR/CEO] DATO YU CHEE HOE [DIR/CEO] DATO YU CHEE HOE [SSH] ENCIK LAU KIING KANG [DIR/CEO] DATO YU CHEE HOE [SSH]	-412,451 -443,241 269,429 3,093 -15 99 102 30 150 150 20 52	1,175,318 294,918 246,462 217,891 217,905 217,806 3,402 343,998 22,731 3,372 343,848	34.29 8.604 7.19 10.442 10.443 0.619 62.6 62.6 0.614 62.573	
6 May 2021 - 06 May 2021 6 May 2021 - 06 May 2021 5 May 2021 - 06 May 2021 5 May 2021 - 05 May 2021 5 May 2021 - 07 May 2021 6 May 2021 - 07 May 2021 6 May 2021 - 07 May 2021 1 May 2021 - 12 May 2021 1 May 2021 - 11 May 2021 1 May 2021 - 11 May 2021 1 May 2021 - 11 May 2021 0 May 2021 - 10 May 2021	HARTA HARTA HARTA HARTA HARTA HIBANK	MR KUAN KAM PENG [SSH] HARTALEGA INDUSTRIES SDN BHD [SSH] BUDI TENGGARA SDN BHD (SSH) EMPLOYEES PROVIDENT FUND BOARD [SSH] ENCIK LAU KIING KANG [DIR/CEO] DATO YU CHEE HOE [SSH] MR LIM KAM SENG [SSH]	-412,451 -443,241 269,429 3,093 -15 99 102 30 150 150 20 52 52 -360	1,175,318 294,918 246,462 217,891 217,905 217,806 3,402 343,998 22,731 3,372 343,848 22,581	34.29 8.604 7.19 10.442 10.443 0.619 62.6 62.6 0.614 62.573 62.573	
6 May 2021 - 06 May 2021 6 May 2021 - 06 May 2021 6 May 2021 - 05 May 2021 5 May 2021 - 05 May 2021 7 May 2021 - 07 May 2021 6 May 2021 - 06 May 2021 6 May 2021 - 06 May 2021 2 May 2021 - 12 May 2021 1 May 2021 - 11 May 2021 1 May 2021 - 11 May 2021 1 May 2021 - 11 May 2021 0 May 2021 - 10 May 2021 0 May 2021 - 11 May 2021 0 May 2021 - 11 May 2021	HARTA HARTA HARTA HARTA HARTA HLBANK HLBANK HLBANK HSL	MR KUAN KAM PENG [SSH] HARTALEGA INDUSTRIES SDN BHD [SSH] BUDI TENGGARA SDN BHD [SSH] EMPLOYEES PROVIDENT FUND BOARD [SSH] EMCIK LAU KIING KANG [DIR/CEO] DATO YU CHEE HOE [DIR/CEO] DATO YU CHEE HOE [SSH] ENCIK LAU KIING KANG [DIR/CEO] DATO YU CHEE HOE [DIR/CEO] DATO YU CHEE HOE [SSH] MR LIM KAM SENG [SSH] TAN SRI LIM KIM HONG [SSH]	-412,451 -443,241 269,429 3,093 -15 99 102 30 150 150 20 52 52 -360 2,030 2,030 1,100	1,175,318 294,918 246,462 217,891 217,905 217,806 3,402 343,998 343,998 343,988 22,731 3,372 343,848 22,581	34.29 8.604 7.19 10.442 10.443 0.619 62.6 62.6 0.614 62.573 62.573 66.891 66.891 64.106	
6 May 2021 - 06 May 2021 6 May 2021 - 06 May 2021 6 May 2021 - 05 May 2021 5 May 2021 - 05 May 2021 7 May 2021 - 07 May 2021 6 May 2021 - 06 May 2021 6 May 2021 - 06 May 2021 15 May 2021 - 12 May 2021 11 May 2021 - 11 May 2021 11 May 2021 - 11 May 2021 11 May 2021 - 11 May 2021 10 May 2021 - 10 May 2021 00 May 2021 - 10 May 2021 00 May 2021 - 10 May 2021 00 May 2021 - 11 May 2021	HARTA HARTA HARTA HARTA HLBANK HLBANK HLBANK HSL	MR KUAN KAM PENG [SSH] HARTALEGA INDUSTRIES SDN BHD [SSH] BUDI TENGGARA SDN BHD [SSH] BUDI TENGGARA SDN BHD [SSH] EMPLOYEES PROVIDENT FUND BOARD [SSH] ENCIK LAU KIING KANG [DIR/CEO] DATO YU CHEE HOE [DIR/CEO] DATO YU CHEE HOE [SSH] ENCIK LAU KIING KANG [DIR/CEO] DATO YU CHEE HOE [SSH] TAN SHI LIM KAM SENG [SSH] TAN SRI LIM KIM HONG [SSH] TAN SRI LIM KIM HONG [SSH] TAN SRI LIM KIM HONG [DIR/CEO]	-412,451 -443,241 269,429 3,093 -15 99 102 30 150 20 52 52 -360 2,030 1,100 1,100	1,175,318 294,918 246,462 217,891 217,905 217,806 3,402 343,998 22,731 343,848 22,581 759,928 728,289 642,699	34.29 8.604 7.19 10.442 10.443 0.619 62.6 62.6 0.614 62.573 62.573 66.891 66.891 64.106	
6 May 2021 - 06 May 2021 6 May 2021 - 06 May 2021 6 May 2021 - 05 May 2021 5 May 2021 - 05 May 2021 7 May 2021 - 07 May 2021 6 May 2021 - 06 May 2021 6 May 2021 - 06 May 2021 15 May 2021 - 12 May 2021 11 May 2021 - 11 May 2021 11 May 2021 - 11 May 2021 11 May 2021 - 11 May 2021 10 May 2021 - 10 May 2021 00 May 2021 - 10 May 2021 00 May 2021 - 10 May 2021 00 May 2021 - 11 May 2021	HARTA HARTA HARTA HARTA HARTA HIBANK HLBANK HLBANK HSL	MR KUAN KAM PENG [SSH] HARTALEGA INDUSTRIES SDN BHD [SSH] BUDI TENGGARA SON BHD [SSH] EMPLOYEES PROVIDENT FUND BOARD [SSH] ENCIK LAU KIING KANG [DIR/CEO] DATO YU CHEE HOE [DIR/CEO] DATO YU CHEE HOE [SSH] ENCIK LAU KIING KANG [DIR/CEO] DATO YU CHEE HOE [SSH] MR LIM KAM SENG [SSH] TAN SRI LIM KIM HONG [SSH] TAN SRI LIM KIM HONG [SSH] TAN SRI LIM KIM HONG [DIR/CEO] SUMUR VENTURES SDN BHD [SSH]	-412,451 -443,241 269,429 3,093 -15 99 102 30 150 150 20 52 52 -360 2,030 2,030 1,100 1,100 800	1,175,318 294,918 246,462 217,891 217,905 217,806 3,402 343,998 22,731 3,372 343,848 22,581 759,928 759,928 728,289	34.29 8.604 7.19 10.442 10.443 0.619 62.6 62.6 0.614 62.573 66.891 66.891 64.106 56.573	
6 May 2021 - 06 May 2021 6 May 2021 - 06 May 2021 5 May 2021 - 06 May 2021 5 May 2021 - 07 May 2021 5 May 2021 - 07 May 2021 6 May 2021 - 07 May 2021 6 May 2021 - 07 May 2021 1 May 2021 - 11 May 2021 0 May 2021 - 10 May 2021 0 May 2021 - 10 May 2021 0 May 2021 - 11 May 2021	HARTA HARTA HARTA HARTA HARTA HIBANK	MR KUAN KAM PENG [SSH] HARTALEGA INDUSTRIES SDN BHD [SSH] BUDI TENGGARA SDN BHD (SSH) EMPLOYEES PROVIDENT FUND BOARD [SSH] ENCIK LAU KIING KANG [DIR/CEO] DATO YU CHEE HOE [DIR/CEO] DATO YU CHEE HOE [DIR/CEO] DATO YU CHEE HOE [SSH] FORIK LAU KIING KANG [DIR/CEO] DATO YU CHEE HOE [DIR/CEO] DATO YU CHEE HOE [DIR/CEO] DATO YU CHEE HOE [SSH] TAN SRI LIM KIM HONG [SSH] TAN SRI LIM KIM HONG [DIR/CEO] SUMUR WENTURES SDN BHD [SSH] TAN SRI LIM KIM HONG [SSH]	-412,451 -443,241 269,429 3,093 -15 99 102 30 150 150 20 52 52 -360 2,030 2,030 1,100 800 800	1,175,318 294,918 246,462 217,891 217,905 217,806 3,402 343,998 22,731 3,372 3,373 3,374 3,43,848 22,581 759,928 759,928 752,828 642,699 757,898	34.29 8.604 7.19 10.442 10.443 0.619 62.6 62.6 0.614 62.573 66.891 66.891 64.106 56.573 66.739	
6 May 2021 - 06 May 2021 6 May 2021 - 06 May 2021 6 May 2021 - 05 May 2021 5 May 2021 - 05 May 2021 7 May 2021 - 07 May 2021 6 May 2021 - 07 May 2021 6 May 2021 - 05 May 2021 2 May 2021 - 12 May 2021 2 May 2021 - 11 May 2021 1 May 2021 - 11 May 2021 1 May 2021 - 11 May 2021 0 May 2021 - 10 May 2021 0 May 2021 - 10 May 2021 0 May 2021 - 11 May 2021 0 May 2021 - 11 May 2021 0 May 2021 - 10 May 2021 0 May 2021 - 11 May 2021 0 May 2021 - 10 May 2021 0 May 2021 - 10 May 2021 0 May 2021 - 10 May 2021 0 May 2021 - 07 May 2021 6 May 2021 - 07 May 2021 6 May 2021 - 07 May 2021	HARTA HARTA HARTA HARTA HLBANK HLBANK HLBANK HSL	MR KUAN KAM PENG [SSH] HARTALEGA INDUSTRIES SDN BHD [SSH] BUDI TENGGARA SDN BHD [SSH] EMPLOYEES PROVIDENT FUND BOARD [SSH] ENCIK LAU KIING KANG [DIR/CEO] DATO YU CHEE HOE [DIR/CEO] DATO YU CHEE HOE [DIR/CEO] DATO YU CHEE HOE [SSH] ENCIK LAU KIING KANG [DIR/CEO] DATO YU CHEE HOE [SSH] TAN SRI LIM KAM SENG [SSH] TAN SRI LIM KIM HONG [SSH] TAN SRI LIM KIM HONG [DIR/CEO] SUMUR VENTURES SDN BHD [SSH] SUMURWANG SSN BHD [SSH] TAN SRI LIM KIM HONG [SSH]	-412,451 -443,241 269,429 3,093 -15 99 102 30 150 20 52 52 -360 2,030 2,030 1,100 1,100 800 800 200	1,175,318 294,918 246,462 217,891 217,905 217,806 3,402 343,998 22,731 3,372 343,848 22,581 759,928 759,928 728,289 642,699 757,898 757,898 757,898	34.29 8.604 7.19 10.442 10.443 10.438 62.6 62.6 62.6 62.6 62.573 62.573 66.735 66.735 66.735 64.035	
6 May 2021 - 06 May 2021 6 May 2021 - 06 May 2021 6 May 2021 - 05 May 2021 5 May 2021 - 05 May 2021 7 May 2021 - 07 May 2021 6 May 2021 - 07 May 2021 6 May 2021 - 06 May 2021 2 May 2021 - 12 May 2021 1 May 2021 - 11 May 2021 1 May 2021 - 11 May 2021 1 May 2021 - 11 May 2021 0 May 2021 - 10 May 2021 0 May 2021 - 10 May 2021 0 May 2021 - 11 May 2021 6 May 2021 - 07 May 2021 6 May 2021 - 07 May 2021 6 May 2021 - 06 May 2021 6 May 2021 - 06 May 2021	HARTA HARTA HARTA HARTA HARTA HIBANK HIBANK HIBANK HSL HSL HSL HSL HSL HSL HSL HSL HSL HWATAI IBHD IBHD IBHD IBHD IBHD IBHD IBHD IBH	MR KUAN KAM PENG [SSH] HARTALEGA INDUSTRIES SDN BHD [SSH] BUDI TENGGARA SON BHD [SSH] EMPLOYEES PROVIDENT FUND BOARD [SSH] EMCIK LAU KIING KANG [DIR/CEO] DATO YU CHEE HOE [DIR/CEO] DATO YU CHEE HOE [DIR/CEO] DATO YU CHEE HOE [SSH] ENCIK LAU KIING KANG [DIR/CEO] DATO YU CHEE HOE [SSH] MR LIM KAM SENG [SSH] TAN SRI LIM KIM HONG [SSH] TAN SRI LIM KIM HONG [DIR/CEO] SUMUR VENTURES SDN BHD [SSH] TAN SRI LIM KIM HONG [SSH] SUMUR VENTURES SDN BHD [SSH] SUMUR VENTURES SDN BHD [SSH] SUMUR VENTURES SDN BHD [SSH]	-412,451 -443,241 269,429 3,093 -15 99 102 30 150 150 20 52 52 -360 2,030 2,030 1,100 1,100 800 800 200 200	1,175,318 294,918 246,462 217,891 217,905 217,806 3,402 343,998 22,731 3,372 343,848 22,581 759,928 728,289 642,699 757,898 727,189 641,599	34.29 8.604 7.19 10.442 10.443 10.619 62.6 62.6 62.6 62.6 62.573 66.891 66.891 66.739 66.739 66.739 64.035 66.739	
6 May 2021 - 06 May 2021 5 May 2021 - 06 May 2021 7 May 2021 - 07 May 2021 7 May 2021 - 07 May 2021 2 May 2021 - 12 May 2021 2 May 2021 - 12 May 2021 1 May 2021 - 11 May 2021 1 May 2021 - 11 May 2021 1 May 2021 - 11 May 2021 0 May 2021 - 10 May 2021 0 May 2021 - 11 May 2021 0 May 2021 - 10 May 2021 6 May 2021 - 07 May 2021 6 May 2021 - 06 May 2021 6 May 2021 - 06 May 2021	HARTA HARTA HARTA HARTA HARTA HIBANK HIBANK HIBANK HSL	MR KUAN KAM PENG [SSH] HARTALEGA INDUSTRIES SDN BHD [SSH] BUDI TENGGARA SDN BHD [SSH] EMPLOYEES PROVIDENT FUND BOARD [SSH] ENCIK LAU KIING KANG [DIR/CEO] DATO YU CHEE HOE [DIR/CEO] DATO YU CHEE HOE [SSH] ENCIK LAU KIING KANG [DIR/CEO] DATO YU CHEE HOE [SSH] MR LIM KAM SENG [SSH] TAN SRI LIM KIM HONG [SSH] TAN SRI LIM KIM HONG [DIR/CEO] SUMUR VENTURES SDN BHD [SSH] TAN SRI LIM KIM HONG [SSH] SUMUR VENTURES SDN BHD [SSH] SUMUR VENTURES SDN BHD [SSH] SUMUR VENTURES SON BHD [SSH] TAN SRI LIM KIM HONG [DIR/CEO] SUMUR VENTURES SON BHD [SSH]	-412,451 -443,241 269,429 3,093 -15 99 102 30 150 20 52 -360 2,030 1,100 1,100 800 800 800 200 200 142	1,175,318 294,918 246,462 217,891 217,905 217,806 3,402 343,998 22,731 343,848 22,581 759,928 728,289 642,699 757,898 757,898 757,898 641,599 641,599 585,218	34.29 8.604 7.19 10.442 10.443 10.619 62.6 62.6 62.6 62.6 62.6 66.891 66.891 66.739 66.739 66.739 64.035 66.739 64.035	
6 May 2021 - 06 May 2021 6 May 2021 - 06 May 2021 6 May 2021 - 05 May 2021 5 May 2021 - 05 May 2021 7 May 2021 - 07 May 2021 6 May 2021 - 07 May 2021 6 May 2021 - 10 May 2021 1 May 2021 - 11 May 2021 0 May 2021 - 10 May 2021 0 May 2021 - 10 May 2021 0 May 2021 - 11 May 2021 0 May 2021 - 10 May 2021 0 May 2021 - 11 May 2021 0 May 2021 - 10 May 2021 0 May 2021 - 06 May 2021 1 May 2021 - 11 May 2021	HARTA HARTA HARTA HARTA HARTA HIBANK HIBANK HIBANK HSL	MR KUAN KAM PENG [SSH] HARTALEGA INDUSTRIES SDN BHD [SSH] BUDI TENGGARA SON BHD (SSH] EMPLOYEES PROVIDENT FUND BOARD [SSH] ENCIK LAU KIING KANG [DIR/CEO] DATO YU CHEE HOE [DIR/CEO] DATO YU CHEE HOE [SSH] ENCIK LAU KIING KANG [DIR/CEO] DATO YU CHEE HOE [SSH] MR LIM KAM SENG [SSH] TAN SH LIM KIM HONG [SSH] TAN SRI LIM KIM HONG [SSH] TAN SRI LIM KIM HONG [SSH] TAN SRI LIM KIM HONG [DIR/CEO] SUMUR VENTURES SDN BHD [SSH] TAN SRI LIM KIM HONG [DIR/CEO] SUMUR VENTURES SDN BHD [SSH] TAN SRI LIM KIM HONG [DIR/CEO] SUMUR VENTURES SDN BHD [SSH] TAN SRI LIM KIM HONG [DIR/CEO] SUMUR VENTURES SDN BHD [SSH] TAN SRI LIM KIM HONG [DSSH] TAN SRI LIM KIM HONG [SSH]	-412,451 -443,241 269,429 3,093 -15 99 102 30 150 20 52 -360 2,030 1,100 1,100 800 800 200 200 142 142	1,175,318 294,918 246,462 217,891 217,905 217,806 3,402 343,998 22,731 3,372 343,848 22,581 759,928 728,289 642,699 757,898 727,189 641,599 585,218	34.29 8.604 7.19 10.442 10.438 0.619 62.6 62.6 62.6 62.6 62.573 66.891 66.891 66.735 66.735 66.735 86.498 81.142	
6 May 2021 - 06 May 2021 6 May 2021 - 06 May 2021 6 May 2021 - 05 May 2021 5 May 2021 - 05 May 2021 7 May 2021 - 07 May 2021 6 May 2021 - 07 May 2021 6 May 2021 - 06 May 2021 2 May 2021 - 12 May 2021 1 May 2021 - 11 May 2021 1 May 2021 - 11 May 2021 1 May 2021 - 11 May 2021 0 May 2021 - 10 May 2021 0 May 2021 - 10 May 2021 0 May 2021 - 11 May 2021 6 May 2021 - 07 May 2021 6 May 2021 - 07 May 2021 6 May 2021 - 06 May 2021 6 May 2021 - 06 May 2021	HARTA HARTA HARTA HARTA HARTA HIBANK HIBANK HIBANK HSL	MR KUAN KAM PENG [SSH] HARTALEGA INDUSTRIES SDN BHD [SSH] BUDI TENGGARA SDN BHD [SSH] EMPLOYEES PROVIDENT FUND BOARD [SSH] ENCIK LAU KIING KANG [DIR/CEO] DATO YU CHEE HOE [DIR/CEO] DATO YU CHEE HOE [SSH] ENCIK LAU KIING KANG [DIR/CEO] DATO YU CHEE HOE [SSH] MR LIM KAM SENG [SSH] TAN SRI LIM KIM HONG [SSH] TAN SRI LIM KIM HONG [DIR/CEO] SUMUR VENTURES SDN BHD [SSH] TAN SRI LIM KIM HONG [SSH] SUMUR VENTURES SDN BHD [SSH] SUMUR VENTURES SDN BHD [SSH] SUMUR VENTURES SON BHD [SSH] TAN SRI LIM KIM HONG [DIR/CEO] SUMUR VENTURES SON BHD [SSH]	-412,451 -443,241 269,429 3,093 -15 99 102 30 150 20 52 -360 2,030 1,100 1,100 800 800 800 200 200 142	1,175,318 294,918 246,462 217,891 217,905 217,806 3,402 343,998 22,731 343,848 22,581 759,928 728,289 642,699 757,898 757,898 757,898 641,599 641,599 585,218	34.29 8.604 7.19 10.442 10.443 10.438 62.6 62.6 62.6 62.6 62.573 66.891 66.891 66.893 64.106 66.733 64.035 64.035 84.035 85.6498 81.142	

Disclaimer: The Information in Insider Activity is extracted from www.shareinvestor.com/fundamental/insider trades. The information on this page is provided as a service to readers. It does not constitute financial advice and/or any investment recommendations. We assume no liability for damages resulting from or arising out of the use of such information. Whilst every effort is made to ensure accuracy, the information presented is not the official record of shareholder filings. Readers are advised to read the original filings on the Bursa Malaysia website at www.bursamalaysia.com





Effective Change Date	Stock Name	Buyer/ Seller Name [Classification]	Bought / (Sold) ['000]	No. of Sha Trade	
06 May 2021 - 06 May 2021	Name IBHD-PA	SUMURWANG SDN BHD [SSH]	Total	Total 498,399	% He
1 May 2021 - 11 May 2021	IGBREIT	KUMPULAN WANG PERSARAAN (DIPERBADANKAN) [SSH]	98	267,297	7.494
07 May 2021 - 07 May 2021 10 May 2021 - 10 May 2021	IGBREIT	EMPLOYEES PROVIDENT FUND BOARD ("EPF BOARD") [SSH] KUMPULAN WANG PERSARAAN (DIPERBADANKAN) [SSH]	30	372,358 267,199	7.491
07 May 2021 - 07 May 2021 06 May 2021 - 06 May 2021	IGBREIT	KUMPULAN WANG PERSARAAN (DIPERBADANKAN) [SSH] EMPLOYEES PROVIDENT FUND BOARD ("EPF BOARD") [SSH]	-350	267,169 372,269	7.491
05 May 2021 - 05 May 2021 07 May 2021 - 07 May 2021	IGBREIT IHH	EMPLOYEES PROVIDENT FUND BOARD ("EPF BOARD") [SSH] EMPLOYEES PROVIDENT FUND BOARD [SSH]	-6,267	372,619 860,022	9.796
06 May 2021 - 06 May 2021 05 May 2021 - 05 May 2021	IHH	EMPLOYEES PROVIDENT FUND BOARD [SSH] EMPLOYEES PROVIDENT FUND BOARD [SSH]	-9,723 837	866,289 876,012	9.868 9.978
07 May 2021 - 07 May 2021 06 May 2021 - 06 May 2021	IJMPLNT	EMPLOYEES PROVIDENT FUND BOARD [SSH] EMPLOYEES PROVIDENT FUND BOARD [SSH]	-331 -292	119,028 119,359	13.555
05 May 2021 - 05 May 2021 11 May 2021 - 11 May 2021	IJMPLNT	EMPLOYEES PROVIDENT FUND BOARD [SSH] KUMPULAN WANG PERSARAAN (DIPERBADANKAN) [SSH]	-8 1,410	119,651 347,315	13.588
07 May 2021 - 07 May 2021 0 May 2021 - 10 May 2021	INARI	EMPLOYEES PROVIDENT FUND BOARD [SSH] KUMPULAN WANG PERSARAAN (DIPERBADANKAN) [SSH]	-1,100 200	295,891 345,905	8.847 10.342
07 May 2021 - 07 May 2021 06 May 2021 - 06 May 2021	INARI	KUMPULAN WANG PERSARAAN (DIPERBADANKAN) [SSH] EMPLOYEES PROVIDENT FUND BOARD [SSH]	-2,050 -1,795	345,705 296,991	10.336
05 May 2021 - 05 May 2021 07 May 2021 - 07 May 2021	INARI	EMPLOYEES PROVIDENT FUND BOARD [SSH] EMPLOYEES PROVIDENT FUND BOARD [SSH]	-372 -2,000	298,785 831,088	8.933 13.28
05 May 2021 - 05 May 2021 07 May 2021 - 07 May 2021	IOICORP	EMPLOYEES PROVIDENT FUND BOARD [SSH] DR POH SOON SIM [SSH]	-938 1,578	833,088 385,168	13.312
07 May 2021 - 07 May 2021 0 May 2021 - 10 May 2021	IRIS	DR POH SOON SIM [DIR/CEO] BLUEMOUNT INVESTMENT FUND SPC [SSH]	1,578 50,000	385,168 50,000	12.699
23 Apr 2021 - 23 Apr 2021 04 May 2021 - 04 May 2021	IWCITY JIANKUN	MR ONG YOONG NYOCK [SSH] WAI AI LOO [SSH]	-5,905 5,000	47,666 18,100	5.175 8.966
2 May 2021 - 12 May 2021 2 May 2021 - 12 May 2021	KERJAYA KERJAYA	TEE ENG TIONG [DIR/CEO] TEE ENG TIONG [DIR/CEO]	17,776	17,776	1.437
0 May 2021 - 10 May 2021 0 May 2021 - 10 May 2021	KESM	ABERDEEN ASSET MANAGEMENT PLC [SSH] STANDARD LIFE ABERDEEN PLC AND ITS SUBSIDIARIES [SSH]	50	2,308	5.367
10 May 2021 - 10 May 2021 06 May 2021 - 06 May 2021	KESM	ABERDEEN STANDARD INVESTMENTS (MALAYSIA) SDN. BHD. [SSH] ABERDEEN ASSET MANAGEMENT PLC (SSH)	2,195	2,195	5.104
06 May 2021 - 06 May 2021 06 May 2021 - 06 May 2021 06 May 2021 - 06 May 2021	KESM KESM KGB	ABERDEEN ASSET MANAGEMENT PLC [SSH] ABERDEEN ASSET MANAGEMENT PLC (SSH)	18 18 253	2,258 2,258 19,311	5.249 5.249 6.007
06 May 2021 - 06 May 2021	KGB	STANDARD LIFE ABERDEEN PLC [SSH]	253	19,311	6.007
06 May 2021 - 06 May 2021 07 May 2021 - 07 May 2021	KGB KLCC	ABERDEEN STANDARD INVESTMENTS (MALAYSIA) SDN. BHD. [SSH] EMPLOYEES PROVIDENT FUND BOARD [SSH]	253 8	18,418	9.737 9.737
7 May 2021 - 07 May 2021 6 May 2021 - 06 May 2021	KLCC	EMPLOYEES PROVIDENT FUND BOARD [SSH] EMPLOYEES PROVIDENT FUND BOARD [SSH]	154	175,781	9.737 9.736
06 May 2021 - 06 May 2021 05 May 2021 - 05 May 2021	KLCC	EMPLOYEES PROVIDENT FUND BOARD [SSH] EMPLOYEES PROVIDENT FUND BOARD [SSH]	154	175,772 175,618	9.736 9.728
05 May 2021 - 05 May 2021 07 May 2021 - 07 May 2021	KLCC KLK	EMPLOYEES PROVIDENT FUND BOARD [SSH] EMPLOYEES PROVIDENT FUND BOARD [SSH]	-644	175,618 163,792	9.728
06 May 2021 - 06 May 2021 05 May 2021 - 05 May 2021	KLK KMLOONG	EMPLOYEES PROVIDENT FUND BOARD [SSH] MR GOOI SEONG LIM [SSH]	-49 103	164,436 608,622	15.24 65.18
05 May 2021 - 05 May 2021 05 May 2021 - 05 May 2021	KMLOONG KM-	MR GOOI SEONG LIM [DIR/CEO] MR GOOI SEONG LIM [DIR/CEO]	103 -103	608,622 29,916	65.18
07 May 2021 - 07 May 2021	KOMARK	MR ROY HO YEW KEE [DIR/CEO]	200	600	0.125
05 May 2021 - 06 May 2021 06 May 2021 - 06 May 2021	KOSSAN	EMPLOYEES PROVIDENT FUND BOARD [SSH] JOHOR CORPORATION [SSH]	4,608 117	202,489 1,963,792	7.936
96 May 2021 - 06 May 2021 29 Dec 2016 - 12 Mar 2020	KPJ KRONO	WAQAF AN-NUR CORPORATION BERHAD [SSH] MR JOHN CHIN SHOO TED [DIR/CEO]	-25	308,473 110	0.018
05 May 2021 - 05 May 2021 0 May 2021 - 10 May 2021	KRONO LBICAP	ICAPITAL.BIZ BERHAD [SSH] RAYMOND NG YEW FOONG [DIR/CEO]	-100	197	0.5
0 May 2021 - 10 May 2021 0 May 2021 - 10 May 2021	LBICAP LBICAP	DATIN LOW WEE CHIN [DIR/CEO] DATO' NG CHIN HENG [DIR/CEO]	-100 -100	197 197	0.5
06 May 2021 - 06 May 2021 05 May 2021 - 05 May 2021	MAYBANK MAYBANK	EMPLOYEES PROVIDENT FUND BOARD [SSH] EMPLOYEES PROVIDENT FUND BOARD [SSH]	109 210	1,613,941 1,613,832	14.14
06 May 2021 - 06 May 2021 05 May 2021 - 05 May 2021	MBMR MBMR	EMPLOYEES PROVIDENT FUND BOARD [SSH] EMPLOYEES PROVIDENT FUND BOARD [SSH]	-7 -2	34,122 34,129	8.729 8.731
06 May 2021 - 06 May 2021 07 May 2021 - 07 May 2021	MCEHLDG MEDIA	DR GOH KAR CHUN [DIR/CEO] MORGAN STANLEY [SSH]	100 -1,706	2,283 139,010	4.674 12.532
07 May 2021 - 07 May 2021 07 May 2021 - 07 May 2021	MEGASUN MEGASUN	DATO' SRI LIANG CHEE FONG [SSH] DATO' SRI LIANG CHEE FONG [DIR/CEO]	13,200 13,200	89,127 89,127	16.60
07 May 2021 - 07 May 2021 07 May 2021 - 07 May 2021	MEGASUN MEGASUN	DATO YOW MOOI SIN [SSH] DATO YOW MOOI SIN [DIR/CEO]	8,800 8,800	62,000 62,000	11.55 11.55
07 May 2021 - 07 May 2021 07 May 2021 - 07 May 2021	MEGASUN MEGASUN	DATO' SRI LIANG CHEE FONG [DIR/CEO] DATO' YOW MOOI SIN [DIR/CEO]	-13,200 -8,800		
0 May 2021 - 10 May 2021 0 May 2021 - 11 May 2021	MERIDIAN MICROLN	DATO TIONG KWING HEE [SSH] OMESTI HOLDINGS BERHAD [SSH]	1,950	32,202 127,833	5.197
0 May 2021 - 11 May 2021 11 May 2021 - 11 May 2021	MICROLN MIKROMB	OMESTI BERHAD (SSH) MR MICHAEL AW MIND HAN (DIR/CEO)	549	127,833	52.979
06 May 2021 - 06 May 2021	MIKROMB MISC	MR LOW KHEK HENG @ LOW CHOON HUAT [SSH] EMPLOYEES PROVIDENT FUND BOARD [SSH]	540 233	96,634 497,860	16.4 11.15
07 May 2021 - 07 May 2021 06 May 2021 - 06 May 2021	MISC	EMPLOYEES PROVIDENT FUND BOARD [SSH]	47	497,627	11.15
0 May 2021 - 10 May 2021 0 May 2021 - 10 May 2021	MUH	MR ANG KIM CHENG @ ANG TENG KOK [DIR/CEO] MR ANG KIM CHENG @ ANG TENG KOK [SSH]	-20 -20	17,640 17,640	31.26
0 May 2021 - 10 May 2021 0 May 2021 - 10 May 2021	MUH	MADAM CHEONG CHIEW YOON [SSH] KUMPULAN WANG PERSARAAN (DIPERBADANKAN) [SSH]	-20 -417	17,615 227,853	6.306
0 May 2021 - 10 May 2021 0 May 2021 - 10 May 2021	MYEG MYEG	MR WONG THEAN SOON [DIR/CEO] MR WONG THEAN SOON [SSH]	1,000	1,140,501 1,140,501	31.56 31.56
0 May 2021 - 10 May 2021 05 May 2021 - 05 May 2021	MYEG MYEG	ASIA INTERNET HOLDINGS SDN. BHD. [SSH] EMPLOYEES PROVIDENT FUND BOARD [SSH]	1,000 234	745,061 274,058	7.586
0 May 2021 - 10 May 2021 0 May 2021 - 10 May 2021	MYNEWS MYNEWS	ABERDEEN STANDARD INVESTMENTS (MALAYSIA) SDN BHD [SSH] ABERDEEN ASSET MANAGEMENT PLC [SSH]	205 205	38,953 38,953	5.71 5.71
0 May 2021 - 10 May 2021	MYNEWS	STANDARD LIFE ABERDEEN PLC AND ITS SUBSIDIARIES ("TOGETHER "THE GROUP") [SSH]	205	38,953	5.71
77 May 2021 - 07 May 2021 77 May 2021 - 07 May 2021	MYNEWS	ABERDEEN STANDARD INVESTMENTS (MALAYSIA) SDN BHD [SSH] STANDARD LIFE ABERDEEN PLC AND ITS SUBSIDIARIES ("TOGETHER "THE GROUP") [SSH]	108	38,748 38,748	5.68
7 May 2021 - 07 May 2021	MYNEWS	STANDARD LIFE ABERDEEN PLC AND ITS SUBSIDIARIES ("TOGETHER "THE GROUP") [SSH]	108	38,748	5.68
06 May 2021 - 06 May 2021 06 May 2021 - 06 May 2021	MYNEWS MYNEWS	ABERDEEN STANDARD INVESTMENTS (MALAYSIA) SDN BHD [SSH] STANDARD LIFE ABERDEEN PLC AND ITS SUBSIDIARIES ("TOGETHER "THE GROUP")	134 134	38,640 38,640	5.664 5.664
06 May 2021 - 06 May 2021	MYNEWS	[SSH] ABERDEEN ASSET MANAGEMENT PLC [SSH]	134	38,640	5.664
06 May 2021 - 06 May 2021 05 May 2021 - 05 May 2021	NESTLE NESTLE	EMPLOYEES PROVIDENT FUND BOARD [SSH] EMPLOYEES PROVIDENT FUND BOARD [SSH]	62	20,676	8.817 8.816
1 May 2021 - 11 May 2021 5 May 2021 - 05 May 2021	NGGB NGGB	LING SIEW LUAN [SSH] DATO' GAN KONG HIOK [SSH]	877 400	39,012 116,872	5.607 16.79
07 May 2021 - 07 May 2021 06 May 2021 - 06 May 2021	ORIENT ORIENT	EMPLOYEE PROVIDENT FUND BOARD [SSH] EMPLOYEE PROVIDENT FUND BOARD [SSH]	-54 -23	60,280 60,334	9.717 9.726
5 May 2021 - 05 May 2021 1 May 2021 - 11 May 2021	ORIENT PANTECH	EMPLOYEE PROVIDENT FUND BOARD [SSH] MR TAN ANG ANG [DIR/CEO]	-13 1,200	60,357 15,640	9.729 2.063
7 May 2021 - 07 May 2021 6 May 2021 - 06 May 2021	PBBANK PBBANK	EMPLOYEES PROVIDENT FUND BOARD [SSH] EMPLOYEES PROVIDENT FUND BOARD [SSH]	-3,790 -535	2,872,141 2,875,931	14.8 14.82
5 May 2021 - 05 May 2021 7 May 2021 - 07 May 2021	PBBANK PCHEM	EMPLOYEES PROVIDENT FUND BOARD [SSH] EMPLOYEES PROVIDENT FUND BOARD ("EPF BOARD") [SSH]	1,740	2,876,467	14.82
6 May 2021 - 06 May 2021 5 May 2021 - 05 May 2021	PCHEM PCHEM	EMPLOYEES PROVIDENT FUND BOARD ("EPF BOARD") [SSH] EMPLOYEES PROVIDENT FUND BOARD ("EPF BOARD") [SSH]	-157 -712	650,565 650,722	8.132 8.134
07 May 2021 - 07 May 2021 06 May 2021 - 06 May 2021	PENTA PETDAG	EMPLOYEES PROVIDENT FUND BOARD (SSH) EMPLOYEES PROVIDENT FUND BOARD (SSH)	453	38,797 108,775	5.447
05 May 2021 - 05 May 2021	PETDAG	EMPLOYEES PROVIDENT FUND BOARD [SSH]	30	108,766	10.94
06 May 2021 - 06 May 2021 05 May 2021 - 05 May 2021	PETGAS PETGAS	EMPLOYEES PROVIDENT FUND BOARD ("EPF BOARD") [SSH] EMPLOYEES PROVIDENT FUND BOARD ("EPF BOARD") [SSH]	100 218	257,926 257,826	13.03
	PPB PPB	EMPLOYEES PROVIDENT FUND BOARD [SSH] EMPLOYEES PROVIDENT FUND BOARD [SSH]	-58 96	168,995 169,053	11.87
07 May 2021 - 07 May 2021 06 May 2021 - 06 May 2021		EMPLOYEES PROVIDENT FUND BOARD [SSH]	223	168,958	11.87
07 May 2021 - 07 May 2021 06 May 2021 - 06 May 2021 05 May 2021 - 05 May 2021 07 May 2021 - 07 May 2021	PPB PRESTAR	MR TOH YEW KEAT [DIR/CEO]	76	77,654	39.90
17 May 2021 - 07 May 2021 16 May 2021 - 06 May 2021 15 May 2021 - 05 May 2021		MR TOH YEW KEAT [DIR/CEO] ENCIK MD NAHAR BIN NOORDIN [DIR/CEO] MR KENNY TOH JIN TAT [DIR/CEO]			39.90 0.38 0.068
77 May 2021 - 07 May 2021 16 May 2021 - 06 May 2021 15 May 2021 - 05 May 2021 17 May 2021 - 07 May 2021 17 May 2021 - 07 May 2021	PRESTAR PRESTAR	ENCIK MD NAHAR BIN NOORDIN [DIR/CEO]	76 -120	77,654 740	0.38

ffective Change Date	Stock Name	Buyer/ Seller Name [Classification]	Bought / (Sold) ['000]	No. of Sha Trade	
			Total	Total	% He
5 May 2021 - 05 May 2021 7 Mar 2021 - 17 Mar 2021	QL RGB	EMPLOYEES PROVIDENT FUND BOARD [SSH] DATUK LIM TOW BOON [DIR/CEO]	-500	7,089	8.382 0.459
7 May 2021 - 07 May 2021 6 May 2021 - 06 May 2021	RHBBANK RHBBANK	EMPLOYEES PROVIDENT FUND BOARD [SSH] EMPLOYEES PROVIDENT FUND BOARD [SSH]	-1,301 -266	1,656,233 1,657,533	41.30
5 May 2021 - 05 May 2021 0 May 2021 - 10 May 2021	RHBBANK RL	EMPLOYEES PROVIDENT FUND BOARD [SSH] MR THIEN CHIET CHAI [SSH]	1,000 -4,066	1,657,799 18,353	41.34
0 May 2021 - 10 May 2021 0 May 2021 - 10 May 2021	RL RL-WA	MR THIEN CHIET CHAI [DIR/CEO] MR THIEN CHIET CHAI [DIR/CEO]	-4,066 -626	123,353	43.28
5 May 2021 - 06 May 2021 5 May 2021 - 06 May 2021	RL-WA	MR THIEN CHIET CHAI [DIR/CEO] DATO' WAN HASSAN BIN MOHD JAMIL [DIR/CEO]	-20,394 -20,394	31,685 28,887	44.44
7 May 2021 - 10 May 2021	ROHAS	TAN SRI NIK AWANG @ WAN AZMI BIN WAN HAMZAH [SSH]	2,364	80,414	43.45
7 May 2021 - 10 May 2021 1 May 2021 - 11 May 2021	ROHAS SANICHI	PUAN SRI NIK ANIDA BINTI NIK MANSHOR [SSH] CITA REALITI SDN BHD [SSH]	2,364 -1,450	80,414 34,861	0.723
0 May 2021 - 10 May 2021 7 May 2021 - 07 May 2021	SANICHI SANICHI	CITA REALITI SDN BHD [SSH] CITA REALITI SDN BHD [SSH]	3,460 500	36,311 32,851	0.249
0 May 2021 - 11 May 2021 0 May 2021 - 10 May 2021	SCIB SCIB	DATU HAJI MOHIDIN BIN HAJI ISHAK [DIR/CEO] DATU HAJI MOHIDIN BIN HAJI ISHAK [DIR/CEO]	12	412 79	0.084
6 May 2021 - 06 May 2021 6 May 2021 - 06 May 2021	SCOMNET SCOMNET	MR SHIUE JONG-ZONE A.K.A. JAMES SHIUE [DIR/CEO] MR SHIUE JYH-JEH @ JERRY [SSH]	12,000 12,000	420,246 420,246	60.29
6 May 2021 - 06 May 2021	SCOMNET	MR WU CHUNG-JUNG [DIR/CEO]	12,000	420,246	60.29
6 May 2021 - 06 May 2021 6 May 2021 - 06 May 2021	SCOMNET SCOMNET	MR HSUEH CHIH-YU [SSH]	12,000 12,000	420,246 420,246	60.29
6 May 2021 - 06 May 2021 6 May 2021 - 06 May 2021	SCOMNET SCOMNET	MR HSUEH CHIH-YU [DIR/CEO] MADAM WU HUEI-CHUNG [SSH]	12,000	420,246 420,246	60.29
6 May 2021 - 06 May 2021 6 May 2021 - 06 May 2021	SCOMNET SCOMNET	MADAM WU HUEI-CHUNG [DIR/CEO] MR SHIUE JONG-ZONE A.K.A. JAMES SHIUE [SSH]	12,000 12,000	420,246 420,246	60.29
0 May 2021 - 10 May 2021 0 May 2021 - 10 May 2021	SDS SDS	MR TAN KIM SENG [SSH] MR TAN KIM SENG [DIR/CEO]	-500 -500	101,582 101,582	25.03 25.03
0 May 2021 - 10 May 2021	SDS	MR TAN KIM CHAI [DIR/CEO]	-500	101,177	24.93
0 May 2021 - 10 May 2021 7 Apr 2021 - 27 Apr 2021	SDS SEDANIA	MR TAN KIM CHAI [SSH] DATUK NASRI BIN NASRUN [SSH]	-500 -3,000	101,177	24.93
0 May 2021 - 10 May 2021 7 May 2021 - 07 May 2021	SEM SEM	TAN SRI DATO' SERI VINCENT TAN CHEE YIOUN [SSH] TAN SRI DATO' SERI VINCENT TAN CHEE YIOUN [SSH]	90 90	595,092 595,070	52.83 52.83
6 May 2021 - 06 May 2021 5 May 2021 - 05 May 2021	SENTRAL SIME	EMPLOYEES PROVIDENT FUND BOARD [SSH] EMPLOYEES PROVIDENT FUND BOARD [SSH]	-1,380 -601	127,757 668,447	9.826
0 May 2021 - 10 May 2021 5 May 2021 - 07 May 2021	SIMEPLT	KUMPULAN WANG PERSARAAN (DIPERBADANKAN) [SSH] EMPLOYEES PROVIDENT FUND BOARD [SSH]	120	443,471	6.441
4 May 2021 - 04 May 2021	SIMEPLT	EMPLOYEES PROVIDENT FUND BOARD [SSH]	-14,880	1,155,656	16.78
7 May 2021 - 07 May 2021 6 May 2021 - 06 May 2021	SIMEPROP	EMPLOYEES PROVIDENT FUND BOARD [SSH] EMPLOYEES PROVIDENT FUND BOARD [SSH]	-660 18	655,034 655,694	9.642
8 Apr 2021 - 28 Apr 2021 2 May 2021 - 12 May 2021	SKBSHUT SNTORIA	SIN CHING SAN [DIR/CEO] DATO GAN KIM LEONG [SSH]	-10 87	22,858 299,809	57.14 53.76
2 May 2021 - 12 May 2021 1 May 2021 - 11 May 2021	SNTORIA SNTORIA	DATO GAN KIM LEONG [DIR/CEO] DATO GAN KIM LEONG [DIR/CEO]	87 320	299,809 299,722	53.74
1 May 2021 - 11 May 2021 0 May 2021 - 10 May 2021	SNTORIA SNTORIA	DATO GAN KIM LEONG [SSH] DATO GAN KIM LEONG [SSH]	320 70	299,722 299,402	53.74
0 May 2021 - 10 May 2021	SNTORIA	DATO GAN KIM LEONG [DIR/CEO]	70	299,402	53.68
0 May 2021 - 10 May 2021 0 May 2021 - 10 May 2021	SOLUTN	MR LIM YONG HEW [SSH] MR LIM YONG HEW [DIR/CEO]	2,000	89,182 89,182	21.83
0 May 2021 - 10 May 2021 7 May 2021 - 07 May 2021	SOLUTN-WA SPSETIA	MR LIM YONG HEW [DIR/CEO] EMPLOYEES PROVIDENT FUND BOARD [SSH]	-2,000 -363	3,195 247,059	9.942 6.09
6 May 2021 - 06 May 2021 5 May 2021 - 05 May 2021	SPSETIA SPSETIA	EMPLOYEES PROVIDENT FUND BOARD [SSH] EMPLOYEES PROVIDENT FUND BOARD [SSH]	-690 -500	247,423 248,113	6.099
4 May 2021 - 05 May 2021 6 May 2021 - 06 May 2021	SRIDGE SUNCON	SAPPHIRE PAVILION LIMITED [SSH] EMPLOYEES PROVIDENT FUND BOARD [SSH]	380 123	14,205 116,550	9.039
7 May 2021 - 07 May 2021 7 May 2021 - 07 May 2021	SUNWAY	EMPLOYEES PROVIDENT FUND BOARD [SSH] EMPLOYEES PROVIDENT FUND BOARD [SSH]	-1,000 -1,110	454,238 35,737	9.29
6 May 2021 - 06 May 2021	TAANN	EMPLOYEES PROVIDENT FUND BOARD [SSH]	-3	36,847	8.365
5 May 2021 - 05 May 2021 1 May 2021 - 11 May 2021	TAANN	EMPLOYEES PROVIDENT FUND BOARD [SSH] MR TEH KIAK SENG [SSH]	-23 96	36,849 193,498	8.366
1 May 2021 - 11 May 2021 1 May 2021 - 11 May 2021	TAMBUN TANCO	MR TEH KIAK SENG [DIR/CEO] MR ANDREW TAN JUN SUAN [SSH]	96 14,470	193,498 797,634	44.51 55.55
1 May 2021 - 11 May 2021 1 May 2021 - 11 May 2021	TANCO TANCO	MR ANDREW TAN JUN SUAN [DIR/CEO] TJN CAPITAL SDN BHD [SSH]	14,470 14,470	797,634 783,634	55.55 54.57
1 May 2021 - 11 May 2021 1 May 2021 - 11 May 2021	TANCO	MR ANDREW TAN JUN SUAN [DIR/CEO]	-14,470	92,425	36.26
1 May 2021 - 11 May 2021	TANCO	DATO' TAN LEE SING [DIR/CEO] DATO' TAN LEE SING [DIR/CEO]	2,379		
7 May 2021 - 07 May 2021 7 May 2021 - 07 May 2021	TASHIN	MR LEE MENG YIM [SSH] DATO' YEO BOON LEONG JP [DIR/CEO]	-800 -12,000	115,661 137,741	33.14 16.16
7 May 2021 - 07 May 2021 7 May 2021 - 07 May 2021	TAWIN	DATO' YEO BOON LEONG JP [SSH] ASIA POLY HOLDINGS BERHAD [SSH]	-12,000 -12,000	137,741 44,100	5.174
2 May 2021 - 12 May 2021 0 May 2021 - 10 May 2021	TEOSENG THETA	MR NA HAP CHENG [SSH] ENCIK ZAINAL 'ABIDIN BIN ABD JALIL [DIR/CEO]	50 32,500	154,365 32,500	52.53 30.30
1 May 2021 - 11 May 2021 0 May 2021 - 10 May 2021	TIGER	MR GOH CHING MUN [SSH] MR GOH CHING MUN [SSH]	-20,012 -800	333,611 353,623	22.71
7 May 2021 - 07 May 2021	TIGER	MR GOH CHING MUN [SSH]	-5,500	354,423	24.13
7 May 2021 - 07 May 2021 0 May 2021 - 10 May 2021	TIMECOM	EMPLOYEES PROVIDENT FUND BOARD [SSH] KUMPULAN WANG PERSARAAN (DIPERBADANKAN) ("KWAP") [SSH]	7	72,521 33,447	5.531
7 May 2021 - 07 May 2021 6 May 2021 - 06 May 2021	TIMECOM	KUMPULAN WANG PERSARAAN (DIPERBADANKAN) ("KWAP") [SSH] EMPLOYEES PROVIDENT FUND BOARD [SSH]	-37 -8	33,439 72,497	5.529
5 May 2021 - 05 May 2021 7 May 2021 - 07 May 2021	TIMECOM	EMPLOYEES PROVIDENT FUND BOARD [SSH] EMPLOYEE PROVIDENT FUND BOARD (EPF BOARD) [SSH]	500	72,504 682,999	11.99
7 May 2021 - 07 May 2021 7 May 2021 - 07 May 2021 6 May 2021 - 06 May 2021	TM	KUMPULAN WANG PERSARAAN (DIPERBADANKAN) [SSH] EMPLOYEE PROVIDENT FUND BOARD (EPF BOARD) [SSH]	-5 -264	348,115 683,862	9.225
5 May 2021 - 05 May 2021	ТМ	EMPLOYEE PROVIDENT FUND BOARD (EPF BOARD) [SSH]	-286	684,126	18.12
7 May 2021 - 07 May 2021 6 May 2021 - 06 May 2021	TOPGLOV	EMPLOYEES PROVIDENT FUND BOARD [SSH] EMPLOYEES PROVIDENT FUND BOARD [SSH]	1,326 3,000	477,087 475,762	5.96 5.94
5 May 2021 - 05 May 2021 7 May 2021 - 07 May 2021	TOPGLOV TROP	EMPLOYEES PROVIDENT FUND BOARD [SSH] TAN SRI DATO' TAN CHEE SING [DIR/CEO]	-339 -1,000	472,762 918,816	5.906
7 May 2021 - 07 May 2021 7 May 2021 - 07 May 2021	TROP TROP	TAN SRI DATO' TAN CHEE SING [SSH] IMPECCABLE ACE SDN BHD [SSH]	-1,000 -1,000	917,225 104,145	63.09 7.164
7 May 2021 - 07 May 2021 5 May 2021 - 06 May 2021	TSH TSH	EMPLOYEES PROVIDENT FUND BOARD [SSH] EMPLOYEES PROVIDENT FUND BOARD [SSH]	-3,000 -2,115	98,625	7.146
5 May 2021 - 05 May 2021	TSH	EMPLOYEES PROVIDENT FUND BOARD [SSH]	-1,004	103,740	7.51
7 May 2021 - 07 May 2021 7 May 2021 - 07 May 2021	UCREST	MR EG KAA CHEE [SSH] MR EG KAA CHEE [DIR/CEO]	2,000	91,271	14.6
7 May 2021 - 07 May 2021 7 May 2021 - 07 May 2021	UCREST UCREST	MR EG KAH YEE [DIR/CEO] MR EG KAH YEE [SSH]	2,000 2,000	91,271 91,271	14.6
7 May 2021 - 07 May 2021 7 May 2021 - 07 May 2021	UCREST UCREST	MR THONG KOOI PIN [DIR/CEO] MADAM CHUAN TSUI JU [DIR/CEO]	2,500 2,000	2,500 2,001	0.402
7 May 2021 - 07 May 2021 5 May 2021 - 06 May 2021	UCREST	ENCIK ABDUL RAZAK B DATO' HAJI IPAP [DIR/CEO] DATO' SRI TEE LIP SIN [DIR/CEO]	2,000	2,000	0.322
6 May 2021 - 06 May 2021	UMCCA	MR TEE CHENG HUA [DIR/CEO]	600	42,321	20.17
7 May 2021 - 07 May 2021 5 May 2021 - 06 May 2021	UMW	EMPLOYEES PROVIDENT FUND BOARD [SSH] EMPLOYEES PROVIDENT FUND BOARD [SSH]	110	153,110	13.10
5 May 2021 - 05 May 2021 6 May 2021 - 06 May 2021	UMW	EMPLOYEES PROVIDENT FUND BOARD [SSH] EMPLOYEES PROVIDENT FUND BOARD ("EPF BOARD") [SSH]	211 300	152,927 216,264	13.09
5 May 2021 - 05 May 2021 6 May 2021 - 06 May 2021	UOADEV	EMPLOYEES PROVIDENT FUND BOARD ("EPF BOARD") [SSH] KUNG BENG HONG [DIR/CEO]	44 50	215,964 213	0.032
7 May 2021 - 07 May 2021 6 May 2021 - 06 May 2021	UTDPLT	EMPLOYEES PROVIDENT FUND BOARD [SSH] EMPLOYEES PROVIDENT FUND BOARD [SSH]	-66 -161	53,666 53,732	12.93
6 May 2021 - 06 May 2021	UTDPLT	DATO' MOHAMAD NASIR BIN AB. LATIF [DIR/CEO]	3	23	0.005
5 May 2021 - 05 May 2021 7 May 2021 - 07 May 2021	UTDPLT	EMPLOYEES PROVIDENT FUND BOARD [SSH] F'NG MEOW CHENG [DIR/CEO]	-28 5	53,893 600	0.055
1 May 2021 - 11 May 2021 7 May 2021 - 10 May 2021	VS WATTA	MR BEH CHERN WEI [DIR/CEO] DATO DR IR MOHD ABDUL KARIM BIN ABDULLAH [SSH]	30 -353	68,239 4,774	3.624 5.651
6 May 2021 - 06 May 2021 5 May 2021 - 05 May 2021	WPRTS WPRTS	EMPLOYEES PROVIDENT FUND BOARD [SSH] EMPLOYEES PROVIDENT FUND BOARD [SSH]	-42 73	217,797	6.387
6 May 2021 - 06 May 2021 5 May 2021 - 06 May 2021 5 May 2021 - 05 May 2021	WTHORSE	URUSHARTA JAMAAH SDN. BHD. [SSH]	-505		
"401 UCZ DE May 2021	WTHORSE	URUSHARTA JAMAAH SDN. BHD. [SSH]	-60 -226	11,674	9.746
1 May 2021 - 11 May 2021	YINSON	KUMPULAN WANG PERSARAAN (DIPERBADANKAN) [SSH]		103,828	_
1 May 2021 - 05 May 2021 7 May 2021 - 07 May 2021 D May 2021 - 10 May 2021	YINSON YINSON YINSON	EMPLOYEES PROVIDENT FUND BOARD [SSH] KUMPULAN WANG PERSARAAN (DIPERBADANKAN) [SSH]	265 -65	166,652 104,054	15.64 9.766



AwanBiru Technology Berhad

Referring to AwanBiru Technology Berhad (AWANTEC) announcements dated 15 April 2019, 16 July 2019, 31 October 2019, 4 December 2019, 10 June 2020, 29 June 2020, 23 July 2020, 3 December 2020, 23 December 2020, 7 January 2021, 2 March 2021 and 12 April 2021. During the hearing of PSKIN's Originating Summons on 20 May 2021 before the High Court, the High Court had fixed additional hearing dates on 7 July 2021, 6 August 2021, 18 August 2021 and 19 August 2021. The Company will make the necessary announcements on material developments in respect of this matter from time to time.





CapitaLand Malaysia Mall Trust

On behalf of the Board of Directors of CapitaLand Malaysia Mall Trust (CMMT), the Manager of CMMT, CIMB Investment Bank Berhad wishes to announce that the Manager proposes to expand CMMT's investment objective and policy which will require it to enter into a supplementary amended and restated deed constituting CMMT with MTrustee Berhad to amend and vary certain existing provisions in the Fourth Amended and Restated Deed dated 28 October 2020.

ELK-DESA®

ELK-Desa Resources Berhad

ELK-Desa Resources Berhad (ELKDESA), a non-bank lender focused in the used-car segment, today announced its financial results for the fourth quarter ended 31 March 2021. During the quarter under review, the Group registered a 3% increase in revenue to RM38.75 million, compared to revenue of RM37.50 million recorded in the corresponding quarter a year ago. The Group's profit before tax for the quarter increased by 91% to RM17.53 million compared to RM9.16 million a year ago, when its operations were impacted by the first Movement Control Order (MCO) in March 2020. The improvement in performance during the quarter under review was largely due to significantly higher contribution from the hirepurchase segment as a result of a reversal of impairment allowance arising from a decrease in non-performing accounts in the fourth quarter of the said financial year.







Freight Management **Holdings Berhad**

Pursuant to Paragraph 9.04 of the Main Market Listing Requirements of Bursa Malaysia Securities Berhad, the Board

of Directors of Freight Management Holdings Berhad (FREIGHT) wishes to announce that FMGLV, an indirect wholly-owned subsidiary of the Company has on 18 May 2021 entered into a Joint Venture Agreement with CNL, to formalise and set out the basic terms of their relationship with each other via their respective investment participation in the joint venture through a joint venture company, namely, CN FM Logistics (Malaysia) Sdn. Bhd.





Hock Seng Lee Berhad

Pursuant to Paragraph 8.23(1) and Practice Note 11 of Bursa Malaysia Main Market Listing Requirements, the Board of Hock Seng Lee Berhad (HSL)

wishes to announce that the aggregate amount of financial assistance in the form of advance payment to sub-contractors as at 31 March 2021 to facilitate the ordinary course of business of HSL was RM8,184,799.





Kejuruteraan Asastera Berhad

The Board of Directors of Kejuruteraan Asastera Berhad (KAB) wishes to announce that all the resolutions as set out in the notice convening the Twenty-Fourth Annual General Meeting ("24th AGM") dated 21 April 2021 was duly passed at the 24th AGM of the Company held earlier today. The voting in respect of the resolutions was carried out by way of poll, results of which was validated by Asia Securities Sdn Bhd, being the independent scrutineer appointed by the Company. Details of the result of the polling in respect of the resolutions at the 24th AGM.



Airports Holdings Berhad

- Total Malaysia Airports Holdings Berhad (AIRPORT) network of airports registered 2.0million passengers in April 2021 against a low base in April 2020, when the first full lock down was imposed.
- The 2.0million passengers movements registered in April 2021 was achieved despite continued interstate and international border closure in Malaysia, as well as interstate city suspension and temporary border closure to passengers from nine (9) countries in Turkey.
- International and domestic passenger movements registered 548,000 and 1.4million passenger movements in April 2021 respectively.
- The attempt by both Malaysia and Turkey Government to introduce additional and renewed measures to curb the rise in COVID-19 cases and threat of new variant, may lead to a temporary deceleration in passenger recovery. The vaccine rollout planned for the year in Malaysia and Turkey, nevertheless, would mitigate the impact and pave the way for a gradual recovery.



Disclaimer: The information in the Investor Relations page is extracted from individual companies' announcements in www. bursamalaysia.com. The information on this page is provided as a service to readers. We assume no liability for damages resulting from or arising out of the use of such information. Whilst every effort is made to ensure accuracy, the information presented has been simplified for your reading pleasure. Readers are advised to read the original and complete filings on the Bursa Malaysia website at https://w



maxis

Maxis Berhad

Referring to Maxis Berhad

(MAXIS) announcements dated 29 June, 29 July, 27 October and 29 November 2016, 24 February 2017, 27 October 2020 and 1 March 2021 in relation to the RM10.0 billion Unrated Sukuk Murabahah Programme established by MBSB. Maxis wishes to announce that MBSB has today issued the seventh series of the Sukuk Murabahah amounting to RM900.0 million in nominal value pursuant to the Unrated Sukuk Murabahah Programme.



Nextgreen Global Berhad

On behalf of the Board of Nextgreen Global Berhad (NGBB), TA Securities wishes to announce that the Proposals have been completed on 19 May 2021 following the issuance of 200 million RCPS amounting to a principal amount of RM10 million to the RCPS Subscribers.



Rimbunan Sawit Berhad

On behalf of the Board of Rimbunan Sawit Berhad (RSAWIT), Maybank IB wishes to announce that R H Lundu

had received the approval from the Land and Survey Department Sarawak, Kuching in relation to R H Lundu's application for consent to transfer Lot 306 Block 4 Stungkor Land District by R H Lundu to RSB Lundu via the letter dated 6 May 2021 (which was conveyed to RSB on 17 May 2021). RSB had also obtained confirmation from the Application for Permission to Deal Section of the Land and Survey Department Sarawak, Kuching that the Director's Consent is given by the Director of Lands and Surveys Sarawak, and therefore there will not be any other separate approval to be issued by the Superintendent of Land and Survey for the transfer of the Lundu Land to and in favour of RSB Lundu in accordance with Section 31 of the Sarawak Land Code. The Director's Consent and the Superintendent's Consent are the remaining two Conditions Subsequent set out in the Supplemental SPA for the Proposed Lundu Acquisition. Accordingly, RSB Lundu shall now have 2 months from 17 May 2021 to pay the Final Balance Sum to R H Lundu to fully complete the Proposed Lundu Acquisition. For avoidance of doubt, Lot 306 Block 4 Stungkor Land District is the title issued to the Lundu Land which was part of the Parent Lot 248 stated in the Company's circular dated 10 July 2017 in relation to the Proposed Lundu Acquisition.



Over 5 trading days



- ShareInvestor WebPro (www.shareinvestor.com/my)

 1. Price > Stock Prices

 2. Select Market: NASDAQ / NYSE / IDX / SET / HKEX / SGX (One bourse at a time)

 3. select Stocks Tab

 4. select Ranking Top Gainers or Top Losers (Over 5 Trading Days)

 5. Mouse over Column Layout > select Edit Customs > select Name > select Last Done Price > select 5 Days Change > select 52 Weeks High > select 52 Weeks Low > Mouse Over Column Layout > select Custom

NASDAQ (USD)

Top Gainers				
Name	Last Done	Change Over 5 Days	52 Weeks High	52 Weeks Low
MERCADOLIBRE INC	1,374.990	+78.340	2,020.000	783.010
UPSTART HLDGS INC	139.080	+55.030	165.660	22.610
THE TRADE DESK INC	543.300	+49.800	972.800	269.000
SOLAREDGE TECHNOLOGIES INC	249.520	+45.510	377.000	127.190
LAM RESEARCH CORP	626.720	+41.990	669.000	256.409

Top Losers				
Name	Last Done	Change Over 5 Days	52 Weeks High	52 Weeks Low
AMERCO	577.410	-39.730	657.860	280.010
COINBASE GLOBAL INC	233.400	-24.970	429.540	238.250
LANDCADIA HLDGS IV INC	9.620	-15.870	27.179	9.650
CHARTER COMMUNICATIONS INC	694.710	-15.690	712.410	498.075
MICROSTRATEGY	472.660	-15.420	1,315.000	113.550

NYSE (USD)

Top Gainers

Name	Last Done	Change Over 5 Days	52 Weeks High	52 Weeks Low
SHOPIFY INC	1,214.900	+167.130	1,499.750	685.000
BIGLARI HOLDINGS INC	859.890	+102.630	870.000	292.000
CABLE ONE INC	1,785.260	+44.900	2,326.800	1,674.350
SNOWFLAKE INC	230.560	+42.320	429.000	184.710
MARKEL CORP	1,248.870	+36.540	1,250.000	844.980

Top Losers

Name	Last Done	Change Over 5 Days	52 Weeks High	52 Weeks Low
BERKSHIRE HATHAWAY INC	431,421.700	-5838.280	445,000.000	259,990.000
NVR INC	4,722.700	-203.030	5,308.475	3,034.630
TEXAS PACIFIC LAND CORPORATION	1,550.000	-107.240	1,773.950	427.690
BOSTON BEER CO INC	1,047.850	-60.570	1,349.980	498.290
AUTOZONE INC	1,471.770	-55.810	1,542.300	1,074.450

IDX (Rupiah)

Top Gainers

Name	Last Done	Change Over 5 Days	52 Weeks High	52 Weeks Low
NFC INDONESIA TBK.	4,660.000	+1660.000	2,990.000	1,130.000
TRANSCOAL PACIFIC TBK	8,000.000	+850.000	9,925.000	3,020.000
INTI BANGUN SEJAHTERA TBK.	6,500.000	+700.000	9,700.000	5,100.000
UNITED TRACTORS TBK.	22,025.000	+575.000	28,475.000	14,600.000
M CASH INTEGRASI TBK.	5,950.000	+500.000	6,100.000	620.000

Тор	Losers
-----	--------

-				
Name	Last Done	Change Over 5 Days	52 Weeks High	52 Weeks Low
GUDANG GARAM TBK.	32,925.000	-2125.000	55,000.000	32,825.000
PABRIK KERTAS TJIWI KIMIA TBK.	9,875.000	-1325.000	17,250.000	3,770.000
SIANTAR TOP TBK.	7,000.000	-1325.000	13,750.000	3,520.000
INDAH KIAT PULP & PAPER TBK.	8,875.000	-1225.000	15,550.000	4,890.000
CHANDRA ASRI PETROCHEMICAL TBK.	7,625.000	-1100.000	11,350.000	6,300.000

SET (Thai Baht)

Top Gainers

Name	Last Done	Change Over 5 Days	52 Weeks High	52 Weeks Low
KYE	440.000	+22.000	446.000	299.000
DELTA	498.000	+14.000	838.000	52.000
CBG	125.000	+13.000	152.500	88.500
SCCC	183.500	+8.500	188.500	115.000
ВКІ	278.000	+7.000	289.000	265.000

Top Losers

Name	Last Done	Change Over 5 Days	52 Weeks High	52 Weeks Low
METCO	244.000	-48.000	340.000	125.000
SCC	444.000	-16.000	474.000	320.000
ТОРР	200.000	-13.000	232.000	163.000
SVH	399.000	-11.000	430.000	386.000
KWC	265.000	-5.000	294.000	251.000

HKEX (HKD)

Top Gainers

. op camers				
Name	Last Done	Change Over 5 Days	52 Weeks High	52 Weeks Low
ZAI LAB-SB	1,228.000	+68.000	1,509.000	602.000
BILIBILI-SW	809.500	+57.000	976.500	696.000
SPDR GOLD TRUST	1,361.500	+41.500	1,508.000	1,222.500
TRIP.COM-S	313.800	+33.000	324.400	274.000
TENCENT	609.000	+29.000	775.500	404.000

Top Losers				
Name	Last Done	Change Over 5 Days	52 Weeks High	52 Weeks Low
X TRMSCIUSA	910.000	-25.800	962.600	629.500
TRMSCIKOREA	820.600	-23.000	903.800	457.600
AUTOHOME-S	165.600	-11.400	199.600	163.100
NEW ORIENTAL-S	90.000	-10.500	1,380.000	84.550

3.280

-8.380

11.660

0.265

SGX (SGD)

Top Gainers

Name	Last Done	Change Over 5 Days	52 Weeks High	52 Weeks Low
IFAST	7.300	+0.930	7.450	1.020
HAW PAR	13.020	+0.450	13.700	9.100
GREAT EASTERN	22.770	+0.300	24.080	17.740
SGX	10.290	+0.230	10.640	7.960
FRENCKEN	1.630	+0.210	1.680	0.775

Top Losers

FIRE ROCK-NEW

TOP LOSETS				
Name	Last Done	Change Over 5 Days	52 Weeks High	52 Weeks Low
UOB	25.470	-0.620	26.840	18.850
AMTD IB OV	12.500	-0.600	17.990	12.500
JARDINE C&C	21.800	-0.430	24.080	17.630
SOUTHERNALLIANCE	1.090	-0.300	1.570	0.260
DIGILIFE TECH	2.400	-0.190	3.000	1.200