Invest

A Weekly e-Publication by SHAREINVESTOR.com

ISSUE
153
THURSDAY
20 APRIL
2023





Promo Period: 17 APRIL - 6 MAY 2023

GET EXCLUSIVE RAYA DEALS and promotions now to start growing your investment portfolio.

SHAREINVESTOR STATION

15% |

Applicable for

12 MONTHS SUBSCRIPTIONS ONLY

Coupon code: RAYADEALS23

SHAREINVESTOR WEBPR

BURSASTATION

SUBSCRIBE

COMMENT & WIN

Stand a chance to win 3D 2N stay in Perhentian Island



*Terms and Conditions apply.





A Weekly e-Publication by SHAREINVESTOR.com

ISSUE
153
THURSDAY
20 APRIL
2023



Inetitution/ Company Fran

MALAYSIAN REITS OUTLOOK STILL BRIGHT ON HEALTHY ECONOMIC GROWTH - RHB RESEARCH (page 22)

- 04 LEADERBOARD
- 06 SHARIAH HOT STOCKS
- **07 COMPANY SPOTLIGHT**
- **08 SHARIAH MOMENTUM UP STOCKS**
- 10 NON SHARIAH HOT STOCKS
- 12 UP TRENDING STOCKS

- 14 VALUE STOCKS
- 16 GROWTH STOCKS
- 18 DIVIDEND STOCKS
- 19 BROKERS' CALL
- 20 LONG COMPANIES
- 22 MARKET SENTIMENTS

- 25 REGIONAL MARKETS
- 26 FROM THE OBSERVER
- 30 INSIDER ACTIVITY
- 33 INVESTOR RELATIONS
- 37 CAREERS AT SHAREINVESTOR

Invest with Knowledge

INVESTOR PLATFORMS

Director

Darren Chong

darren.chong@shareinvestor.com

Manager

Heidee Ahmad

heidee.ahmad@shareinvestor.com

Senior Manager

Sharon Lee

sharon.lee@shareinvestor.com

Senior Executive

Daniel Wong

daniel.wong@shareinvestor.com

Executive

Farah Azwani

farah.azwani@shareinvestor.com

Executive

Tan Yong Sheng

yongsheng.tan@shareinvestor.com

ADMIN & OPERATIONS

Senior Executive

Watie Nordin

watie.nordin@shareinvestor.com

Executive

Silas Emmanuel Joseph

silas.joseph@shareinvestor.com

INVESTOR RELATIONS

Group Managing Director & Publisher

Edward Stanislaus

edward@shareinvestor.com

Director

Elizabeth Tan

elizabeth.tan@shareinvestor.com

Senior Manager

Letticia Wong

letticia.wong@shareinvestor.com

PROCESS AUTOMATION & DATA ANALYTICS

Data Analyst

Nickson Aw

SHAREINVESTOR HOLDINGS BOARD OF DIRECTORS

Chairman | Patrick Daniel
Group CEO | Christopher Lee
Group COO | Lim Dau Hee
Group CFO | Teo Siew May
Group MD | Shanison Lin



GIVE A MAN A FISH AND YOU FEED HIM FOR A DAY; TEACH A MAN TO FISH AND YOU FEED HIM FOR A LIFETIME

""

ShareInvestor Malaysia Sdn. Bhd.

(200001023956) (526564-M)

Unit No. DF2-07-03A. Level 7,

Persoft Tower, 6B Persiaran Tropicana, 47410 Petaling Jaya, Selangor Darul Ehsan.

Hotline : 603 7803 1791 Mobile : 011 6343 8939

Website: www. Share Investor. com. my

www.ShareInvestorHoldings.com

www.Facebook.com/ShareInvestorMalaysia

ADVERTISEMENT ENQUIRY



MSWG Seminar:

Conducting a Better Annual General Meeting



11th May 2023, 09.00am - 01.00pm The Majestic Hotel, Kuala Lumpur

Speaker: Mr Devanesan Evanson, Chief Executive Officer of MSWG



Learning Outcomes:

Upon completion of the seminar, participants will be aware of:

- · What to consider and prepare for when running an effective AGM
- Ways to improve the conduct of AGM and apply best AGM practices
- Suggestions to improve meeting conduct based on MSWG representatives' observation and participation at the AGMs of PLCs
- · Director's and shareholders' do's and don'ts before, during and after the AGM

Target Audience:

Company Directors, C-Suite, Management Team, Companies Secretaries

Please click here for more info
Contact: Ms. Nor Khalidah Tel: 03 - 2732 0010 / 017-630 0754
Email: khalidah@mswg.org.my





www.shareinvestor.com - market data at your fingertips



LEADERBOARD

ShareInvestor WebPro (www.shareinvestor.com/my) Prices > Stock Prices > Bursa > click Stocks tab

- mouse over Ranking > select Top Active > all Shariah stocks are denoted with an [S] > mouse over Column Layout > select Edit Customs > select Name > select Volume > select Last Done Price > Mouse Over Column Layout > select Custom
- mouse over Ranking > select Top Turnover > all Shariah stocks are denoted with an [S] > mouse over Column Layout > select Edit Customs > select Name > select Last Done Price > select Value > Mouse Over Column Layout > select Custom
- 3. mouse over Ranking > select Top Gainers (Over 5 Trading Days) > mouse over Column Layout > select Edit Customs > select Name > select Last Done Price > select 5 Days Change > select 5 Days % Change > Mouse Over Column Layout > select Custom
- 4. mouse over Ranking > select Top Losers (Over 5 Trading Days)
- 5. mouse over Ranking > select Top % Gainers (Over 5 Trading Days)
- 6. mouse over Ranking > select Top % Losers (Over 5 Trading Days)

Shariah Top Actives (as at Yesterday)

Name	Price (RM)	Volume
FITTERS [S]	0.050	963,971.000
PHARMA [S]	0.390	805,641.000
HONGSENG [S]	0.125	802,238.000
MYEG [S]	0.820	721,299.000
VINVEST [S]	0.200	718,565.000
SNS [S]	0.265	670,596.000
SALUTE [S]	1.160	651,053.000
SUPERMX [S]	0.900	442,981.000
DATAPRP [S]	0.210	383,407.000
WIDAD [S]	0.450	351,317.000

Shariah Top Turnover (as at Yesterday)

Name	Price (RM)	Value (RM)
SALUTE [S]	1.160	81,675,586
TENAGA [S]	8.870	69,523,167
MYEG [S]	0.820	59,655,335
SUPERMX [S]	0.900	40,557,333
PCHEM [S]	7.210	33,956,698
PMETAL [S]	5.050	33,834,938
PHARMA [S]	0.390	33,209,171
TOPGLOV [S]	1.030	29,000,161
SUNVIEW [S]	0.755	23,607,709
IHH [S]	5.850	22,885,817

Top Gainers (over 5 Trading days as at Yesterday)

Name	Price (RM)	Change (RM)
BLDPLNT	10.780	+0.760
SALUTE	1.160	+0.395
RAPID	17.900	+0.340
CEB	1.510	+0.200
CIHLDG	3.680	+0.190
HLBANK	20.220	+0.180
ORIENT	6.810	+0.170
UTDPLT	16.780	+0.160
UCHITEC	3.450	+0.150
AJI	15.900	+0.140

Top % Gainers (over 5 Trading days as at Yesterday)

Name	Price (RM)	Change (%)
PASUKGB	0.215	+115.00
AT	0.010	+100.00
VSOLAR	0.010	+100.00
SALUTE	1.160	+51.63
CLOUD	0.060	+50.00
FOCUS	0.020	+33.33
GOCEAN	0.020	+33.33
TALAMT	0.020	+33.33
TECHNAX	0.020	+33.33
IVORY	0.065	+30.00

Top Losers (over 5 Trading days as at Yesterday)

Name	Price (RM)	Change (RM)
NESTLE	135.000	-1.400
HEXTECH	22.620	-0.420
KLK	21.520	-0.380
MPI	28.540	-0.340
PETDAG	21.900	-0.340
HLFG	18.080	-0.320
HAPSENG	4.720	-0.300
AMTEL	0.650	-0.290
AYER	6.840	-0.260
BIPORT	5.000	-0.250

Top % Losers (over 5 Trading days as at Yesterday)

Name	Price (RM)	Change (%)
JERASIA	0.005	-88.89
FINTEC	0.005	-50.00
РНВ	0.005	-50.00
COMPUGT	0.010	-33.33
AMTEL	0.650	-30.85
ONEGLOVE	0.290	-28.40
MTOUCHE	0.040	-27.27
MMAG	0.015	-25.00
SANICHI	0.015	-25.00
SEALINK	0.090	-25.00

Disclaimer: The information on this page is provided as a service to readers. It does not constitute financial advice and/or any investment recommendations. Past performance is not indicative of future results. We assume no liability for damages resulting from or arising out of the use of such information. It would be best if you did your own research to make your personal investment decisions







TEE OFF FOR HOPE

Since 2010, Make-A-Wish Malaysia has
been granting wishes of critically ill children
around the country. Funds from this event will
help us reach these critically ill children without delay.









BOOK NOW

Date: Thursday 25th May 2023

Venue: Tropicana GCR

Flight cost: RM5,000 (for 4 golfers)

Time: 1.30pm Tee Off

SHARE THE POWER OF A WISH

To find out more please call:

Make-A-Wish Malaysia T: (03) 2276 3344 E: info@makeawish.org.my

www.facebook.com/MakeawishMalaysia • www.makeawish.org.my



Price & Volume Distribution Charts (as at Yesterday)

Technical Analysis

DEFINITION: Shariah compliant stocks with Technical Analysis showing 5-days & 10-days Moving Average Price below Yesterday's Close over past 3 days and with Volume Spike.

CHART GUIDE: Volume Distribution Chart is a statistical interpretation of the current sentiment on each stock in graphical format. The highest bar categorized as >150k is likely to be traded by institutions or super dealers, while the lowest bar categorized as <15k usually represents retail investors. "Buy Up" refers to more buyers snatching up the lots queued at selling price. "Sell Down" refers to sellers selling their shares to the buying queue





ShareInvestor WebPro > Screener > Market Screener (FA &

TA)>select BURSA>add criteria

- Technical Analysis Conditions tab select (i) Moving Average Below Close (ii) Volume Spike
- Fundamental Analysis Conditions tab >select (iii) Revenue
 Prices & Other Conditions tab > select (iv) Is Shariah Compliant
- Technical Analysis Conditions tab select (v) Moving Average
- Technical Analysis Conditions tab select (vii) Moving Average

B. Conditions (Criteria Filters)

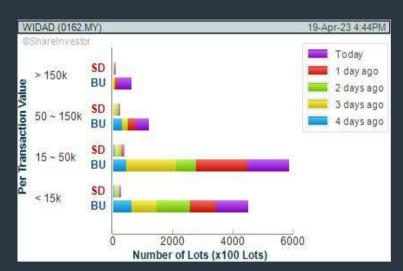
- 1. Moving Average Below Close select (MA) type (5) below close price for type (3) days
- 2. Volume Spike Volume type (1) greater than type (5) days average
- 3. Revenue ("000) select (more than) type (1) for the past select (1) financial year(s)
- 4. Is Shariah Compliant select Yes
- 5. Moving Average Below Close select (MA) type (10) below close price for type (3) days
- Last Done Price select (more than) type (0.3)
- 7. Moving Average Below Close select (EMA) type (5) below close price for type (3) days
- > click Save Template > Create New Template type (Shariah Hot Stocks) > click Create
- > click Save Template as > select Shariah Hot Stocks >
- > click Screen Now (may take a few minutes)
- > Sort By: Select (Vol) Select (Desc)
- > Mouse over stock name > Charts > click C2 Charts or Volume Distribution

Analysis

WIDAD GROUP BERHAD (0162)

C² Chart

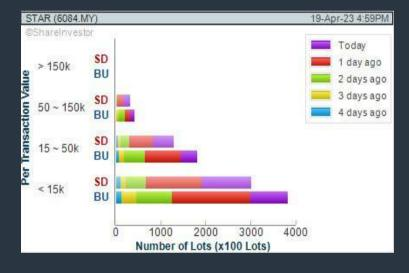




STAR MEDIA GROUP BERHAD (6084) C² Chart



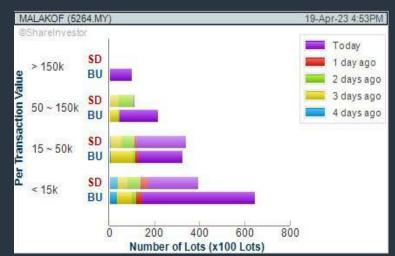




MALAKOFF CORPORATION BERHAD (5264) C² Chart








Disclaimer: The information on this page is provided as a service to readers. It does not constitute financial advice and/or any investment recommendations. Past performance is not indicative of future

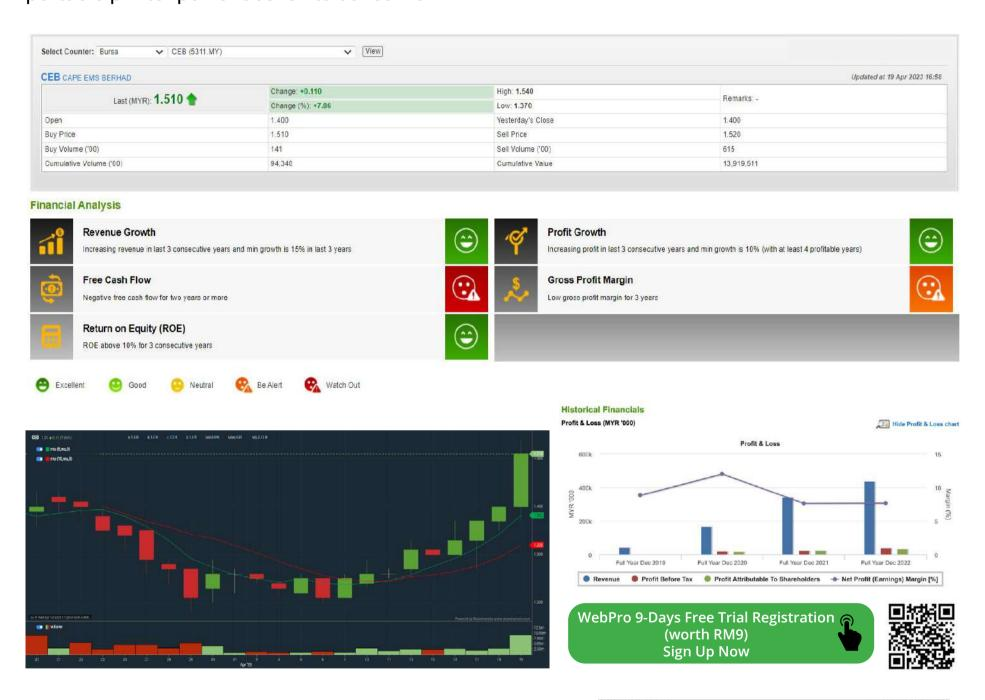
COMPANY SPOTLIGHT

COMPANY BACKGROUND

Cape EMS Berhad (formerly known as Cape EMS Manufacturing (M) Berhad) is an investment holding company engaged in providing electronics manufacturing services (EMS). The Company also offers die casting and machining, as well as supplies of electronic products through its subsidiaries. It provides complete box build EMS for industrial and consumer electronic products, including wireless communication equipment, smart utility data collection equipment, LED lighting products, digital vending machines, and portable printer power desks. Its consumer

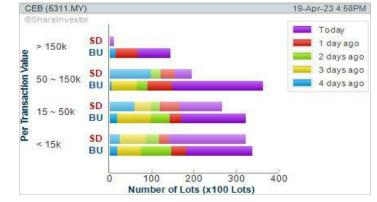


electronic products include household appliances and electronic cigarettes.



Key Statistics with Total Shareholder Returns

tal Shareholder Return	1				
Period		Dividend Received	Capital Appreciation	Total Shareholder Return	
	5 Days	*	+0 250		+19.84 %
Short Term Return	10 Onys		+0.280		+22.76 %
	20 Days		+0.100		*7.09 %



Disclaimer: The information on this page is provided as a service to readers. It does not constitute financial advice and/or any investment recommendations. Past performance is not indicative of future results. We assume no liability for damages resulting from or arising out of the use of such information. It would be best if you did your own research to make your personal investment decisions wisely or consult a licenced investment advisor.



Price & Volume Distribution Charts (as at Yesterday)

Technical Analysis

DEFINITION: Shariah compliant stocks with Technical Analysis showing Bullish Momentum and Price Uptrend. The share price closed at the highest price yesterday. The typical price was higher than the previous day's typical price.

CHART GUIDE: Volume Distribution Chart is a statistical interpretation of the current sentiment on each stock in graphical format. The highest bar categorized as >150k is likely to be traded by institutions or super dealers, while the lowest bar categorized as <15k usually represents retail investors. "Buy Up" refers to more buyers snatching up the lots queued at selling price. "Sell Down" refers to sellers selling their shares to the buying queue.

SHAREINVESTOR **WEBPR** step-by-step GUIDE ShareInvestor WebPro > Screener > Market Screener (FA &

TA)>select BURSA>add criteria A. Criteria

- > click Add Criteria
- Fundamental Analysis Conditions tab >select (i) Revenue
- Technical Analysis Conditions tab select (ii) Average Volume
- Prices & Other Conditions tab > select (iii) Last Done Price Prices & Other Conditions tab > select (iv) Is Shariah Compliant
- Technical Analysis Conditions tab select (v) RSI Overbought
- Technical Analysis Conditions tab select (vi) Moving Average
- · Technical Analysis Conditions tab select (vii) CCI Overbought
- **B. Conditions (Criteria Filters)**
- 1. Revenue ("000) select (more than) type (1) for the past select (1) financial year(s)
- 2. Average Volume type (1) days average volume greater than type
- 3. Last Done Price select (more than) type (0.3)
- 4. Is Shariah Compliant select Yes 5. RSI Overbought select RSI 1 above 99 for 1 days
- 6. Moving Average Below Close select (MA) type (10) below close price for type (1) days
- 7. CCI Overbought select CCI (2) above (0) for (1) days
- > click Save Template > Create New Template type (Shariah Momentum Up Stocks) > click Create
- click Save Template as > select Shariah Momentum Up Stocks > click Save
- > click Screen Now (may take a few minutes)

Sort By: Select (Vol) Select (Desc)

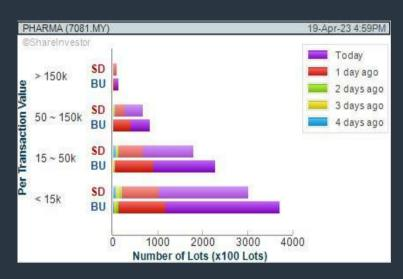
or Volume Distribution

PHARMANIAGA BERHAD (7081)

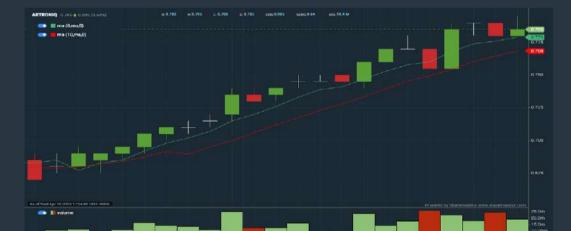
C² Chart



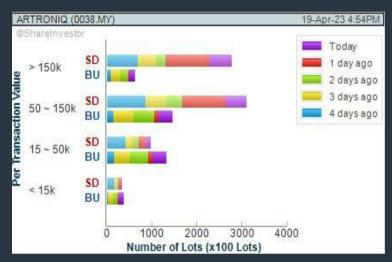
Analysis



ARTRONIQ BERHAD (0038) C² Chart



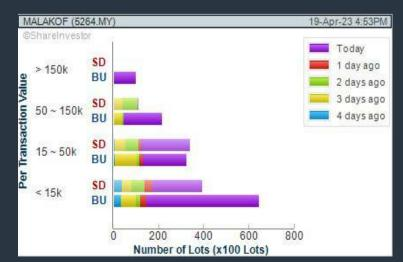




MALAKOFF CORPORATION BERHAD (5264) C² Chart







Disclaimer: The information on this page is provided as a service to readers. It does not constitute financial advice and/or any investment recommendations. Past performance is not indicative of future



8 Markets Data

▶ Get access to data from Bursa, NYSE, Nasdag, HKEX, SGX, IDX, SET & ASX

Management

- Profit & Loss Summary
- Stock Alert
- News & Events filtering
- Customizable column layout

Financial Analysis Statement

- Profit & Loss
- Balance Sheet
- Cash Flow Statement
- More than 20 Financial Ratios
- Dividend Analysis

Technical

C2 chart (Customisable & Comprehensive)

Brokers' Call

Intrinsic Value Calculator

FactSheet

- Key Stock Information
- Ownership
- Consensus Estimates
- Annual Report
- Historical Price
- Insider Trades

What's new on WebPro (Stable Release 12.1.0)

In our effort to keep our platform at the forefront of trading technology, we have added on some new features onto our C2 Chart in WebPro

ADDITIONAL NEW FEATURES:

- Anchor selector for AVWAP, PVAT, and PAV indicators
- Volume profile indicator by date range
- Moving Average Cross indicator
- Guppy Multiple Moving Average (GMMA) indicator
- GoNoGo Trend Signal indicators
- SignallQ

So what are you waiting for? Head to our platform today and check out our new trading chart features and indicators. We're confident that you'll love the improvements we've made and that they'll help you become a more successful trader.

> Click here to start your 9 days FREE trial (Valued at RM10)





Price & Volume Distribution Charts (as at Yesterday)

Technical Analysis

DEFINITION: Stocks with Technical Analysis showing 5-days & 10-days Moving Average Price below Close over past 1 days and with Volume Spike

CHART GUIDE: Volume Distribution Chart is a statistical interpretation of the current sentiment on each stock in graphical format. The highest bar categorized as >150k is likely to be traded by institutions or super dealers, while the lowest bar categorized as <15k usually represents retail investors. "Buy Up" refers to more buyers snatching up the lots queued at selling price. "Sell Down" refers to sellers selling their shares to the buying queue.

SHARFINVESTOR **WEBPR** step-by-step **GUIDE** ShareInvestor WebPro > Screener > Market Screener (FA & TA) > select BURSA > add criteria

- > click Add Criteria
- Technical Analysis Conditions tab select (i) Moving Average Below Close (ii) Volume Spike
- · Fundamental Ánalysis Conditions tab >select (iii) Revenue
- Prices & Other Conditions tab > select (iv) Is Shariah Compliant · Technical Analysis Conditions tab select (v) Moving Average Relow Close
- Prices & Other Conditions tab > select (vi) Last Done Price
- · Technical Analysis Conditions tab select (vii) Moving Average

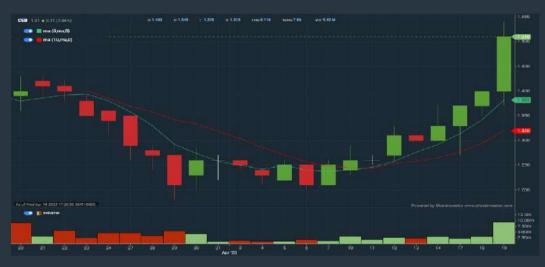
B. Conditions (Criteria Filters)

- . Moving Average Below Close select (MA) type (5) below close price for type (3) days
- 2. Volume Spike Volume type (1) greater than type (5) days average
- 3. Revenue ("000) select (more than) type (1) for the past select (1) financial year(s)
- 4. Is Shariah Compliant select NO
- 5. Moving Average Below Close select (MA) type (10) below close
- 6. Last Done Price select (more than) type (0.3)
 7. Moving Average Below Close select (EMA) type (5) below close
- > click Save Template > Create New Template type (Non-Shariah Hot Stocks) > click Create
- click Save Template as > select Non-Shariah Hot Stocks > click Save
- Sort By: Select (Vol) Select (Desc) Mouse over stock name > Charts > click C2 Charts tab

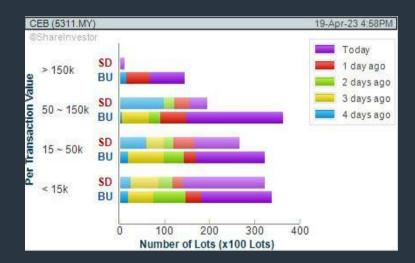
or Volume Distribution

CAPE EMS BERHAD (5311)

C² Chart



Analysis

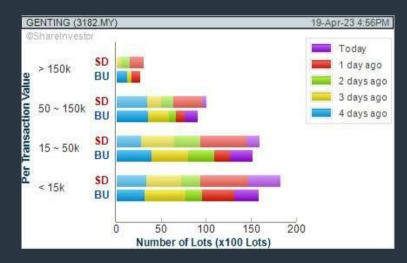


GENTING BERHAD (3182)

C² Chart





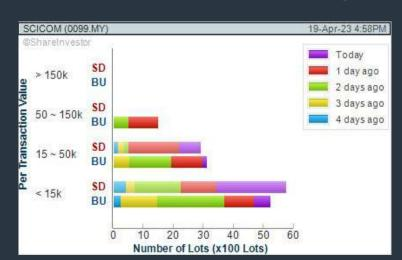


SCICOM (MSC) BERHAD (0099)

C² Chart







Disclaimer: The information on this page is provided as a service to readers. It does not constitute financial advice and/or any investment recommendations. Past performance is not indicative of future

Introducing



by SHAREINVESTOR®

General Meeting Suite (GM Suite), an end-to-end technology system to facilitate hybrid, virtual or physical Annual General Meetings.

THE GOLD STANDARD SOLUTION FOR AGM/EGM





Price & Volume Distribution Charts (Over 5 trading days as at Yesterday)

Technical Analysis

DEFINITION: Stocks with Technical Analysis showing Bullish Momentum and Price Uptrend

CHART GUIDE: Volume Distribution Chart is a statistical interpretation of the current sentiment on each stock in graphical format. The highest bar categorized as >150k is likely to be traded by institutions or super dealers, while the lowest bar categorized as <15k usually represents retail investors. "Buy Up" refers to more buyers snatching up the lots queued at selling price. "Sell Down" refers to sellers selling their shares to the buying queue.

SHAREINVESTOR **WEBPR** step-by-step

ShareInvestor WebPro > Screener > Market Screener (FA & TA) > select BURSA > add criteria

- > click Add Criteria
- Fundamental Analysis Conditions tab >select (i) Revenue
- Technical Analysis Conditions tab select (ii) Moving Average
- Technical Analysis Conditions tab select (iii) Average Volume Prices & Other Conditions tab > select (iv) Last Done Price
- Technical Analysis Conditions tab select (v) Moving Average
- Technical Analysis Conditions tab select (v) Moving Average

B. Conditions

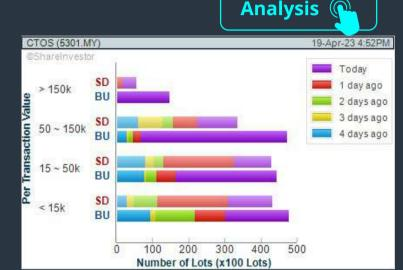
- 1. Revenue select (more than) type (1) for the past select (1) financial
- 2. Moving Average Below Close select (MA) type (20) below close price for type (1) days
- 3. Average Volume type (5) days average volume type (10000) lots 4. Last Done Price - select (more than) type (0.3)
- 5. Moving Average Below Close select (MA) type (10) below close
- above select (MA) type (10)
- > click Save Template > Create New Template type (Non-Shariah Up-Trending Stocks) > click Create Click Save Template As > select Non-Shariah Up Trending Stocks > click Save
- > click Screen Now (may take a few minutes) Sort By: Select (Vol) Select (Desc)
- Mouse over stock name > Charts > click C2 Charts tab

6. Moving Average Bullish Crossover - select (MA) type (5) crossed

CTOS DIGITAL BERHAD (5301)

C² Chart

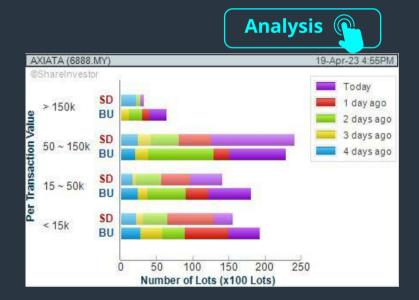




AXIATA GROUP BERHAD (6888)

C² Chart

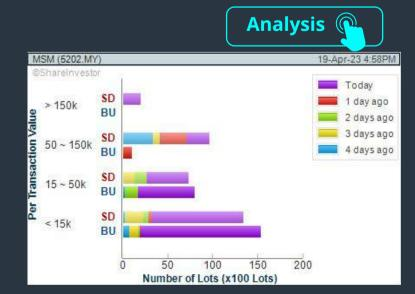




MSM MALAYSIA HOLDINGS BERHAD (5202)

C² Chart





Disclaimer: The information on this page is provided as a service to readers. It does not constitute financial advice and/or any investment recommendations. Past performance is not indicative of future

MAKE BETTER TRADING STRATEGIES

SHAREINVESTOR

STATION



8 Markets Data

▶ Get access to data from Bursa, NYSE, Nasdag, HKEX, SGX, IDX, SET & ASX

Intraday Data

- Market Depth
- ▶ Trade Summary Matrix & Chart
- Times & Sales
- Intraday Market Ticker

Market Screener

- ▶ 96 criteria ranging from FA, TA, Consensus Estimate
- Real-time Data

Dynamic Chart

- ▶ Candlestick Pattern Recognition
- ▶ 111 Indicators

0

- ▶ 39 Drawing Tools
- ▶ Performance Comparison Chart

Power Frame

Combining few Dynamic Charts together with intraday information in one frame

Technical Analysis

0

Fundamental Analysis

0 Financial Analysis Statement

- Profit & Loss
- Balance Sheet
- Cash Flow Statement
- More than 20 Financial Ratios
- Dividend Analysis

Start your 18 days FREE trial now (Valued at RM82)



FactSheet

- Key Stock Information
- Ownership
- Consensus Estimates
- Annual Report
- Historical Price
- Insider Trades







Price & Total Shareholder Return (as at Yesterday)

Fundamental Analysis

DEFINITION: Share price of a company trading at a lower price as compared to its fundamentals (FA) such as financial performance and dividend, allowing it to be attractive to value investors.

CHART GUIDE: Total Shareholder Return (TSR) combines share price appreciation and dividend distributions paid to show the total return to the shareholder expressed as a percentage.



ShareInvestor WebPro > Screener > Market Screener (FA & TA) > select BURSA > add criteria

- > click Add Criteria
- Fundamental Analysis Conditions tab (i) Price Earnings Ratio
- · Fundamental Analysis Conditions tab >select (ii) CAGR of Net Earn-
- Fundamental Analysis Conditions tab >select (iii) Net Debt To Equity • Fundamental Analysis Conditions tab >select (iv) Return On Equity

B. Conditions

- 1. Price Earnings Ratio select (less than) type (15) times now 2. CAGR of Net Earnings - select (more than) type (10) % for the
- past type (3) financial year(s) 3. Net Debt To Equity - select (less than) type (1) for the past
- select (1) financial year(s)
- 4. Return On Equity (ROE) select (more than) type (10) % for the past select (1) financial year(s)
- > click Save Template > Create New Template type (Value Stock) > click Create
- > click Save Template as > select Value Companies >
- > click Screen Now (may take a few minutes)
- Sort by: Select (PE Ratio) Select (Ascending)
- > Mouse over stock name > Factsheet > looking for
- Total Shareholder Return

SUNMOW HOLDING BERHAD (03050)

C² Chart



Analysis

SUNMOW (03	050.MY)				
Period		Dividend Received	Capital Appreciation	Total Shareholder Return	
	5 Days	¥	<u>/4</u>		0.
Short Term Return	10 Days	8	18		8
	20 Days	8	/a		85
Medium Term Return	3 Months	8	-0.020		-3.00%
	6 Months	•	-0.320		-33,68 %
	1 Year		-0.305		-32.62 %
Annualised Return	Annualised	¥	a		J2.62 %

LION POSIM BERHAD (8486)

C² Chart





Period (8-	486.MY)	Dividend Received	Capital Appreciation	Total Shareholder Return	
	5 Days		98		12
Short Term Return	10 Days		+0.025	-	+6,10 %
	20 Days		-0.005	1	-1.14%
3 Months	3 Months		-0.070	_	-13.86 %
Medium Term Return	6 Months		-0.005		-5.14%
	1 Year	8	-0.115		-20.91 %
	2 Years	8	-0.265		37.86 %
Long Term Return	3 Years	8	+0.065	THE RESERVE THE PROPERTY OF TH	+24.29 %
	5 Years	12	-0 130		-23.04 %
Annualised Return	Annualised	¥	12	•	-5.10 %

ALCOM GROUP BERHAD (2674)

C² Chart





ALCOM (2674	.MY)				
Period		Dividend Received	Capital Appreciation	Total Shareholder Return	
	5 Days	*	+0.010	1	+1.10 %
Short Term Return	10 Days	*	+0.005		+0.55 %
	20 Days	*	-0.015	Í	-1.61 %
	3 Months	*	-0.840	•	4.19 %
Medium Term Return	6 Months	*	+0.115		+14,38 %
1 Year	1 Year	0.025	+0.070		+11.24 9
	2 Years	0.025	-Q. 185	_	-14,55 9
Long Term Return	3 Years	0.025	+0.375		+74,57 9
	5 Years	0.025	+0.135		+20.51
Annualised Return	Annualised				+3.89 5



poltronafrau.com









Price & Total Shareholder Return (as at Yesterday)

Fundamental Analysis

DEFINITION: Company revenue is growing and making good quality of earnings with positive Free Cash Flow.

CHART GUIDE: Total Shareholder Return (TSR) combines share price appreciation and distributions paid to show the total return to the shareholder expressed as a percentage.



ShareInvestor WebPro > Screener > Market Screener (FA & TA) > select BURSA > add criteria

- A.Criteria
- 1.Fundamental Analysis Conditions tab >select (i) Free Cash Flow, (ii) Revenue Growth, (iii) Gross Profit (Earnings) Margin, (iv) Quality of Earnings, (v) Total Shareholder Returns,
- > click Add Criteria
- 2. Fundamental Analysis Conditions tab > select (vi) Total Shareholder Returns
- > click Add Criteria

B.Conditions (Criteria Filters)

- 1.Free Cash Flow select (more than) type (1) for the past select (1) financial year(s)
- 2. Revenue Growth select (more than) type (1) for the past select (1) financial year(s)
- 3.Gross Profit (Earnings) Margin select (more than) type (30) % for the past select (1) financial year(s)
- 4.Quality of Earnings select (more than) type (1) for the past select
- (1) financial year(s) 5.Total Shareholder Return - select (more than) type (5) % for the
- past select (3) financial year(s) 6.Total Shareholder Return – select (more than) type (5) % for the past select (5) financial year(s)
- > click Save Template > Create New Template type (Growth Companies) > click Create
- > click Save Template as > select Growth Companies > click Save
- > click Screen Now (may take a few minutes)
- > Sort By: Select (Revenue Growth) Select (Desc)
- > Mouse over stock name > Factsheet > looking for **Total Shareholder Return**

Analysis

HIBISCUS PETROLEUM BERHAD (5199)




HIBISCS (5199	.MY)				
Period		Dividend Capital Received Appreciation		Total Shareholder Return	
	5 Days	4	-0.040	1.1	3,67 %
Short Term Return	10 Days	15	-0.010	ı	-0.94 %
	20 Days	15	+0.135	•	+14.75 %
	3 Months	152	-0.010	ı	-0.94%
Medium Term Return	6 Months	0.010	+0.130	=	+15.22 %
	1 Year	0.020	-0.230		-16.41 %
	2 Years	0.030	+0.395		+64.89 %
Long Term Return	3 Years	0.035	+0.625		+155.29 %
	5 Years	0.035	+0.225		+31.52 %
Annualised Return	Annualised	9	4	Y.	+5.63 %

CLASSIC SCENIC BERHAD (7202)







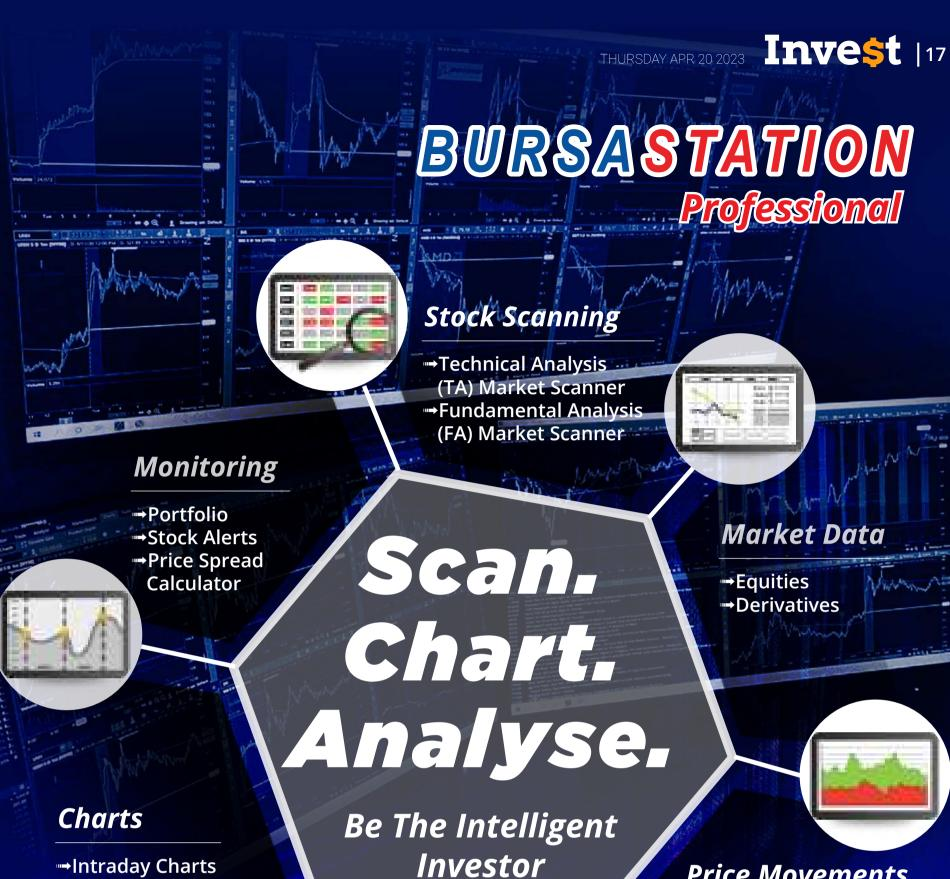
Period		Dividend Capital Received Appreciation		Total Shareholder Return	
	5 Days	0.055	.0000	1	-3.89 %
Short Term Return	10 Days	0.055	-0.090	1	-3.89 %
	20 Days	0.055	-0.055		**
3 Month	3 Months	0.055	-0.330	_	-24.12.9
Medium Term Return	6 Months	0.055	-0.410	_	-29.10 %
	1 Year	0.055	+0.110	Library 1	+23.57 %
	2 Years	0.055	+0.045		+13.07 5
	3 Years	0.085	+0.460	al .	+155.71
	5 Years	0.245	+0.050	diament.	+38.82 5
Annualised Return	Annualised	82	820	1	+6.78 %

DAYANG ENTERPRISE HOLDINGS BERHAD (5141)





DAYANG (5141.MY)					
Period		Dividend Capital Received Appreciation		Total Shareholder Return	
	5 Days	0	-0,020	1	4.43%
Short Term Return	10 Days	9	-0.030	11	2.13%
	20 Days	(4)	+0.110		+8.86 %
	3 Months	141	-0.030	11	-2.13%
Medium Term Return	6 Months	66	+0.270		+24.32 %
	1 Year	-	+0,460		+50.00 %
	2 Years	×	-0.050	•	3.50%
Long Term Return	3 Years		+6.220	_	+18.97%
	5 Years		+6.623	2	+82.30 %
Annualised Return	Annualised	19			+12,76 %



- **→Intraday Charts**
- **→Interactive Charts**
- **→**Historical Charts
- **→Volume Distribution** Charts



Fundamentals

- **→** Factsheets
- **→** Financials
- **→**Insider Trades



Price Movements

- **→**Streaming Prices
- **™**Time & Sales
- Trade Summary Matrix
- **→Quote Movements**
- →5 Levels Market Depth
- → Historical Price Download

Brought to you as a collaborative effort by ShareInvestor and Bursa Malaysia, BursaStation Professional is designed with you, the user, in mind, as a user-friendly yet full of powerful features that will appeal to investors/traders who need instant access to fundamental, technical, and trading data, anytime, anywhere. **BursaStation Professional** is a state-of-the-art Stock Market Tracker with Charting Software that places in your hands the power to make better investment decisions.

CLICK HERE TO START YOUR 14-DAYS FREE TRIAL



Price & Total Shareholder Return (as at Yesterday)

Fundamental Analysis

DEFINITION: Company is paying out dividend with low or moderate leverage.

CHART GUIDE: Total Shareholder Return (TSR) combines share price appreciation and distributions paid to show the total return to the shareholder expressed as a percentage.





ShareInvestor WebPro > Screener > Market Screener (FA & TA) > select BURSA > add criteria

A. Criteria

- > click Add Criteria
- Fundamental Analysis Conditions tab >select (i) Dividend Yield • Fundamental Analysis Conditions tab >select (ii) Dividend Payout
- (Historical) Fundamental Analysis Conditions tab >select (iii) Total Debt To
- Fundamental Analysis Conditions tab >select (iv) Total Shareholder Returns
- Fundamental Analysis Conditions tab >select (v) Total Shareholder Returns
- Fundamental Analysis Conditions tab / >select (vi) CAGR of Dividend Per Share
- Fundamental Analysis Conditions tab >select (vii) CAGR of Dividend Per Share

B. Conditions (Criteria Filters)

- 1. Dividend Yield select (more than) type (1) % for the past select (1)
- 2. Dividend Payout (Historical) select (between) type (0.5) to type (1) times for the past select (1) financial year(s)
- 3. Total Debt to Equity select (less than) type (1) for the past select
- 4. Total Shareholder Return - select (more than) type (5) % for the past select (3) financial year(s)
- 5. Total Shareholder Return - select (more than) type (5) % for the past select (5) financial year(s)
- (30) % for the past select (5) financial year(s) 7. CAGR of Dividend Per Share – select (more than)
- type (1) % for the past select (5) financial year(s)
- > click Save Template > Create New Template type (Dividend Companies) > click Create
- > click Save Template as > select Dividend Companies >
- > click Screen Now (may take a few minutes)
- > Sort By: Select (Dividend Yield) Select (Desc)
- > Mouse over stock name > Factsheet > looking for
- Total Shareholder Return

JAYCORP BERHAD (7152)

C² Chart



Analysis

Period		Dividend Received	Capital Appreciation	Total Shareholder Return	
	5 Days	12	-0010		-1.42 %
Short Term Return	10 Days	0.020	-0.015	Į.	+0.70 %
	20 Days	0.020	9	l I	+2.88 %
Medium Term Return	3 Months	0.020	-0.020		1.69
	6 Months	0.060	-0 005	• (+7.86 %
	1 Year	0.080	-0 025	• (+7.84 %
	2 Years	0.135	-0.160	1.1	2.92 %
Long Term Return	3 Years	0.285	+0.310	10	+154.55
	5 Years	0.435	+0.255		+156.82
Annualised Return	Annualised	15	(30)		+20.765

UNITED PLANTATIONS BERHAD (2089)z

C² Chart



Analysis

UTDPLT (2089	.MY)				
Period		Dividend Capital Received Appreciation		Total Shareholder Return	
	5 Days	1	+0.060		+0.36 %
Short Term Return	10 Days	82	+0.300	I C	+2.32%
	20 Days	12	+0.280	l I	+1.70 %
	3 Months	82	+1 360	_	+8.82 %
Medium Term Return	6 Months	0.400	+2280	_	+18.48 %
	1 Year	1 250	+0.795	-	+12,79 %
	2 Years	2.200	+2846		+36.21 %
Long Term Return	3 Years	3.450	+4.887		+70.10 %
	5 Years	6.350	+4586		+89.68 %
Annualised Return	Annualised	15	(5)		+13.66 %

UCHI TECHNOLOGIES BERHAD (7100)

C² Chart





CHITEC (7100	0.MY)				
Period		Dividend Capital Received Appreciation		Total Shareholder Refurm	
	5 Days	12	+0.160		+4.86 %
Short Term Return	10 Days	(Q	+0.220		+6.81 %
	20 Days	9	+0.228		46.91 %
	3 Months	14	+0.280		+8.83 %
Nedium Term Return	6 Months	0.120	+0.190	-	+9,51 %
	1 Year	N.230	+0.400		+20.66 5
	2 Years	0.415	+0.346		+24.28 5
Long Term Return	3 Years	0.575	+1.120		+72.75
	5 Years	0.870	+0.932		+71,561
Annualised Return	Annualised				+11.40

Disclaimer: The information on this page is provided as a service to readers. It does not constitute financial advice and/or any investment recommendations. Past performance is not indicative of future

BROKERS' CALL



Week: 14 April 2023 – 19 April 2023

More Brokers' Call	
--------------------	--

ANAINIVECTNAENIT BANK	Call	Target Price	Release Date
AMINVESTMENT BANK See More	Call	Target Frice	Release Date
CTOS Digital Berhad (5301)	BUY	RM1.80	18 Apr 2023
Infomina Berhad (0265)	HOLD	RM1.82	14 Apr 2023
Sime Darby Plantation Berhad (5285)	HOLD	RM4.40	17 Apr 2023
BIMB SECURITIES SDN BHD See More	Call	Target Price	Release Date
Apex Healthcare Berhad (7090)	BUY	RM4.57	16 Apr 2023
MY E.G. Services Berhad (0138)	BUY	RM1.15	13 Apr 2023
CGS CIMB See More	Call	Target Price	Release Date
Astro Malaysia Holdings Berhad (6399)	ADD	RM0.86	17 Apr 2023
KENANGA See More	Call	Target Price	Release Date
Ancom Nylex Berhad (4758)	OUTPERFORM	RM1.80	19 Apr 2023
Axis Real Estate Investment Trust (5106)	MARKET PERFORM	RM1.84	19 Apr 2023
CTOS Digital Berhad (5301)	OUTPERFORM	RM 1.80	18 Apr 2023
Sime Darby Plantation Berhad (5285)	UNDERFORM	RM 3.65	17 Apr 2023
Techbond Group Berhad (5289)	OUTPERFORM	RM 0.45	17 Apr 2023
MIDF See More	Call	Target Price	Release Date
Aeon Co. (M) Berhad (6599)	BUY	RM1.90	13 Apr 2023
Axis Real Estate Investment Trust (5106)	BUY	RM2.060	19 Apr 2023
Sime Darby Plantation Berhad (5285)	BUY	RM5.50	17 Apr 2023
UOB KAYHIAN See More	Call	Target Price	Release Date
Ancom Nylex Berhad (4758)	BUY	RM1.27	14 Apr 2023
Formosa Prosonic Industries Berhad (9172)	BUY	RM3.11	18 Apr 2023
Tasco Berhad (5140)	BUY	RM1.03	18 Apr 2023
Westports Holdings Berhad (5246)	HOLD	RM3.80	17 Apr 2023

LONG COMPANIES

THURSDAY APR 20 2023

DEFINITION: Top 9 stocks with Technical Analysis plus Pattern Matching by 60 pre-defined indicators by the system showing a higher probability of bullish sentiment on the share price.



ShareInvestor WebPro > Screener > Predefined TA Screens > select market BURSA > Most Long Signals > click Scan Results or mouse over each company



PASUKHAS GROUP BERHAD (0177.MY)

PASUKGB

Price updated at 19 Apr 2023 16:59

Last: 0.215	Change: +0.035	Volume: 319,292
Last: U.Z I 3	Change (%): +19.44	Range: 0.190 - 0.235

TA Scanner Results based on historical data up to 19 Apr 2023

Condition	Signal	Explanation
Bollinger Band: Bullish Long Term Volatility Breakout and Trending	Long	 Close price above upper bollinger band(33,1). Volume above average volume(50). Average volume(50) is above 300,000.
Bollinger Band: Bullish Short Term Volatility Breakout and Trending	Long	 Close price above upper bollinger band(33,1). Volume above average volume(10). Average volume(10) is above 300,000.
Bollinger Band: High Above Upper Bollinger Band	Neutral	 High above upper bollinger band(14,2). Average volume(5) is above 100,000.
CCI: Bearish CCI Overbought And Reversing	Short	1. CCI(26) above 100 and CCI(26) 1 day ago increasing for the last 3 days. 2. CCI(26) below CCI(26) 1 day ago
DM: Bullish Directional Movement	Long	-DI(14) crossed below +DI(14)
Donchian Channels: High Above Upper Donchian Channels	Long	High crossed above the upper Donchian Channel(14,4)
MA: Bullish Price Crossover	Long	Close price crossed above MA(40) within the last 1 day. Previous day close price is below the MA(10) for the last 5 days
MA: Short Term Bullish Moving Average Crossover	Long	MA(10) crossed above MA(15) within the last 1 day.
MACD: Bullish MACD Crossover	Long	1. MACD(12,26) diff line crossed above the MACD(12,26) signal line. 2. MACD Histogram(12,26) is above 0.
RSI: Short Term RSI 50 Bullish Crossover	Long	1. RSI(20) crossed above 50 within the last 1 day and RSI(20) 1 day ago below 50 for the last 5 days. 2. Volume above average volume(125). 3. Average volume(5) is above 100,000.



MAXIS BERHAD (6012.MY)

MAXIS

Price updated at 19 Apr 2023 16:57

Last: 4.290	Change: -0.010	Volume: 13,967
Last: 4.290	Change (%): -0.23	Range: 4.260 - 4.300

TA Scanner Results based on historical data up to 19 Apr 2023

Condition	Signal	Explanation
Accumulation Distribution: Bullish Accumulation Distribution	Long	Accumulation distribution increasing for the last 7 days
Bollinger Band: High Above Upper Bollinger Band	Neutral	 High above upper bollinger band(14,2). Average volume(5) is above 100,000.
CCI: Bearish CCI Overbought And Reversing	Short	1. CCI(26) above 100 and CCI(26) 1 day ago increasing for the last 3 days. 2. CCI(26) below CCI(26) 1 day ago
Price: Consecutive Days Gains	Long	 Close price has been increasing over the last 5 days. Average volume(5) above 100,000.
Price: New 52 Week High	Long	 Stock reach a new 52 week high. Average volume(30) is above 50000.
Volume: 10 Days large value Buy Up trade	Long	1. 150K value Buy Up greater than Sell Down by 20% for 10 days. 2. 50K-100K value Buy Up greater than Sell Down by 20% for 10 days. 3. Average volume(10) is above 1000000
Volume: 5 Days large value Buy Up trade	Long	1. 150K value Buy Up greater than Sell Down by 20% for 5 days. 2. 50K-100K value Buy Up greater than Sell Down by 20% for 5 days. 3. Average volume(10) is above 1000000
Williams %R: Bearish Williams %R	Short	1. Williams %R(26) between 0 and -20. 2. Average volume(5) is above 100,000.

ANNUM BERHAD (5082.MY)

ANNUM

Price updated at 19 Apr 2023 16:55

Last: 0.220	Change: -0.015	Volume: 40,296
Last: U.ZZU	Change (%): -6.38	Range: 0.220 - 0.235

TA Scanner Results based on historical data up to 19 Apr 2023

0 1:::	o: 1	
Condition	Signal	Explanation
Bollinger Band: Bullish Long Term Volatility Breakout and Trending	Long	 Close price above upper bollinger band(33,1). Volume above average volume(50). Average volume(50) is above 300,000.
Bollinger Band: Bullish Short Term Volatility Breakout and Trending	Long	 Close price above upper bollinger band(33,1). Volume above average volume(10). Average volume(10) is above 300,000.
Bollinger Band: High Above Upper Bollinger Band	Neutral	 High above upper bollinger band(14,2). Average volume(5) is above 100,000.
Donchian Channels: High Above Upper Donchian Channels	Long	High crossed above the upper Donchian Channel(14,4)
RSI: Short Term RSI 50 Bullish Crossover	Long	1. RSI(20) crossed above 50 within the last 1 day and RSI(20) 1 day ago below 50 for the last 5 days. 2. Volume above average volume(125). 3. Average volume(5) is above 100,000.
Volume: Volume Spike	Long	 Volume is more than 500% above average volume(10). Volume above 200000. Close price above 0.10
Williams %R: Bearish Williams %R	Short	 Williams %R(26) between 0 and -20. Average volume(5) is above 100,000.



MEDIA PRIMA BERHAD (4502.MY)

MEDIA

Price updated at 19 Apr 2023 16:59

Last: 0.405	Change: -0.010	Volume: 7,373
Last: 0.403	Change (%): -2.41	Range: 0.400 - 0.420

TA Scanner Results based on historical data up to 19 Apr 2023

TA Scanner Results based on historical data up to 19 Apr 2023			
Condition	Signal	Explanation	
Bollinger Band: High Above Upper Bollinger Band	Neutral	 High above upper bollinger band(14,2). Average volume(5) is above 100,000. 	
DM: Bullish Directional Movement	Long	-DI(14) crossed below +DI(14)	
Donchian Channels: High Above Upper Donchian Channels	Long	High crossed above the upper Donchian Channel (14,4)	
MA: Bullish Price Crossover	Long	 Close price crossed above MA(40) within the last 1 day. Previous day close price is below the MA(10) for the last 5 days 	
MACD: Bullish MACD Crossover	Long	1. MACD(12,26) diff line crossed above the MACD(12,26) signal line. 2. MACD Histogram(12,26) is above 0.	
Parabolic SAR: Bearish Parabolic SAR Reversal	Neutral	 Parabolic SAR 1 day ago above close price 1 day ago for the last 5 days. Parabolic SAR below close price 	
RSI: Short Term RSI 50 Bullish Crossover	Long	1. RSI(20) crossed above 50 within the last 1 day and RSI(20) 1 day ago below 50 for the last 5 days. 2. Volume above average volume(125). 3. Average volume(5) is above 100,000.	

Disclaimer: The information on this page is provided as a service to readers. It does not constitute financial advice and/or any investment recommendations. Past performance is not indicative of future results. We assume no liability for damages resulting from or arising out of the use of such information. It would be best if you did your own research to make your personal investment decisions wisely or consult a licenced investment advisor.





SALUTICA BERHAD (0183.MY)

SALUTE

Price updated at 19 Apr 2023 16:59

Volume: **651,053** Change: -0.490 Last: **1.160** Range: 1.160 - 1.680 Change (%): **-29.70**

TA Scanner Results based on historical data up to 19 Apr 2023

Condition	Signal	Explanation
Accumulation Distribution: Bullish Accumulation Distribution	Long	Accumulation distribution increasing for the last 7 days
Bollinger Band: High Above Upper Bollinger Band	Neutral	 High above upper bollinger band(14,2). Average volume(5) is above 100,000.
MACD: Overbought	Short	 MACD Histogram(12,26,9) reached a new 6 month high. MACD Histogram(12,26,9) has been above 0 for the last 3 weeks.
Price: Consecutive Days Gains	Long	 Close price has been increasing over the last 5 days. Average volume(5) above 100,000.
Price: New 52 Week High	Long	 Stock reach a new 52 week high. Average volume(30) is above 50000.
RSI: RSI Overbought	Short	 RSI(20) is above 80. RSI(20) is increasing for the last 3 days. Stock has more than 75 days of historical data.
Volume: 10 Days large value Buy Up trade	Long	1. 150K value Buy Up greater than Sell Down by 20% for 10 days. 2. 50K-100K value Buy Up greater than Sell Down by 20% for 10 days. 3. Average volume(10) is above 1000000
Volume: Consecutive Days Of Increasing Average Volume	Long	Average Volume(20) has been increasing over the last 2 weeks. Average volume(20) is above 100000
Williams %R: Bearish Williams %R	Short	1. Williams %R(26) between 0 and -20. 2. Average volume(5) is above 100,000.



WCE HOLDINGS BERHAD (3565.MY)

WCEHB

Price updated at 19 Apr 2023 16:50

llact II 4.35	Change: -0.010	Volume: 19,518
	Change (%): -2.25	Range: 0.430 - 0.445

TA Scanner Results based on historical data up to 19 Apr 2023

Condition	Signal	Explanation
Candlestick: Bullish Engulfing	Long	Bullish: Engulfing
Volume: 10 Days large value Buy Up trade	Long	1. 150K value Buy Up greater than Sell Down by 20% for 10 days. 2. 50K-100K value Buy Up greater than Sell Down by 20% for 10 days. 3. Average volume(10) is above 1000000
Volume: 5 Days large value Buy Up trade	Long	1. 150K value Buy Up greater than Sell Down by 20% for 5 days. 2. 50K-100K value Buy Up greater than Sell Down by 20% for 5 days. 3. Average volume(10) is above 1000000
Volume: Consecutive Days Of Increasing Average Volume	Long	Average Volume(20) has been increasing over the last 2 weeks. Average volume(20) is above 100000
Williams %R: Bearish Williams %R	Short	1. Williams %R(26) between 0 and -20. 2. Average volume(5) is above 100,000.

Disclaimer: The information on this page is provided as a service to readers. It does not constitute financial advice and/or any investment recommendations. Past performance is not indicative of future results. We assume no liability for damages resulting from or arising out of the use of such information. It would be best if you did your own research to make your personal investment decisions wisely or consult a licenced investment advisor.

MENANG CORPORATION (M) BERHAD (1694.MY)

MENANG

Price updated at 19 Apr 2023 16:58

Last: 0.700	Change: +0.030	Volume: 11,829
Last: U.7UU	Change (%): +4.48	Range: 0.630 - 0.705

TA Scanner Results based on historical data up to 19 Apr 2023

Condition	Signal	Explanation
Bollinger Band: High Above Upper Bollinger Band	Neutral	 High above upper bollinger band(14,2). Average volume(5) is above 100,000.
Candlestick: Bearish Harami	Short	Bearish: Harami
Donchian Channels: High Above Upper Donchian Channels	Long	High crossed above the upper Donchian Channel(14,4)
MACD: Bullish MACD Crossover	Long	1. MACD(12,26) diff line crossed above the MACD(12,26) signal line. 2. MACD Histogram(12,26) is above 0.
Parabolic SAR: Bearish Parabolic SAR Reversal	Neutral	 Parabolic SAR 1 day ago above close price 1 day ago for the last 5 days. Parabolic SAR below close price
Price: New 52 Week High	Long	 Stock reach a new 52 week high. Average volume(30) is above 50000.
Volume: Consecutive Days Of Increasing Average Volume	Long	 Average Volume(20) has been increasing over the last 2 weeks. Average volume(20) is above 100000
Williams %R: Bearish Williams %R	Short	 Williams %R(26) between 0 and -20. Average volume(5) is above 100,000.



PUC BERHAD (0007.MY)

PUC

Price updated at 19 Apr 2023 16:59

Last: 0.030	Change: -0.005	Volume: 9,021
Last: 0.030	Change (%): -14.29	Range: 0.030 - 0.035

TA Scanner Results based on historical data up to 19 Apr 2023

Condition	Signal	Explanation
Bollinger Band: Bullish Long Term Volatility Breakout and Trending	Long	 Close price above upper bollinger band(33,1). Volume above average volume(50). Average volume(50) is above 300,000.
Bollinger Band: Bullish Short Term Volatility Breakout and Trending	Long	 Close price above upper bollinger band(33,1). Volume above average volume(10). Average volume(10) is above 300,000.
Bollinger Band: High Above Upper Bollinger Band	Neutral	 High above upper bollinger band(14,2). Average volume(5) is above 100,000.
Donchian Channels: High Above Upper Donchian Channels	Long	High crossed above the upper Donchian Channel(14,4)
RSI: Short Term RSI 50 Bullish Crossover	Long	1. RSI(20) crossed above 50 within the last 1 day and RSI(20) 1 day ago below 50 for the last 5 days. 2. Volume above average volume(125). 3. Average volume(5) is above 100,000.

SIME DARBY PLANTATION BERHAD (5285.MY)

SIMEPLT

Price updated at 19 Apr 2023 16:56

Last: 4.300	Change: -0.010	Volume: 23,408
Last: 4.300	Change (%): -0.23	Range: 4.280 - 4.350

TA Scanner Results based on historical data up to 19 Apr 2023

Condition	Signal	Explanation
Bollinger Band: High Above Upper Bollinger Band	Neutral	 High above upper bollinger band(14,2). Average volume(5) is above 100,000.
Candlestick: Bullish Engulfing	Long	Bullish: Engulfing
DM: Bullish Directional Movement	Long	-DI(14) crossed below +DI(14)
Donchian Channels: High Above Upper Donchian Channels	Long	High crossed above the upper Donchian Channel(14,4)
MA: Short Term Bullish Moving Average Crossover	Long	MA(10) crossed above MA(15) within the last 1 day.

MALAYSIAN REITS' OUTLOOK STILL BRIGHT **ON HEALTHY ECONOMIC** GROWTH - RHB RESEARCH

According to RHB Research, the outlook remains bright for real estate investment trusts (REITs) with retail and industrial assets, supported by healthy domestic economic growth and rising number of tourists. The management teams of retail REITs had generally guided for improved mid-single-digit rental reversion rates. This is following the strong retail sales momentum in the past year, and the industrial segment should continue to remain stable, due to favourable supply-demand dynamics.

The luxury tax, proposed during the re-tabled 2023 Budget, is expected to be rolled out in the second half of 2023 (2H23). Details were still sparse, but the government was working with industry players to minimise any negative impact of the proposed tax.

THURSDAY APR 20 2023 Invest | 23

The REITs under its coverage, KLCCP Stapled and Pavilion REIT, will be most affected because of their higher-end target market. That said, the net impact should be minimal as retail spending will be supported by the increasing number of tourists this year.

Meanwhile the outlook for industrial REITs remained bright from high demand and acquisition opportunities, but it remained cautious on the office segment. Challenges remained particularly in the office segment which had seen lower occupancy rates from a mismatch in supply and demand.

The retail segment should be boosted by an increasing number of international tourists. However the long-term prospects remain cognisant due to the incoming supply of new malls. The research house maintains Neutral call on the sector as valuations are fair at present.

TECHNICAL CONSUMER GOODS MARKET IN ASIA-PACIFIC REMAINS STABLE IN 2023 - GFK

According to German market research company GfK's head of market intelligence of APAC Mukund Tripathi, the outlook for the Asia-Pacific market for technical consumer goods (TCG) was expected to remain stable for 2023 due to value seeking consumers despite inflationary pressures and rising costs.

India and Southeast Asian markets, particularly Malaysia, Indonesia, and Vietnam, continue to demonstrate opportunities with stronger growth, continuing the momentum from loosening lockdown restrictions.

Additionally, overall sales of TCG are declining across most regions except for emerging Asia recording year-on-year growth for five consecutive quarters. TCG involving sales of photo products grew alongside the tourism recovery due to the reduction in travel restrictions, especially in Singapore at 33.1% and Malaysia (32.8%).

The gaming industry was also expected to accelerate hardware expenditure and growth in 2023, with Southeast Asia experiencing a high growth rate of 51% in 2021 and 12% in 2022 compared to other regions in Asia-Pacific. Online channels for information technology (IT) products and office equipment contributed to growing TCG sales.

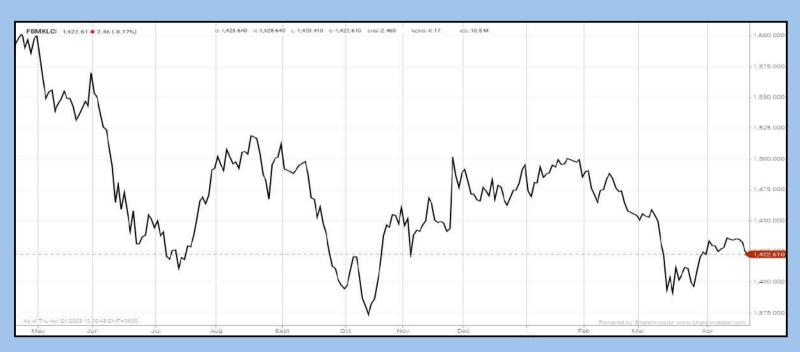
Meanwhile, sustainability in the TCG sector was a key trend where consumers' monetary concerns influenced buying attitudes. However, brands and manufacturers need to also consider inventory management and pricing pressure to face challenges in 2023. Brands also needed agility in production cycles and innovation in products and marketing to achieve a competitive advantage, which will lead to the conception of smart devices and premium product offerings.

Tourism recovery post-pandemic, the decrease in transportation and shipping costs, and the opening of the Chinese economy will enable growth with product innovation and differentiation that yield higher profits.

Note From Publisher: Bursa Malaysia will be closed on Friday April 21 and Monday April 24 in conjunction with Hari Raya Aidil Fitri. We wish all our Muslim readers Selamat Hari Raya. And all Malaysians Happy Holidays. Stay safe from Covid 19 infections. Safe travels.

EYE ON THE MARKETS

On Wednesday (19Apr), the Ringgit closed at 4.4370 against the USD and 3.3205 to the Sing Dollar. On Monday (17Apr), the FBM KLCI opened at 1427.89. As at Thursday (20Apr) 9:00am, the FBM KLCI is up 0.75 points for the week at 1428.64. Over in US, the overnight Dow Jones Industrial Average closed down 79.62 points (-0.23%) to 33,897.01 whilst the NASDAQ gained 3.81 points (+0.03%) to 12,157.23.



KLCI 1 Year Chart

Invest |25

Over 5 trading days



- ShareInvestor WebPro (www.shareinvestor.com/my)
- Price > Stock Prices
 Select Market: NASDAQ / NYSE / IDX / SET / HKEX / SGX (One bourse at a time)
 select Stocks Tab

- 4. select Ranking Top Gainers or Top Losers (Over 5 Trading Days)
 5. Mouse over Column Layout > select Edit Customs > select Name > select Last Done Price > select 5 Days Change > select 52 Weeks High > select 52 Weeks Low > Mouse Over Column Layout > select Custom

NΑ	SDA	O (I	USD)	
	CUL	·	,	

Top Gainers					
Name	Last Done	Change Over 5 Days	52 Weeks High	52 Weeks Low	
FIRST CITIZENS BANCSHARES INC NRTH	1,063.400	+86.750	1,016.655	505.840	
PROMETHEUS BIOSCIENCES INC	193.985	+81.735	193.980	21.500	
MERCADOLIBRE INC	1,308.290	+52.250	1,329.490	600.685	
MADRIGAL PHARMACEUTICALS INC	293.190	+51.660	315.450	57.153	
BOOKING HOLDINGS INC	2,676.280	+129.030	2,677.180	1,616.850	

Top Losers				
Name	Last Done	Change Over 5 Days	52 Weeks High	52 Weeks Low
ASML HOLDING NV EURO.09 NY REGISTRY SHS 2012	623.600	-31.060	698.590	363.150
ATRION CORP	608.000	-36.390	738.660	534.990
HINGHAM INSTITUTION FOR SAVINGS	198.360	-29.240	347.760	202.350
CDW CORP	165.120	-22.970	215.000	147.910
MESA LABORATORIES INC	167.630	-16.720	249.940	114.205

NYSE (USD)

Top damers					
Name	Last Done	Change Over 5 Days	52 Weeks High	52 Weeks Low	
BERKSHIRE HATHAWAY INC	494,947.980	+4,187.980	526,900.000	393,012.250	
NVR INC	5,861.130	+270.910	5,844.560	3,576.010	
CHIPOTLE MEXICAN GRILL	1,805.000	+87.110	1,809.660	1,196.280	
METTLER-TOLEDO INTERNATIONAL INC	1,598.990	+65.550	1,615.970	1,065.550	
WHITE MOUNTAINS INSURANCE GROUP	1,470.280	+59.550	1,560.210	1,030.380	

Top Losers				
Name	Last Done	Change Over 5 Days	52 Weeks High	52 Weeks Low
TEXAS PACIFIC LAND CORPORATION	1,577.560	-158.340	2,739.000	1,250.010
HUMANA INC	492.900	-39.150	571.300	410.870
ELEVANCE HEALTH INC	457.330	-35.660	549.520	440.020
UNITEDHEALTH GROUP INC	486.200	-34.990	558.100	436.510
PUBLIC STORAGE	289.130	-24.020	421.760	270.130

IDX (Rupiah)

10p Gainers					
Last Done	Change Over 5 Days	52 Weeks High	52 Weeks Low		
3,640.000	+620.000	5,900.000	2,310.000		
4,900.000	+550.000	6,125.000	3,600.000		
2,450.000	+350.000	3,490.000	1,285.000		
5,375.000	+300.000	6,450.000	5,050.000		
7,575.000	+300.000	11,800.000	6,625.000		
	3,640.000 4,900.000 2,450.000 5,375.000	Change Over 5 Days 3,640.000 +620.000 4,900.000 +550.000 2,450.000 +350.000 5,375.000 +300.000	Last Done Change Over 5 Days 52 Weeks High 3,640.000 +620.000 5,900.000 4,900.000 +550.000 6,125.000 2,450.000 +350.000 3,490.000 5,375.000 +300.000 6,450.000		

Top Losers				
Name	Last Done	Change Over 5 Days	52 Weeks High	52 Weeks Low
INDO TAMBANGRAYA MEGAH TBK	32,250.000	-3,125.000	45,650.000	26,300.000
UNITED TRACTORS	30,500.000	-750.000	36,200.000	23,600.000
ADIRA DINAMIKA MULTI FINANCE TBK	9,925.000	-700.000	10,850.000	7,900.000
DIAN SWASTATIKA SENTOSA TBK	34,000.000	-500.000	46,000.000	27,500.000
SINGARAJA PUTRA TBK	1,750.000	-420.000	2,600.000	188.000

SET (Thai Baht)

lop Gainers				
Name	Last Done	Change Over 5 Days	52 Weeks High	52 Weeks Low
DELTA	972.000	+22.000	1,154.000	287.000
ВН	243.000	+9.000	248.000	158.500
ALUCON	191.500	+2.500	220.000	171.000
тті	27.250	+2.450	53.000	23.300
CPALL	64.000	+2.250	73.750	52.750

TOP LOSEIS				
Name	Last Done	Change Over 5 Days	52 Weeks High	52 Weeks Low
BE8	49.250	-7.500	69.750	38.750
INSURE	149.000	-7.500	700.000	39.250
SCC	309.000	-7.000	382.000	307.000
BBIK	101.500	-6.500	143.500	56.000
SCB	100.500	-5.000	121.500	88.000

HKEX (HKD)

Top Gainers					
Name	Last Done	Change Over 5 Days	52 Weeks High	52 Weeks Low	
ORIENT OVERSEAS INT	169.200	+15.500	284.800	112.000	
ASYMCHEM LABORATORIES (TIANJIN) CO	107.300	+7.000	161.857	80.350	
BYD COMPANY LIMITED	229.600	+7.000	333.000	161.700	
TRIP COM GROUP LTD	294.000	+6.800	321.800	152.100	
STAR CM HOLDINGS LIMITED	110.500	+6.200	120.100	32.550	

lop Losers				
Name	Last Done	Change Over 5 Days	52 Weeks High	52 Weeks Low
ANTA SPORTS PRODUCTS	99.450	-12.750	125.300	67.850
ANGELALIGN TECHNOLOGY INC	107.300	-11.400	184.800	64.550
DPC DASH LTD	54.000	-9.600	65.300	45.100
3D MEDICINES INC	67.750	-9.450	84.250	27.700
JD.COM INC	144.200	-8.800	286.000	138.900

SGX (SGD)

Top Gainers				
Name	Last Done	Change Over 5 Days	52 Weeks High	52 Weeks Low
JARDINE C&C	33.320	+0.770	36.850	25.450
DBS	32.950	+0.630	35.855	29.009
JMH USD	49.150	+0.360	59.480	42.600
KEPPEL CORP	6.190	+0.340	6.240	4.136
VENTURE	17.570	+0.290	18.750	15.710

Top Losers				
Name	Last Done	Change Over 5 Days	52 Weeks High	52 Weeks Low
DIGILIFE TECH	2.300	-0.560	2.880	1.100
SHANGRI-LA HKD	7.380	-0.370	8.400	4.300
SOUTHERNALLIANCE	0.685	-0.275	0.980	0.350
NIO inc. USD OV	9.210	-0.180	25.350	8.030
PLATOCAPITAL	1.600	-0.090	2.100	0.690

Disclaimer: The information on this page is provided as a service to readers. It does not constitute financial advice and/or any investment recommendations. Past performance is not indicative of future results. We assume no liability for damages resulting from or arising out of the use of such information. It would be best if you did your own research to make your personal investment decisions wisely or consult a licenced investment advisor.

DISPUTE RESOLUTION -**BOARDROOM OR** COURTROOM



Devanesan Evanson

Chief Executive Officer, Minority **Shareholders Watch** Group

board is entrusted with the role of ensuring that a company's business and affairs are managed under its direction and oversight. It is responsible for periodically reviewing and approving the company's overall strategies and significant policies. At the same time, board members should discharge their powers in a fiduciary capacity and act in the best interest of the company and its shareholders.

However, there are times when dissenting views are overruled by dominant directors/controlling shareholders to the detriment of minority shareholders' interest. Shutting down debate in the boardroom does not resolve conflicts. Instead, the conflicts seep through the cracks, destroying relationships from within. Then, the differences in opinion and disagreements

escalate into tussles between the boards and shareholder-directors. With rival camps of directors (and sometimes shareholders) jostling for control of the company, drastic actions like removal of directors, filing of legal suits and suspension of directors take place.

BOARDROOM OR COURTROOM

When embroiled in a dispute, directors and shareholders face the decision of whether to resolve the issue through the boardroom or the courtroom. Each option has its advantages and disadvantages, and the decision on which path to take will depend on the specific circumstances of the case. There are now many alternatives to litigation that can pre-empt lawsuits, resolve longstanding disputes, and even produce win-win solutions to bitter fights that would otherwise leave both sides damaged. Resolving disputes through the boardroom is the preferable alternative.

This approach can be particularly advantageous where the parties are keen in maintaining their business relationships. In this scenario, the parties involved work together to find a mutually acceptable solution that can preserve the ongoing relationships necessary for the success of the company. Doing so has its advantages.

First, the parties involved in the dispute can maintain control over the outcome and work together to find a mutually agreeable and acceptable solution.

Second, negotiations within a boardroom keep things confidential and safeguard a company's reputation and business interests.

Third, it helps to preserve relationships and avoids the acrimony and hostility that can result from litigation. Long-term business relationships can be as valuable to a company as long-term personal relationships to peoples' lives.



Lastly, negotiation and mediation are less costly and are easier to execute compared to the expensive and long-drawn-out litigation process.

Power imbalance, bias or conflict of interest may exist on the board if certain domineering directors or shareholders dominate discussions and outcomes. This can undermine the integrity of decision-making and further strain the already strained relationships. If the dispute involves legal claims, breach of conduct or issues that cannot be resolved in the boardroom, it may be necessary to take the matter to court. Shareholders have legal rights and remedies available under corporate law especially the Companies Act 2016. They may need to pursue these options to protect their interests. Such legal action provides a definitive resolution of the dispute and may establish legal precedents that can be useful in future disputes.

ANOTHER PERSPECTIVE

Directors and managers dread protracted litigation as it can damage relationships, tarnish reputations, and cost enormous sums of money, time, and effort. That said, tussles between boards and shareholders can be seen from both positive and negative perspectives. The bright side is that it is evidence of shareholder activism, where shareholders exercise their legal right to have the directors of their choice on the board. Such shareholder activism should be encouraged and supported in a mature capital market, provided that such activism is in the best interest of the company. The downside is that, almost always, the board and management are distracted due to the tussle and ensuing legal actions.

Most companies can ill afford to be engulfed in time-consuming tussles and litigation. With protracted legal battles and ensuing legal actions, most boards and management are distracted, and the company's business and performance suffers.

Minority shareholders, when making their investment decision, must consider the possible deterioration in the company's performance and the distraction caused by any tussle (legal or otherwise). If minority shareholders believe that the group of activist shareholders (who are trying to nominate their representatives to the board or determine some other course of action) have the good intention of bringing about longterm shareholders value enhancement, then minority shareholders should support their action.

At the end of the day, investors are well advised to steer clear of risky companies in the first place. For risk averse investors, it is about erring on the side of caution.

Lim Cian Yai Manager, Corporate Monitoring

This article appeared in the The Observer, a weekly newsletter published by The Minority Shareholders Watch Group (MSWG) and reproduced here with their permission. Do follow MSWG's Twitter account at @MSWGMalaysia and share your thought on their tweets from time to time.





DEFINITION: Insider Activity shows the trades made by substantial shareholders or directors of the company. Purchases by the directors and company share buyback may indicate the share price is undervalued and brings confidence to the price trend of the share price.



Notice Period is 09 April – 15 April 2023

ShareInvestor WebPro > Fundamental > Insider Trades > click Search tab > Select Bursa > click Stock name > scroll up and leave at <Select Counter> Type Date Range for Announcement Date > click Search

Notice Period is 09 April	– 15 April 20	023			
Effective Change Date	Stock Name	Buyer/ Seller Name [Classification]	Bought / (Sold) ['000]	No. of S After Trac	de ['000]
			Total	Total	% Held
11 APR 2023 - 12 APR 2023	3A	MR TEO KWEE HOCK [SSH]	108	45,338	9.271
10 APR 2023 - 10 APR 2023	AEON	EMPLOYEES PROVIDENT FUND BOARD [SSH]	185	155,932	11.106
07 APR 2023 - 07 APR 2023	AEON	EMPLOYEES PROVIDENT FUND BOARD [SSH]	1,167	155,747	11.093
06 APR 2023 - 06 APR 2023	AEON	EMPLOYEES PROVIDENT FUND BOARD [SSH]	327	154,580	11.01
05 APR 2023 - 05 APR 2023	AEON	EMPLOYEES PROVIDENT FUND BOARD [SSH]	-39	154,253	10.987
11 APR 2023 - 11 APR 2023	AIRPORT	EMPLOYEES PROVIDENT FUND BOARD [SSH]	53	250,669	15.108
07 APR 2023 - 07 APR 2023	AIRPORT	EMPLOYEES PROVIDENT FUND BOARD [SSH]	-340	250,616	15.105
11 APR 2023 - 11 APR 2023	ALLIANZ	EMPLOYEES PROVIDENT FUND BOARD [SSH]	-23	13,142	7.384
10 APR 2023 - 10 APR 2023	ALLIANZ	EMPLOYEES PROVIDENT FUND BOARD [SSH]	-21	13,165	7.397
13 APR 2023 - 13 APR 2023	ANCOMNY	MR CHAN THYE SENG [DIR/CEO]	-60	11021	1.18
10 APR 2023 - 12 APR 2023	ANCOMNY	DATO' SIEW KA WEI [DIR/CEO]	11	200432	21.464
10 APR 2023 - 12 APR 2023	ANCOMNY	DATO' SIEW KA WEI [SSH]	11	200432	21.464
06 APR 2023 - 07 APR 2023	ANCOMNY	MR LEE CHEUN WEI [DIR/CEO]	150	67,040	7.179
06 APR 2023 - 07 APR 2023	ANCOMNY	MR LEE CHEUN WEI [SSH]	150	67,040	7.179
05 APR 2023 - 07 APR 2023	ANCOMNY	DATO' SIEW KA WEI [DIR/CEO]	19	200,421	21.462
05 APR 2023 - 07 APR 2023	ANCOMNY	DATO' SIEW KA WEI [SSH]	19	200,421	21.462
10 APR 2023 - 12 APR 2023	ASDION	MILLION SAINT CONSULTANCY SDN BHD [SSH]	-7,201	75,775	17.518
05 APR 2023 - 07 APR 2023	ASDION	MILLION SAINT CONSULTANCY SDN BHD [SSH]	-4,309	82,976	19.183
14 APR 2023 - 14 APR 2023	ASTINO	ASTINO BERHAD [SSH]	390	2,911	0.58989
11 APR 2023 - 11 APR 2023	AXIATA	EMPLOYEES PROVIDENT FUND BOARD [SSH]	2,116	1,548,536	16.871
10 APR 2023 - 10 APR 2023	AXIATA	EMPLOYEES PROVIDENT FUND BOARD [SSH]	214	1,546,420	16.847
07 APR 2023 - 07 APR 2023	AXIATA	EMPLOYEES PROVIDENT FUND BOARD [SSH]	596	1,546,206	16.845
09 MAR 2023 - 09 MAR 2023	AXIATA	DR SHRIDHIR SARIPUTTA HANSA WIJAYASURIYA [DIR/CEO]	290	1,554	0.017
09 MAR 2023 - 09 MAR 2023	AXIATA	MR VIVEK SOOD [DIR/CEO]	290	1,206	0.013
06 APR 2023 - 06 APR 2023	AXIATA	EMPLOYEES PROVIDENT FUND BOARD [SSH]	-2,684	1,545,610	16.839
05 APR 2023 - 05 APR 2023	AXIATA	EMPLOYEES PROVIDENT FUND BOARD [SSH]	-1,500	1,548,294	16.868
12 APR 2023 - 12 APR 2023	AXREIT	KUMPULAN WANG PERSARAAN (DIPERBADANKAN) [SSH]	62	182,047	10.456
12 APR 2023 - 12 APR 2023	AXREIT	LEMBAGA TABUNG HAJI [SSH]	46	87,582	5.03
11 APR 2023 - 11 APR 2023	BAUTO	PRUDENTIAL PLC [SSH]	-150	74,365	6.373
10 APR 2023 - 10 APR 2023	BAUTO	EMPLOYEES PROVIDENT FUND BOARD [SSH]	370	130,821	11.211
10 APR 2023 - 10 APR 2023	BAUTO	PRUDENTIAL PLC [SSH]	-170	74,515	6.386
07 APR 2023 - 07 APR 2023	BAUTO	EMPLOYEES PROVIDENT FUND BOARD [SSH]	375	130,451	11.18
		EMPLOYEES PROVIDENT FUND BOARD [SSH]			
06 APR 2023 - 06 APR 2023	BAUTO		374	130,075	11.147
05 APR 2023 - 05 APR 2023	BAUTO	EMPLOYEES PROVIDENT FUND BOARD [SSH]	-228	129,701	11.123
10 APR 2023 - 10 APR 2023	BIMB	EMPLOYEES PROVIDENT FUND BOARD [SSH]	1,881	358,254	15.965
07 APR 2023 - 07 APR 2023	BIMB	EMPLOYEES PROVIDENT FUND BOARD [SSH]	2,552	356,373	15.881
06 APR 2023 - 07 APR 2023	BOILERM	MR ADRIAN CHAIR YONG HUANG [DIR/CEO]	50	505	0.098
12 APR 2023 - 12 APR 2023	BSL- CORP-WB	MISS LOH MAY ANN [DIR/CEO]	-175	650	0.09
12 APR 2023 - 13 APR 2023	BSTEAD	LEMBAGA TABUNG ANGKATAN TENTERA [SSH]	3,903	1,527,068	75.337
10 APR 2023 - 11 APR 2023	BSTEAD	LEMBAGA TABUNG ANGKATAN TENTERA [SSH]	7,060	1,523,165	75.144
06 APR 2023 - 07 APR 2023	BSTEAD	LEMBAGA TABUNG ANGKATAN TENTERA [SSH]	1,499	1,516,104	74.796
29 MAR 2023 - 30 MAR 2023	BSTEAD	LEMBAGA TABUNG ANGKATAN TENTERA [SSH]	952	1,501,017	74.052
27 MAR 2023 - 28 MAR 2023	BSTEAD	LEMBAGA TABUNG ANGKATAN TENTERA [SSH]	986	1,496,226	73.815
23 MAR 2023 - 24 MAR 2023	BSTEAD	LEMBAGA TABUNG ANGKATAN TENTERA [SSH]	19	1,486,807	73.351
12 APR 2023 - 12 APR 2023	CAB	MR LOO CHOO GEE [DIR/CEO]	-3,000	6,576	0.938
12 APR 2023 - 12 APR 2023	CAREPLS	MADAM NG SHU SI [SSH]	475	123,212	21.313
12 APR 2023 - 12 APR 2023	CAREPLS	MR LIM KWEE SHYAN [DIR/CEO]	354	123,794	21.414
12 APR 2023 - 12 APR 2023	CAREPLS	MR LIM KWEE SHYAN [SSH]	354	123,794	21.414
06 APR 2023 - 06 APR 2023	CAREPLS	MADAM NG SHU SI [SSH]	100	122,737	21.231
06 APR 2023 - 06 APR 2023	CAREPLS	MR LIM KWEE SHYAN [DIR/CEO]	100	122,965	21.271
06 APR 2023 - 06 APR 2023	CAREPLS	MR LIM KWEE SHYAN [SSH]	100	122,965	21.271
11 APR 2023 - 11 APR 2023	CDB	EMPLOYEES PROVIDENT FUND BOARD [SSH]	-766	1,173,518	10.003
10 APR 2023 - 10 APR 2023	CDB	EMPLOYEES PROVIDENT FUND BOARD [SSH]	-296	1,174,284	10.01
07 APR 2023 - 07 APR 2023	CDB	EMPLOYEES PROVIDENT FUND BOARD [SSH]	-1,592	1,174,580	10.012
06 APR 2023 - 06 APR 2023	CGB	MR CHEW HIAN TAT [DIR/CEO]	100	40,740	27.95
06 APR 2023 - 06 APR 2023	CGB	MR CHEW HIAN TAT [SSH]	100	40,740	27.95
11 APR 2023 - 11 APR 2023	CHGP	DATIN LEE TEOH KEE [SSH]	-250	36,124	7.023
11 APR 2023 - 11 APR 2023	CHGP	CHIN HIN GROUP BERHAD [SSH]	920	307,492	59.778
11 APR 2023 - 11 APR 2023	CHGP	DATUK SERI CHIAU BENG TEIK [DIR/CEO]	920	307,492	59.778
11 APR 2023 - 11 APR 2023	CHGP	DATUK SERI CHIAU BENG TEIK [DIR/CEO]	920	307,492	59.778
11 APR 2023 - 11 APR 2023	CHGP	DIVINE INVENTIONS SDN BHD [SSH]	920	307,492	59.778
11 APR 2023 - 11 APR 2023	CHGP	MR CHIAU HAW CHOON [DIR/CEO]	920	307,492	59.778
11 APR 2023 - 11 APR 2023	CHGP	MR CHIAU HAW CHOON [SSH]	920	307,492	59.778
11 APR 2023 - 11 APR 2023	CHGP	PP CHIN HIN REALTY SDN BHD [SSH]	920	307,492	59.778
10 APR 2023 - 10 APR 2023	СННВ	MR CHUA HEE BOON [DIR/CEO]	100	351	0.118

10.48PR 2022 - 10.48PR 2022 CIMMIN DATINE SEGI CHANU BENG TIKE P (BISH) 1.459 1.058(0.27) 5.955 10.48PR 2022 - 17.48PR 2022 CIMMIN DATINE SEGI CHANU BENG TIKE P (BISH) 1.459 1.459 1.058(0.27) 5.955 10.48PR 2022 - 17.48PR 2022 CIMMIN DATINE SEGI CHANU BENG TIKE P (BISH) 1.459 1.459 1.459 1.457 1.457 10.48PR 2022 - 1.458PR 2022 CIMMIN DATINE SEGI CHANU BENG TIKE P (BISH) 315 1.457.71 3.47 10.48PR 2022 - 1.458PR 2022 CIMMIN DEPARTMENT OF CONTROL SEGI 42	Effective Change Date	Stock Name	Buyer/ Seller Name [Classification]	Bought / (Sold) ['000]	No. of Shares After Trade ['000]		
10.4PR 2023 - 12.4PR 2022				Total	Total	% Held	
11 APR 2023 - 11 APR 2022	10 APR 2023 - 12 APR 2023	CHINHIN	DATUK SERI CHIAU BENG TEIK JP [DIR/CEO]	1,439	1,038,023	58.665	
17 APR 2023 - OT APR 2023 CMB	10 APR 2023 - 12 APR 2023	CHINHIN	DATUK SERI CHIAU BENG TEIK JP [SSH]	1,439	1,038,023	58.665	
Column	11 APR 2023 - 11 APR 2023	CIMB	EMPLOYEES PROVIDENT FUND BOARD [SSH]	384	1,437,104	13.47	
The Price of Comment C	07 APR 2023 - 07 APR 2023	CIMB	EMPLOYEES PROVIDENT FUND BOARD [SSH]	315	1,436,721	13.47	
TO APP 2023 - 10 APP 2023	06 APR 2023 - 06 APR 2023	CIMB	KUMPULAN WANG PERSARAAN (DIPERBADANKAN) [SSH]	151	712,323	6.68	
Column C	07 APR 2023 - 07 APR 2023	CNOUHUA	MR CHIN KUAN HAOK @ CHEN KOH FOOK [SSH]	422	88,688	13.277	
CO MAR 2023 - 20 MAR 2023 DATAPPP TAN SRI MUNIAMAND RIMAL OPAT BIN ARDOLLAN (SSN) -18,518 00,475 12,044 00 MAR 2023 DATAPPP WIDAD BUSINSESS ROULEYS IN BID (SSN) -18,518 00,475 13,044 11,047 12,024 11,047 12,047 11,047 12,047 11,047 12,047 11,047 12,047 11,047 12,047 11,047 12,047 11,047 12,047 11,047 12,047 11,047 12,047 11,047 12,047 12,047 12,047 11,047 12,047 1	10 APR 2023 - 10 APR 2023	CTOS	WASATCH ADVISORS LP [SSH]	24	122,778	5.315	
03 MAR 2023 - 28 MAR 2023 DATAPP WARDAH COMMUNICATION SON BHO [SSH] -18,518 90,475 12,044 13,047 13,047 14,047	05 APR 2023 - 05 APR 2023		WASATCH ADVISORS LP [SSH]	2,344	122,753	5.314	
GAMAR 2023 - 28 MAR 2023 DOHAPMON MINAD BUSINESS GROUP SON BHO [SSH] -18.518 0.0.755 1.3 DATA 11 APR 2022 - 11 APR 2022 DOHAPMON JAANG GROUP SON BHO [SSH] -7.152 22.727 22.737 70 11 APR 2022 - 11 APR 2022 DOHAPMON JAHOR CORPORATION [SSH] -7.152 27.712 27.712 28.68613 7.74 14 APR 2022 - 14 APR 2023 DUAGG AVIOLATION SCILL [TOT ISSH] -6.250 436.813 7.74 14 APR 2022 - 14 APR 2023 DUAGG AVIOLATION SCILL [TOT ISSH] -6.250 436.813 7.74 14 APR 2022 - 14 APR 2023 DUAGG AVIOLATION SCILL [TOT ISSH] -6.250 436.813 7.74 14 APR 2022 - 14 APR 2023 DUAGG AVIOLATION SCILL [TOT ISSH] -6.250 436.813 7.74 15 APR 2022 - 10 APR 2023 DUAGG CATAMUTANA SON BHO [SSH] -6.250 436.813 7.74 16 APR 2022 - 10 APR 2023 DUAGG CATAMUTANA SON BHO [SSH] -6.250 436.813 7.74 17 APR 2022 - 10 APR 2023 DUAGG CATAMUTANA SON BHO [SSH] -7.06 -7.06 -7.06 -7.06 17 APR 2022 - 10 APR 2023 DUAGG CATAMUTANA SON BHO [SSH] -7.07 -7.07 -7.07 -7.07 18 APR 2022 - 10 APR 2023 DUAGG CATAMUTANA SON BHO [SSH] -7.07 -7.07 -7.07 -7.07 19 APR 2022 - 10 APR 2023 DUAGG CATAMUTANA SON BHO EMPLOYES -7.09 -7.07 -7	03 MAR 2023 - 28 MAR 2023	DATAPRP	TAN SRI MUHAMMAD IKMAL OPAT BIN ABDULLAH [SSH]	-18,518	90,475	13.044	
11 APR 2023 - 11 APR 2023 DBHO						13.044	
AMBIENT SOR BHOL) SSHI 7-7152 272.712 8.14						13.044	
14 APR 2023 - 14 APR 2023	11 APR 2023 - 11 APR 2023	DBHD		-7,152	228,747	70	
14 APR 2023 - 14 APR 2023	11 APR 2023 - 11 APR 2023	DBHD	JOHOR CORPORATION [SSH]	-7,152	272,712	83.44	
14 APR 2023 - 14 APR 2023	14 APR 2023 - 14 APR 2023	DIALOG	AU HOLDINGS (L) LTD [SSH]	6,250	436,813	7.74	
13 APR 2023 - 10 APR 2023 DIALOG KUMPULAN WANG PERSARAAN (DIPERBADANKAN) ISSNI 205 552.515 9.79	14 APR 2023 - 14 APR 2023	DIALOG	AZAM UTAMA SDN. BHD. [SSH]	6,250	436,813	7.74	
10 APR 2023 - 10 APR 2023 DLADY CTIGROUP NOMINES FITEMPATAN) SON BHD EMPLOY: 4 7,067 11.043 10.657 11.043 11.043 11.045 11.04	14 APR 2023 - 14 APR 2023	DIALOG	KEATEE (L) FOUNDATION [SSH]	6,250	436,813	7.74	
		DIALOG	, ,,,,,,,,,,,,,,,,,,,,,,,,,,,,,,,,,,,,,		552,515	9.79	
PROVIDENTIFUND BOARD [SSH]	10 APR 2023 - 10 APR 2023	DLADY	CITIGROUP NOMINEES (TEMPATAN) SDN BHD EMPLOY- EESPROVIDENTFUND BOARD [SSH]	-4	7,067	11.043	
12 APR 2023 - 12 APR 2023 ECOFIRS DATO TIONG KWING HEE [DIR/CEO] -1,030 89,442 7,409 12 APR 2023 - 10 APR 2023 ECOFIRS DATO TIONG KWING HEE [SSH] -1,030 89,442 7,409 16 APR 2023 - 10 APR 2023 EDGENTA URUSHARTA JAMAAH SDN BHD [SSH] -1,030 89,442 7,409 16 APR 2023 - 12 APR 2023 ELKOESA MR TEOH HOCK CHAI (STH) -250 188,660 41,485 11 APR 2023 - 12 APR 2023 ELKOESA MR TEOH HOCK CHAI (STH) -250 188,660 41,485 10 APR 2023 - 07 APR 2023 ELKOESA MR TEOH HOCK (AHAI (STH) HOCK CHAI [SSH] -160 188,430 41,485 10 APR 2023 - 10 APR 2023 ELKOESA MR TEOH HOCK (AHAI (STH) HOCK CHAI [SSH] -160 188,430 41,485 10 APR 2023 - 10 APR 2023 ELKOESA MR TEOH HOCK (AHAI (STH) HOCK CHAI [STH] -160 -188,430 41,485 10 APR 2023 - 10 APR 2023 ELKOESA MR TEOH HOCK (AHAI (STH) HOCK CHAI [STH] -160 -160 -160 -160 -160 -160 10 APR 2023 - 10 APR 2023 ELKOESA MR TEOH HOCK (AHAI (STH) HOCK CHAI [STH] -160 -16	06 APR 2023 - 06 APR 2023	DLADY		-0.8	7,071	11.049	
12 APR 2023 - 12 APR 2023 ECOFIRS DATO TIONG KWING HEE [SSH] 1.030 89,442 7.400 60 APR 2023 EDENTA URUSHARTA JAMACH SON BHO [SSH] 600 43,313 5,81 11 APR 2023 - 12 APR 2023 ELKDESA MR TECH HOCK CHAI [GTEW HOCK CHAI [SSH] 250 188,680 41,485 60 APR 2023 ELKDESA MR TECH HOCK CHAI [GTEW HOCK CHAI [SSH] 250 188,680 41,485 60 APR 2023 - 10 APR 2023 ELKDESA MR TECH HOCK CHAI [GTEW HOCK CHAI [SSH] 180 188,430 41,485 60 APR 2023 - 10 APR 2023 ELKDESA MR TECH HOCK CHAI [GTEW HOCK CHAI [SSH] 180 188,430 41,435 61 APR 2023 - 10 APR 2023 ELKDESA MR TECH HOCK CHAI [GTEW HOCK CHAI [SSH] 180 188,430 41,435 61 APR 2023 - 10 APR 2023 ELKDESA MR TECH HOCK CHAI [GTEW HOCK CHAI [SSH] 180 188,430 41,435 61 APR 2023 - 10 APR 2023 ERN EMPLOYEES PROVIDENT FUND BOARD [SSH] 3 47,033 12,823 61 APR 2023 - 10 APR 2023 F8N EMPLOYEES PROVIDENT FUND BOARD [SSH] 0.9 47,034 12,822 61 APR 2023 - 10 APR 2023 F8N EMPLOYEES PROVIDENT FUND BOARD [SSH] 2 47,033 12,823 61 APR 2023 F8N EMPLOYEES PROVIDENT FUND BOARD [SSH] 2 47,031 12,823 61 APR 2023 - 10 APR 2023 F8B EMPLOYEES PROVIDENT FUND BOARD [SSH] 2 47,031 12,823 61 APR 2023 - 10 APR 2023 F8B EMPLOYEES PROVIDENT FUND BOARD [SSH] 2 118,131 6,367 63 APR 2023 - 10 APR 2023 FFB EMPLOYEES PROVIDENT FUND BOARD [SSH] 2 18,143 6,367 6 APR 2023 - 10 APR 2023 FFB EMPLOYEES PROVIDENT FUND BOARD [SSH] 2 6 118,291 6,366 11 APR 2023 - 10 APR 2023 FFB EMPLOYEES PROVIDENT FUND BOARD [SSH] 2 6 118,291 6,366 11 APR 2023 - 10 APR 2023 FFF EMPLOYEES PROVIDENT FUND BOARD [SSH] 5 5 9,804 8,85 6 5 9,804 8,85 6 5 9,804 8,85 6 5 9,804 8,85 6 5 9,804 8,85 6 5 9,804 8,85 6 5 9,804 8,85 6 5 9,804 8,85 6 5 9,804 8,85 6 5 9,804 8,804 8,804 8,804 8,804 8,804 8,804 8,804 8,804 8,804 8,804 8,804 8,804 8,804 8,804 8,804 8,804 8,804	07 APR 2023 - 07 APR 2023	DPHARMA	EMPLOYEES PROVIDENT FUND BOARD [SSH]	-154	101,483	10.657	
DECEMBER CONTRICT	12 APR 2023 - 12 APR 2023	ECOFIRS	DATO' TIONG KWING HEE [DIR/CEO]	-1,030	89,442	7.409	
11 APR 2023 - 12 APR 2023	12 APR 2023 - 12 APR 2023	ECOFIRS	DATO' TIONG KWING HEE [SSH]	-1,030	89,442	7.409	
11 APR 2023 - 12 APR 2023 ELKDESA MR TEOH HOCK @ HOCK CHAI [DIR/CEO] 250 188,680 41.481	06 APR 2023 - 06 APR 2023	EDGENTA	URUSHARTA JAMAAH SDN BHD [SSH]	600	48,313	5.81	
06 APR 2023 - 07 APR 2023	11 APR 2023 - 12 APR 2023	ELKDESA	MR TEOH HOCK CHAI @ TEW HOCK CHAI [SSH]	250	188,680	41.485	
06 APR 2023 - O7 APR 2023 ELKDESA MR TEOH HOCK @ HOCK CHAI [DIR/CEO] 180 188,430 41.43 10 APR 2023 - 10 APR 2023 ENGKAH MR CHUA IT CHIT [DIR/CEO] 49 463 0.392 11 APR 2023 - 11 APR 2023 ENM EMPLOYEES PROVIDENT FUND BOARD [SSH] 3 47.038 12.282 10 APR 2023 - 10 APR 2023 F8N EMPLOYEES PROVIDENT FUND BOARD [SSH] 2 47.031 12.282 05 APR 2023 - 07 APR 2023 F8N EMPLOYEES PROVIDENT FUND BOARD [SSH] 2 47.031 12.282 05 APR 2023 - 07 APR 2023 F8N EMPLOYEES PROVIDENT FUND BOARD [SSH] 20 47.031 12.282 11 APR 2023 - 07 APR 2023 FFB EMPLOYEES PROVIDENT FUND BOARD [SSH] 490 118,903 6.388 07 APR 2023 - 07 APR 2023 FFB EMPLOYEES PROVIDENT FUND BOARD [SSH] 12 118,413 6.372 11 APR 2023 - 17 APR 2023 FFB EMPLOYEES PROVIDENT FUND BOARD [SSH] 150 58,804 8.85 10 APR 2023 - 10 APR 2023 FITTERS MR HO JIEN SHIUNG [SSH] 150 58,804 8.85	11 APR 2023 - 12 APR 2023	ELKDESA	MR TEOH HOCK @ HOCK CHAI [DIR/CEO]	250	188,680	41.485	
10 APR 2023 - 10 APR 2023 ENGKAH MR CHUA IT CHIT [DIR/CEO] 49 463 0.392 11 APR 2023 - 11 APR 2023 F&N EMPLOYEES PROVIDENT FUND BOARD [SSH] 3 47,038 12.825 10 APR 2023 - 10 APR 2023 F&N EMPLOYEES PROVIDENT FUND BOARD [SSH] 0.9 47,034 12.825 10 APR 2023 - 05 APR 2023 F&N EMPLOYEES PROVIDENT FUND BOARD [SSH] 0.9 47,034 12.825 10 APR 2023 - 05 APR 2023 F&N EMPLOYEES PROVIDENT FUND BOARD [SSH] 20 47,031 12.823 11 APR 2023 - 11 APR 2023 F&B EMPLOYEES PROVIDENT FUND BOARD [SSH] 20 47,031 12.823 11 APR 2023 - 11 APR 2023 F&B EMPLOYEES PROVIDENT FUND BOARD [SSH] 490 118,903 6.398 07 APR 2023 - 07 APR 2023 F&B EMPLOYEES PROVIDENT FUND BOARD [SSH] 122 118,413 6.372 11 APR 2023 - 10 APR 2023 F&B EMPLOYEES PROVIDENT FUND BOARD [SSH] 266 118,291 6.366 11 APR 2023 - 10 APR 2023 F&B EMPLOYEES PROVIDENT FUND BOARD [SSH] 266 118,291 6.366 11 APR 2023 - 10 APR 2023 FITTERS MR HO JIEN SHILUNG [SSH] 1,500 59,804 8.855 07 APR 2023 - 10 APR 2023 FITTERS MR HO JIEN SHILUNG [SSH] 1,500 59,804 8.855 07 APR 2023 - 07 APR 2023 GAMUDA EMPLOYEES PROVIDENT FUND BOARD [EPF BOARD) [SSH] 150 391,337 14.74 10 APR 2023 - 07 APR 2023 GAMUDA EMPLOYEES PROVIDENT FUND BOARD [EPF BOARD) [SSH] 150 391,377 14.73 10 APR 2023 - 05 APR 2023 GAMUDA EMPLOYEES PROVIDENT FUND BOARD [EPF BOARD) [SSH] 177 391,879 14.74 11 APR 2023 - 11 APR 2023 GAMUDA EMPLOYEES PROVIDENT FUND BOARD [EPF BOARD) [SSH] 177 391,879 14.74 11 APR 2023 - 11 APR 2023 GAMUDA EMPLOYEES PROVIDENT FUND BOARD [EPF BOARD) [SSH] 177 391,879 14.74 11 APR 2023 - 11 APR 2023 GAMUDA EMPLOYEES PROVIDENT FUND BOARD [EPF BOARD) [SSH] 177 391,879 14.74 11 APR 2023 - 11 APR 2023 GAP MR LEE POH HIN [SSH] 200 34,161 10.652 11 APR 2023 - 11 APR 2023 GAP PERCETAKAN SANWA INDUSTRIES SON BHD [SSH] 717 391,879 14.74 11 APR 2023 - 11	06 APR 2023 - 07 APR 2023	ELKDESA	MR TEOH HOCK CHAI @ TEW HOCK CHAI [SSH]		188,430	41.43	
11 APR 2023 - 11 APR 2023	06 APR 2023 - 07 APR 2023		MR TEOH HOCK @ HOCK CHAI [DIR/CEO]		188,430	41.43	
10 APR 2023 - 10 APR 2023	10 APR 2023 - 10 APR 2023	ENGKAH	MR CHUA IT CHIT [DIR/CEO]	49	463	0.392	
07 APR 2023 - 07 APR 2023 F8N EMPLOYEES PROVIDENT FUND BOARD [SSH] 2 47,033 12,823 05 APR 2023 - 05 APR 2023 F8N EMPLOYEES PROVIDENT FUND BOARD [SSH] 20 47,031 12,823 11 APR 2023 - 11 APR 2023 FFB EMPLOYEES PROVIDENT FUND BOARD [SSH] 490 118,903 6,398 07 APR 2023 - 07 APR 2023 FFB EMPLOYEES PROVIDENT FUND BOARD [SSH] 122 118,413 6,372 16 APR 2023 - 10 APR 2023 FITTERS MR HO JIEN SHIUNG [SSH] 266 118,291 6,365 10 APR 2023 - 11 APR 2023 FITTERS MR HO JIEN SHIUNG [SSH] 15,050 59,804 9,836 07 APR 2023 - 07 APR 2023 FITTERS MR HO JIEN SHIUNG [SSH] 12,000 44,754 7,361 10 APR 2023 - 07 APR 2023 GTRTERS MR HO JIEN SHIUNG [SSH] 150 391,937 14,74 07 APR 2023 - 07 APR 2023 GAMUDA EMPLOYEES PROVIDENT FUND BOARD (EPF BOARD) [SSH] 150 391,877 14,73 06 APR 2023 - 07 APR 2023 GAMUDA EMPLOYEES PROVIDENT FUND BOARD (EPF BOARD) [SSH] 14 391,893 14,74						12.825	
05 APR 2023 - 05 APR 2023 F&N EMPLOYEES PROVIDENT FUND BOARD [SSH] 20 47,031 12,823 11 APR 2023 - 11 APR 2023 FFB EMPLOYEES PROVIDENT FUND BOARD [SSH] 490 118,903 6,398 07 APR 2023 - 07 APR 2023 FFB EMPLOYEES PROVIDENT FUND BOARD [SSH] 122 118,413 6,372 10 APR 2023 - 10 APR 2023 FIFTERS MR HOJ JIEN SHILUNG [SSH] 266 118,291 6,366 11 APR 2023 - 11 APR 2023 FITTERS MR HOJ JIEN SHILUNG [SSH] 15,050 59,804 9,836 10 APR 2023 - 10 APR 2023 FITTERS MR HOJ JIEN SHILUNG [SSH] 12,000 44,754 7,361 10 APR 2023 - 10 APR 2023 GAMUDA EMPLOYEES PROVIDENT FUND BOARD (EPF BOARD) [SSH] 10 391,387 14,74 07 APR 2023 - 07 APR 2023 GAMUDA EMPLOYEES PROVIDENT FUND BOARD (EPF BOARD) [SSH] 14 391,897 14,74 05 APR 2023 - 06 APR 2023 GAMUDA EMPLOYEES PROVIDENT FUND BOARD (EPF BOARD) [SSH] 14 391,893 14,74 11 APR 2023 - 11 APR 2023 GAAP MR LEE POH HIN [SSH] 20 36,337 <t< td=""><td></td><td></td><td></td><td></td><td></td><td></td></t<>							
11 APR 2023 - 11 APR 2023					7		
07 APR 2023 - 07 APR 2023 FFB EMPLOYEES PROVIDENT FUND BOARD [SSH] 122 118,413 6.372 06 APR 2023 - 06 APR 2023 FFB EMPLOYEES PROVIDENT FUND BOARD [SSH] 266 118,291 6.366 11 APR 2023 - 11 APR 2023 FITTERS MR HO JIEN SHIUNG [SSH] -6,000 53,804 8.85 10 APR 2023 - 10 APR 2023 FITTERS MR HO JIEN SHIUNG [SSH] 15,050 59,804 9.836 07 APR 2023 - 07 APR 2023 FITTERS MR HO JIEN SHIUNG [SSH] 12,000 44,754 7.361 10 APR 2023 - 10 APR 2023 GAMUDA EMPLOYEES PROVIDENT FUND BOARD (EPF BOARD) [SSH] 150 391,937 14.74 07 APR 2023 - 07 APR 2023 GAMUDA EMPLOYEES PROVIDENT FUND BOARD (EPF BOARD) [SSH] 106 391,787 14.73 06 APR 2023 - 05 APR 2023 GAMUDA EMPLOYEES PROVIDENT FUND BOARD (EPF BOARD) [SSH] 117 391,879 14.74 11 APR 2023 - 11 APR 2023 GCAP MR LEE POH HIN [SSH] 200 36,337 11.33 11 APR 2023 - 11 APR 2023 GCAP PERCETAKAN SANWA INDUSTRIES SDN BHD [SSH] 200 17,000							
06 APR 2023 - 06 APR 2023 FFB EMPLOYEES PROVIDENT FUND BOARD [SSH] 266 118,291 6.366 11 APR 2023 - 11 APR 2023 FITTERS MR HO JIEN SHIUNG [SSH] -6.000 53,804 8.85 10 APR 2023 - 10 APR 2023 FITTERS MR HO JIEN SHIUNG [SSH] 15,050 59,804 9.836 07 APR 2023 - 07 APR 2023 FITTERS MR HO JIEN SHIUNG [SSH] 12,000 44,754 7.361 10 APR 2023 - 10 APR 2023 GAMUDA EMPLOYEES PROVIDENT FUND BOARD (EPF BOARD) [SSH] 150 391,937 14.74 07 APR 2023 - 07 APR 2023 GAMUDA EMPLOYEES PROVIDENT FUND BOARD (EPF BOARD) [SSH] 140 391,893 14.74 06 APR 2023 - 05 APR 2023 GAMUDA EMPLOYEES PROVIDENT FUND BOARD (EPF BOARD) [SSH] 14 391,893 14.74 11 APR 2023 - 15 APR 2023 GCAP MR LEE POH HIN [SSH] 200 34,161 10.65 11 APR 2023 - 11 APR 2023 GCAP MR LEE YEL LONG [SSH] 200 34,161 10.63 11 APR 2023 - 11 APR 2023 GREENYB MR THAM FOO CHOON [ISKH] 20 17,000 5.301							
11 APR 2023 - 11 APR 2023 FITTERS MR HO JIEN SHIUNG [SSH] -6,000 53,804 8.85 10 APR 2023 - 10 APR 2023 FITTERS MR HO JIEN SHIUNG [SSH] 15,050 59,804 9.836 10 APR 2023 - 07 APR 2023 FITTERS MR HO JIEN SHIUNG [SSH] 12,000 44,754 7.361 10 APR 2023 - 10 APR 2023 GAMUDA EMPLOYEES PROVIDENT FUND BOARD (EPF BOARD) [SSH] 150 391,937 14,74 10 APR 2023 - 07 APR 2023 GAMUDA EMPLOYEES PROVIDENT FUND BOARD (EPF BOARD) [SSH] -106 391,787 14,73 10 APR 2023 - 06 APR 2023 GAMUDA EMPLOYEES PROVIDENT FUND BOARD (EPF BOARD) [SSH] 14 391,893 14,74 10 S APR 2023 - 05 APR 2023 GAMUDA EMPLOYEES PROVIDENT FUND BOARD (EPF BOARD) [SSH] 177 391,879 14,74 11 APR 2023 - 11 APR 2023 GCAP MR LEE POH HIN [SSH] 200 36,337 11,33 11 APR 2023 - 11 APR 2023 GCAP MR LEE YEE LONG [SSH] 200 34,161 10,652 11 APR 2023 - 11 APR 2023 GCAP PERCETAKAN SANWA INDUSTRIES SDN BHD [SSH] 200 17,000 5301 11 APR 2023 - 11 APR 2023 GREENYB MR THAM FOO CHOON [DIR/CEO] -3,000 268,949 49,596 10 APR 2023 - 10 APR 2023 GUH DATUK SERI KENNETH H'NG BAK TEE [DIR/CEO] 347 4,446 1.581 10 APR 2023 - 10 APR 2023 GUH TAN SRI DATO' SERI H'NG BOK SAN [SSH] 133 750 19,267 24 MAR 2023 - 24 MAR 2023 HANDAL ENCIK YAMANI HAFEZ BIN MUSA [SSH] 715 52,398 19,64 24 MAR 2023 - 24 MAR 2023 HANDAL SEAOFFSHORE CAPITAL SDN BHD [SSH] 715 52,398 19,64 24 MAR 2023 - 24 MAR 2023 HANDAL SEAOFFSHORE CAPITAL SDN BHD [SSH] 715 52,398 19,64 24 MAR 2023 - 24 MAR 2023 HANDAL SEAOFFSHORE CAPITAL SDN BHD [SSH] 715 52,398 19,64 24 MAR 2023 - 24 MAR 2023 HANDAL SEAOFFSHORE CAPITAL SDN BHD [SSH] 715 52,398 19,64 24 MAR 2023 - 24 MAR 2023 HANDAL SEAOFFSHORE CAPITAL SDN BHD [SSH] 715 52,398 19,64 24 MAR 2023 - 24 MAR 2023 HANDAL SEAOFFSHORE CAPITAL SDN BHD [SSH] 715 52,398 19,64 24 MAR 2023 - 24 MAR 2023 HANDAL SEAOFFSHORE PRODUCTI							
10 APR 2023 - 10 APR 2023 FITTERS MR HO JIEN SHIUNG [SSH] 15,050 59,804 9,360 7 APR 2023 - 07 APR 2023 FITTERS MR HO JIEN SHIUNG [SSH] 12,000 44,754 7,361 10 APR 2023 - 10 APR 2023 GAMUDA EMPLOYEES PROVIDENT FUND BOARD (EPF BOARD) [SSH] 150 391,937 14,74 7,361 10 APR 2023 - 07 APR 2023 GAMUDA EMPLOYEES PROVIDENT FUND BOARD (EPF BOARD) [SSH] -106 391,787 14,73 14,73 14,73 14,74 14,73 14,73 14,74 14,73 14,74 15,47 14,73 14,74 15,47 14,74							
07 APR 2023 - 07 APR 2023 FITTERS MR HO JIEN SHIUNG [SSH] 12,000 44,754 7.361 10 APR 2023 - 10 APR 2023 GAMUDA EMPLOYEES PROVIDENT FUND BOARD (EPF BOARD) [SSH] 150 391,937 14.74 07 APR 2023 - 07 APR 2023 GAMUDA EMPLOYEES PROVIDENT FUND BOARD (EPF BOARD) [SSH] -106 391,787 14.73 06 APR 2023 - 05 APR 2023 GAMUDA EMPLOYEES PROVIDENT FUND BOARD (EPF BOARD) [SSH] 14 391,893 14.74 11 APR 2023 - 05 APR 2023 GAMUDA EMPLOYEES PROVIDENT FUND BOARD (EPF BOARD) [SSH] 177 391,879 14.74 11 APR 2023 - 11 APR 2023 GCAP MR LEE POH HIN [SSH] 200 36,337 11.33 11 APR 2023 - 11 APR 2023 GCAP MR LEE YEE LONG [SSH] 200 34,161 10.652 11 APR 2023 - 11 APR 2023 GCAP PERCETAKAN SANWA INDUSTRIES SDN BHD [SSH] 200 17,000 5.301 11 APR 2023 - 11 APR 2023 GREENYB MR THAM FOO CHOON [SIN] -3,000 268,949 49.596 11 APR 2023 - 10 APR 2023 GUH DATUK SERI KENNETH H'NG BOK SAN [SSH] 133 750 <td></td> <td></td> <td></td> <td></td> <td></td> <td></td>							
10 APR 2023 - 10 APR 2023							
07 APR 2023 - 07 APR 2023 GAMUDA EMPLOYEES PROVIDENT FUND BOARD (EPF BOARD) [SSH] -106 391,787 14.73 06 APR 2023 - 06 APR 2023 GAMUDA EMPLOYEES PROVIDENT FUND BOARD (EPF BOARD) [SSH] 14 391,893 14.74 05 APR 2023 - 05 APR 2023 GAMUDA EMPLOYEES PROVIDENT FUND BOARD (EPF BOARD) [SSH] 177 391,879 14.74 11 APR 2023 - 11 APR 2023 GCAP MR LEE POH HIN [SSH] 200 36,337 11.33 11 APR 2023 - 11 APR 2023 GCAP MR LEE YEL LONG [SSH] 200 34,161 10.652 11 APR 2023 - 11 APR 2023 GCAP PERCETAKAN SANWA INDUSTRIES SDN BHD [SSH] 200 17,000 5.301 11 APR 2023 - 11 APR 2023 GREENYB MR THAM FOO CHOON [DIR/CEO] -3,000 268,949 49.596 11 APR 2023 - 11 APR 2023 GREENYB MR THAM FOO CHOON [SSH] -3,000 268,949 49.596 10 APR 2023 - 10 APR 2023 GUH DATUK SERI KENNETH H'NG BOK SAN [SSH] 33 750 19.267 10 APR 2023 - 10 APR 2023 GUH TAN SRI DATO' SERI H'NG BOK SAN [SSH] 133 750 <							
06 APR 2023 - 06 APR 2023 GAMUDA EMPLOYEES PROVIDENT FUND BOARD (EPF BOARD) [SSH] 14 391,893 14.74 05 APR 2023 - 05 APR 2023 GAMUDA EMPLOYEES PROVIDENT FUND BOARD (EPF BOARD) [SSH] 177 391,879 14.74 11 APR 2023 - 11 APR 2023 GCAP MR LEE POH HIN [SSH] 200 36,337 11.33 11 APR 2023 - 11 APR 2023 GCAP MR LEE YEE LONG [SSH] 200 34,161 10.652 11 APR 2023 - 11 APR 2023 GCAP PERCETAKAN SANWA INDUSTRIES SDN BHD [SSH] 200 17,000 5.301 11 APR 2023 - 11 APR 2023 GREENYB MR THAM FOO CHOON [DIR/CEO] -3,000 268,949 49.596 11 APR 2023 - 11 APR 2023 GUH DATUK SERI KENNETH HING BAK TEE [DIR/CEO] 347 4,446 1.581 10 APR 2023 - 10 APR 2023 GUH TAN SRI DATO' SERI HING BOK SAN [SSH] 133 750 19.267 10 APR 2023 - 10 APR 2023 GUH TAN SRI DATO' SERI HING BOK SAN [DIR/CEO] 347 54,186 19.267 24 MAR 2023 - 24 MAR 2023 HANDAL ENCIK YAMANI HAFEZ BIN MUSA [SSH] 715 52,398 <							
05 APR 2023 - 05 APR 2023 GAMUDA EMPLOYEES PROVIDENT FUND BOARD (EPF BOARD) [SSH] 177 391,879 14.74 11 APR 2023 - 11 APR 2023 GCAP MR LEE POH HIN [SSH] 200 36,337 11.33 11 APR 2023 - 11 APR 2023 GCAP MR LEE YEE LONG [SSH] 200 34,161 10.652 11 APR 2023 - 11 APR 2023 GCAP PERCETAKAN SANWA INDUSTRIES SDN BHD [SSH] 200 17,000 5.301 11 APR 2023 - 11 APR 2023 GREENYB MR THAM FOO CHOON [DIR/CEO] -3,000 268,949 49.596 11 APR 2023 - 11 APR 2023 GREENYB MR THAM FOO CHOON [SSH] -3,000 268,949 49.596 10 APR 2023 - 10 APR 2023 GUH DATUK SERI KENNETH H'NG BAK TEE [DIR/CEO] 347 4.446 1.581 10 APR 2023 - 10 APR 2023 GUH TAN SRI DATO' SERI H'NG BOK SAN [SSH] 133 750 19.267 24 MAR 2023 - 10 APR 2023 GUH TAN SRI DATO' SERI H'NG BOK SAN [DIR/CEO] 347 54,186 19.267 24 MAR 2023 - 24 MAR 2023 HANDAL ENCIK YAMANI HAFEZ BIN MUSA [SSH] 715 52,398 19.64 24 MAR 2023 - 24 MAR 2023 HANDAL SEAOFFSHORE CAPITAL SDN							
11 APR 2023 - 11 APR 2023 GCAP MR LEE POH HIN [SSH] 200 36,337 11.33 11 APR 2023 - 11 APR 2023 GCAP MR LEE YEE LONG [SSH] 200 34,161 10.652 11 APR 2023 - 11 APR 2023 GCAP PERCETAKAN SANWA INDUSTRIES SDN BHD [SSH] 200 17,000 5.301 11 APR 2023 - 11 APR 2023 GREENYB MR THAM FOO CHOON [DIR/CEO] -3,000 268,949 49.596 11 APR 2023 - 11 APR 2023 GREENYB MR THAM FOO CHOON [SSH] -3,000 268,949 49.596 10 APR 2023 - 10 APR 2023 GUH DATUK SERI KENNETH H'NG BAK TEE [DIR/CEO] 347 4,446 1.581 10 APR 2023 - 10 APR 2023 GUH TAN SRI DATO' SERI H'NG BOK SAN [SSH] 133 750 19.267 10 APR 2023 - 10 APR 2023 GUH TAN SRI DATO' SERI H'NG BOK SAN [DIR/CEO] 347 54,186 19.267 24 MAR 2023 - 24 MAR 2023 HANDAL ENCIK YAMANI HAFEZ BIN MUSA [SSH] 715 52,398 19.64 24 MAR 2023 - 24 MAR 2023 HANDAL SEAOFFSHORE CAPITAL SDN BHD [SSH] 715 52,398 19.64 24 MAR 2023 - 24 MAR 2023 HANDAL SEAOFFSHORE CAPITAL SDN BHD [SSH] 715 52,398 19.64 24 MAR 2023 - 24 MAR 2023 HANDAL SEAOFFSHORE CAPITAL SDN BHD [SSH] 715 52,398 19.64 10 APR 2023 - 11 APR 2023 HEKTAR HEKTAR BLACK SDN BHD [SSH] 715 52,398 19.64 10 APR 2023 - 11 APR 2023 HEVEA MISS YOONG LI YEN [DIR/CEO] -285 185,301 32.747 10 APR 2023 - 11 APR 2023 HEVEA MR YOONG LI YEN [DIR/CEO] -285 186,628 32.981 10 APR 2023 - 11 APR 2023 HEVEA MR YOONG HAU CHUN [SSH] -285 186,628 32.981							
11 APR 2023 - 11 APR 2023 GCAP MR LEE YEE LONG [SSH] 200 34,161 10.652 11 APR 2023 - 11 APR 2023 GCAP PERCETAKAN SANWA INDUSTRIES SDN BHD [SSH] 200 17,000 5.301 11 APR 2023 - 11 APR 2023 GREENYB MR THAM FOO CHOON [DIR/CEO] -3,000 268,949 49.596 11 APR 2023 - 11 APR 2023 GREENYB MR THAM FOO CHOON [SSH] -3,000 268,949 49.596 11 APR 2023 - 10 APR 2023 GUH DATUK SERI KENNETH H'NG BAK TEE [DIR/CEO] 347 4,446 1.581 10 APR 2023 - 10 APR 2023 GUH TAN SRI DATO' SERI H'NG BOK SAN [SSH] 133 750 19.267 10 APR 2023 - 10 APR 2023 GUH TAN SRI DATO' SERI H'NG BOK SAN [DIR/CEO] 347 54,186 19.267 10 APR 2023 - 10 APR 2023 HANDAL ENCIK YAMANI HAFEZ BIN MUSA [SSH] 715 52,398 19.64 24 MAR 2023 - 24 MAR 2023 HANDAL MR SUNILDEEP SINGH DHALIWAL [SSH] 715 70,980 26.61 24 MAR 2023 - 24 MAR 2023 HANDAL SEAOFFSHORE CAPITAL SDN BHD [SSH] 715 52,398 19.64 24 MAR 2023 - 24 MAR 2023 HANDAL SEAOFFSHORE CAPITAL SDN BHD [SSH] 715 52,398 19.64 10 APR 2023 - 11 APR 2023 HEKTAR HEKTAR BLACK SDN BHD [SSH] 715 52,398 19.64 10 APR 2023 - 11 APR 2023 HEVEA MISS YOONG LI YEN [DIR/CEO] -285 185,301 32.747 10 APR 2023 - 11 APR 2023 HEVEA MR YOONG LI YEN [DIR/CEO] -285 186,628 32.981 10 APR 2023 - 11 APR 2023 HEVEA MR YOONG HAU CHUN [SSH] -285 186,628 32.981 10 APR 2023 - 11 APR 2023 HEVEA MR YOONG HAU CHUN [SSH] -285 186,628 32.981							
11 APR 2023 - 11 APR 2023 GCAP PERCETAKAN SANWA INDUSTRIES SDN BHD [SSH] 200 17,000 5.301 11 APR 2023 - 11 APR 2023 GREENYB MR THAM FOO CHOON [DIR/CEO] -3,000 268,949 49.596 11 APR 2023 - 11 APR 2023 GREENYB MR THAM FOO CHOON [SSH] -3,000 268,949 49.596 10 APR 2023 - 10 APR 2023 GUH DATUK SERI KENNETH H'NG BAK TEE [DIR/CEO] 347 4,446 1.581 10 APR 2023 - 10 APR 2023 GUH TAN SRI DATO' SERI H'NG BOK SAN [SSH] 133 750 19.267 10 APR 2023 - 10 APR 2023 GUH TAN SRI DATO' SERI H'NG BOK SAN [DIR/CEO] 347 54,186 19.267 24 MAR 2023 - 24 MAR 2023 HANDAL ENCIK YAMANI HAFEZ BIN MUSA [SSH] 715 52,398 19.64 24 MAR 2023 - 24 MAR 2023 HANDAL SEAOFFSHORE CAPITAL SDN BHD [SSH] 715 52,398 19.64 24 MAR 2023 - 24 MAR 2023 HANDAL SEAOFFSHORE EQUITIES SDN BHD [SSH] 715 52,398 19.64 24 MAR 2023 - 24 MAR 2023 HANDAL SEAOFFSHORE PRODUCTION SOLUTIONS SDN BHD [SSH] 715 52,398							
11 APR 2023 - 11 APR 2023 GREENYB MR THAM FOO CHOON [DIR/CEO] -3,000 268,949 49.596 11 APR 2023 - 11 APR 2023 GREENYB MR THAM FOO CHOON [SSH] -3,000 268,949 49.596 10 APR 2023 - 10 APR 2023 GUH DATUK SERI KENNETH H'NG BAK TEE [DIR/CEO] 347 4,446 1.581 10 APR 2023 - 10 APR 2023 GUH TAN SRI DATO' SERI H'NG BOK SAN [DIR/CEO] 347 54,186 19.267 10 APR 2023 - 10 APR 2023 GUH TAN SRI DATO' SERI H'NG BOK SAN [DIR/CEO] 347 54,186 19.267 24 MAR 2023 - 24 MAR 2023 HANDAL ENCIK YAMANI HAFEZ BIN MUSA [SSH] 715 52,398 19.64 24 MAR 2023 - 24 MAR 2023 HANDAL MR SUNILDEEP SINGH DHALIWAL [SSH] 715 70,980 26.61 24 MAR 2023 - 24 MAR 2023 HANDAL SEAOFFSHORE CAPITAL SDN BHD [SSH] 715 52,398 19.64 24 MAR 2023 - 24 MAR 2023 HANDAL SEAOFFSHORE EQUITIES SDN BHD [SSH] 715 52,398 19.64 24 MAR 2023 - 24 MAR 2023 HANDAL SEAOFFSHORE PRODUCTION SOLUTIONS SDN BHD [SSH] 715 52,398 19.64 10 APR 2023 - 11 APR 2023 HEKTAR							
11 APR 2023 - 11 APR 2023 GREENYB MR THAM FOO CHOON [SSH] -3,000 268,949 49,596 10 APR 2023 - 10 APR 2023 GUH DATUK SERI KENNETH H'NG BAK TEE [DIR/CEO] 347 4,446 1,581 10 APR 2023 - 10 APR 2023 GUH TAN SRI DATO' SERI H'NG BOK SAN [DIR/CEO] 347 54,186 19,267 24 MAR 2023 - 10 APR 2023 HANDAL ENCIK YAMANI HAFEZ BIN MUSA [SSH] 715 52,398 19,64 24 MAR 2023 - 24 MAR 2023 HANDAL MR SUNILDEEP SINGH DHALIWAL [SSH] 715 70,980 26,61 24 MAR 2023 - 24 MAR 2023 HANDAL SEAOFFSHORE CAPITAL SDN BHD [SSH] 715 52,398 19,64 24 MAR 2023 - 24 MAR 2023 HANDAL SEAOFFSHORE EQUITIES SDN BHD [SSH] 715 52,398 19,64 24 MAR 2023 - 24 MAR 2023 HANDAL SEAOFFSHORE PRODUCTION SOLUTIONS SDN BHD [SSH] 715 52,398 19,64 10 APR 2023 - 11 APR 2023 HEKTAR HEKTAR BLACK SDN BHD [SSH] 715 52,398 19,64 10 APR 2023 - 11 APR 2023 HEVEA MISS YOONG LI YEN [DIR/CEO] -285 185,301 32,747 10 APR 2023 - 11 APR 2023 HEVEA MISS YOONG LI							
10 APR 2023 - 10 APR 2023 GUH DATUK SERI KENNETH H'NG BAK TEE [DIR/CEO] 347 4.446 1.581 10 APR 2023 - 10 APR 2023 GUH TAN SRI DATO' SERI H'NG BOK SAN [SSH] 133 750 19.267 10 APR 2023 - 10 APR 2023 GUH TAN SRI DATO' SERI H'NG BOK SAN [DIR/CEO] 347 54,186 19.267 24 MAR 2023 - 24 MAR 2023 HANDAL ENCIK YAMANI HAFEZ BIN MUSA [SSH] 715 52,398 19.64 24 MAR 2023 - 24 MAR 2023 HANDAL MR SUNILDEEP SINGH DHALIWAL [SSH] 715 70,980 26.61 24 MAR 2023 - 24 MAR 2023 HANDAL SEAOFFSHORE CAPITAL SDN BHD [SSH] 715 52,398 19.64 24 MAR 2023 - 24 MAR 2023 HANDAL SEAOFFSHORE CAPITAL SDN BHD [SSH] 715 52,398 19.64 24 MAR 2023 - 24 MAR 2023 HANDAL SEAOFFSHORE EQUITIES SDN BHD [SSH] 715 52,398 19.64 10 APR 2023 - 24 MAR 2023 HEKTAR HEKTAR BLACK SDN BHD [SSH] -185 142,763 28.622 10 APR 2023 - 11 APR 2023 HEVEA MISS YOONG LI YEN [DIR/CEO] -285 185,301 32,747 10 APR 2023 - 11 APR 2023 HEVEA MR YOONG LI YEN [SSH] -285 186,628 32,981 10 APR 2023 - 11 APR 2023 HEVEA MR YOONG HAU CHUN [SSH] -285 186,628 32,981 10 APR 2023 - 11 APR 2023 HEVEA MR YOONG HAU CHUN [SSH] -285 186,628 32,981 10 APR 2023 - 11 APR 2023 HEVEA MR YOONG HAU CHUN [SSH] -285 186,628 32,981 10 APR 2023 - 11 APR 2023 HEVEA MR YOONG HAU CHUN [SSH] -285 186,628 32,981 10 APR 2023 - 11 APR 2023 HEVEA MR YOONG HAU CHUN [SSH] -285 186,628 32,981 10 APR 2023 - 11 APR 2023 HEVEA MR YOONG HAU CHUN [SSH] -285 186,628 32,981 10 APR 2023 - 11 APR 2023 HEVEA MR YOONG HAU CHUN [SSH] -285 186,628 32,981 10 APR 2023 - 11 APR 2023 HEVEA MR YOONG HAU CHUN [SSH] -285 186,628 32,981 10 APR 2023 - 11 APR 2023 HEVEA MR YOONG HAU CHUN [SSH] -285 186,628 32,981 10 APR 2023 - 11 APR 2023 HEVEA MR YOONG HAU CHUN [SSH] -285 186,628 32,981 10 APR 2023 - 11 APR 2023 HEVEA MR YOONG HAU CHUN [SSH] -285 186,628 32,981 10 APR 2023 - 11 APR 2023 HEVEA MR YOONG HAU CHUN [SSH] -285 186,628 32,981 10 APR 2023 - 11 APR 2023 HEVEA MR YOONG HAU CHUN [SSH] -285 186,628 32,981 10 APR 2023 - 11 APR 2023 HEVEA MR YOONG HAU CHUN [SSH] -285 186,628 32,981 10 APR 2023 - 11 APR 2023 HEVEA MR YOONG HAU CHUN [SSH] -285 186,6							
10 APR 2023 - 10 APR 2023 GUH TAN SRI DATO' SERI H'NG BOK SAN [SSH] 133 750 19.267 10 APR 2023 - 10 APR 2023 GUH TAN SRI DATO' SERI H'NG BOK SAN [DIR/CEO] 347 54,186 19.267 24 MAR 2023 - 24 MAR 2023 HANDAL ENCIK YAMANI HAFEZ BIN MUSA [SSH] 715 52,398 19.64 24 MAR 2023 - 24 MAR 2023 HANDAL MR SUNILDEEP SINGH DHALIWAL [SSH] 715 70,980 26.61 24 MAR 2023 - 24 MAR 2023 HANDAL SEAOFFSHORE CAPITAL SDN BHD [SSH] 715 52,398 19.64 24 MAR 2023 - 24 MAR 2023 HANDAL SEAOFFSHORE EQUITIES SDN BHD [SSH] 715 52,398 19.64 24 MAR 2023 - 24 MAR 2023 HANDAL SEAOFFSHORE PRODUCTION SOLUTIONS SDN BHD [SSH] 715 52,398 19.64 10 APR 2023 - 11 APR 2023 HEKTAR BLACK SDN BHD [SSH] -185 142,763 28.622 10 APR 2023 - 11 APR 2023 HEVEA MISS YOONG LI YEN [DIR/CEO] -285 185,301 32,747 10 APR 2023 - 11 APR 2023 HEVEA MR YOONG HAU CHUN [DIR/CEO] -285 186,628 32,981							
10 APR 2023 - 10 APR 2023 GUH TAN SRI DATO' SERI HNG BOK SAN [DIR/CEO] 347 54,186 19.267 24 MAR 2023 - 24 MAR 2023 HANDAL ENCIK YAMANI HAFEZ BIN MUSA [SSH] 715 52,398 19.64 24 MAR 2023 - 24 MAR 2023 HANDAL MR SUNILDEEP SINGH DHALIWAL [SSH] 715 70,980 26.61 24 MAR 2023 - 24 MAR 2023 HANDAL SEAOFFSHORE CAPITAL SDN BHD [SSH] 715 52,398 19.64 24 MAR 2023 - 24 MAR 2023 HANDAL SEAOFFSHORE EQUITIES SDN BHD [SSH] 715 52,398 19.64 24 MAR 2023 - 24 MAR 2023 HANDAL SEAOFFSHORE PRODUCTION SOLUTIONS SDN BHD [SSH] 715 52,398 19.64 10 APR 2023 - 11 APR 2023 HEKTAR HEKTAR BLACK SDN BHD [SSH] -185 142,763 28.622 10 APR 2023 - 11 APR 2023 HEVEA MISS YOONG LI YEN [SIN] -285 185,301 32,747 10 APR 2023 - 11 APR 2023 HEVEA MISS YOONG LI YEN [SSH] -285 186,628 32,981 10 APR 2023 - 11 APR 2023 HEVEA MR YOONG HAU CHUN [DIR/CEO] -285 186,628 32,981							
24 MAR 2023 - 24 MAR 2023 HANDAL ENCIK YAMANI HAFEZ BIN MUSA [SSH] 715 52,398 19.64 24 MAR 2023 - 24 MAR 2023 HANDAL MR SUNILDEEP SINGH DHALIWAL [SSH] 715 70,980 26.61 24 MAR 2023 - 24 MAR 2023 HANDAL SEAOFFSHORE CAPITAL SDN BHD [SSH] 715 52,398 19.64 24 MAR 2023 - 24 MAR 2023 HANDAL SEAOFFSHORE EQUITIES SDN BHD [SSH] 715 52,398 19.64 24 MAR 2023 - 24 MAR 2023 HANDAL SEAOFFSHORE PRODUCTION SOLUTIONS SDN BHD [SSH] 715 52,398 19.64 10 APR 2023 - 11 APR 2023 HEKTAR HEKTAR BLACK SDN BHD [SSH] -185 142,763 28.622 10 APR 2023 - 11 APR 2023 HEVEA MISS YOONG LI YEN [SIR/CEO] -285 185,301 32.747 10 APR 2023 - 11 APR 2023 HEVEA MISS YOONG LI YEN [SIR/CEO] -285 186,628 32.981 10 APR 2023 - 11 APR 2023 HEVEA MR YOONG HAU CHUN [SIR/CEO] -285 186,628 32.981 10 APR 2023 - 11 APR 2023 HEVEA MR YOONG HAU CHUN [SSH] -285 186,628 32.981						19.267	
24 MAR 2023 - 24 MAR 2023 HANDAL MR SUNILDEEP SINGH DHALIWAL [SSH] 715 70,980 26.61 24 MAR 2023 - 24 MAR 2023 HANDAL SEAOFFSHORE CAPITAL SDN BHD [SSH] 715 52,398 19.64 24 MAR 2023 - 24 MAR 2023 HANDAL SEAOFFSHORE EQUITIES SDN BHD [SSH] 715 52,398 19.64 24 MAR 2023 - 24 MAR 2023 HANDAL SEAOFFSHORE PRODUCTION SOLUTIONS SDN BHD [SSH] 715 52,398 19.64 10 APR 2023 - 11 APR 2023 HEKTAR HEKTAR BLACK SDN BHD [SSH] -185 142,763 28.622 10 APR 2023 - 11 APR 2023 HEVEA MISS YOONG LI YEN [DIR/CEO] -285 185,301 32.747 10 APR 2023 - 11 APR 2023 HEVEA MISS YOONG LI YEN [SSH] -285 186,628 32.981 10 APR 2023 - 11 APR 2023 HEVEA MR YOONG HAU CHUN [DIR/CEO] -285 186,628 32.981 10 APR 2023 - 11 APR 2023 HEVEA MR YOONG HAU CHUN [SSH] -285 186,628 32.981							
24 MAR 2023 - 24 MAR 2023 HANDAL SEAOFFSHORE CAPITAL SDN BHD [SSH] 715 52,398 19.64 24 MAR 2023 - 24 MAR 2023 HANDAL SEAOFFSHORE EQUITIES SDN BHD [SSH] 715 52,398 19.64 24 MAR 2023 - 24 MAR 2023 HANDAL SEAOFFSHORE PRODUCTION SOLUTIONS SDN BHD [SSH] 715 52,398 19.64 10 APR 2023 - 11 APR 2023 HEKTAR HEKTAR BLACK SDN BHD [SSH] -185 142,763 28.622 10 APR 2023 - 11 APR 2023 HEVEA MISS YOONG LI YEN [DIR/CEO] -285 185,301 32.747 10 APR 2023 - 11 APR 2023 HEVEA MR YOONG LI YEN [SSH] -285 186,628 32.981 10 APR 2023 - 11 APR 2023 HEVEA MR YOONG HAU CHUN [SSH] -285 186,628 32.981							
24 MAR 2023 - 24 MAR 2023 HANDAL SEAOFFSHORE EQUITIES SDN BHD [SSH] 715 52,398 19.64 24 MAR 2023 - 24 MAR 2023 HANDAL SEAOFFSHORE PRODUCTION SOLUTIONS SDN BHD [SSH] 715 52,398 19.64 10 APR 2023 - 11 APR 2023 HEKTAR HEKTAR BLACK SDN BHD [SSH] -185 142,763 28.622 10 APR 2023 - 11 APR 2023 HEVEA MISS YOONG LI YEN [DIR/CEO] -285 185,301 32.747 10 APR 2023 - 11 APR 2023 HEVEA MISS YOONG LI YEN [SSH] -285 186,628 32.981 10 APR 2023 - 11 APR 2023 HEVEA MR YOONG HAU CHUN [SSH] -285 186,628 32.981							
24 MAR 2023 - 24 MAR 2023 HANDAL SEAOFFSHORE PRODUCTION SOLUTIONS SDN BHD [SSH] 715 52,398 19.64 10 APR 2023 - 11 APR 2023 HEKTAR HEKTAR BLACK SDN BHD [SSH] -185 142,763 28.622 10 APR 2023 - 11 APR 2023 HEVEA MISS YOONG LI YEN [DIR/CEO] -285 185,301 32.747 10 APR 2023 - 11 APR 2023 HEVEA MISS YOONG LI YEN [SSH] -285 186,628 32.981 10 APR 2023 - 11 APR 2023 HEVEA MR YOONG HAU CHUN [SSH] -285 186,628 32.981 10 APR 2023 - 11 APR 2023 HEVEA MR YOONG HAU CHUN [SSH] -285 186,628 32.981							
10 APR 2023 - 11 APR 2023 HEKTAR HEKTAR BLACK SDN BHD [SSH] -185 142,763 28.622 10 APR 2023 - 11 APR 2023 HEVEA MISS YOONG LI YEN [DIR/CEO] -285 185,301 32.747 10 APR 2023 - 11 APR 2023 HEVEA MISS YOONG LI YEN [SSH] -285 185,301 32.747 10 APR 2023 - 11 APR 2023 HEVEA MR YOONG HAU CHUN [DIR/CEO] -285 186,628 32.981 10 APR 2023 - 11 APR 2023 HEVEA MR YOONG HAU CHUN [SSH] -285 186,628 32.981							
10 APR 2023 - 11 APR 2023 HEVEA MISS YOONG LI YEN [SSH] -285 185,301 32,747 10 APR 2023 - 11 APR 2023 HEVEA MR YOONG HAU CHUN [DIR/CEO] -285 186,628 32,981 10 APR 2023 - 11 APR 2023 HEVEA MR YOONG HAU CHUN [SSH] -285 186,628 32,981						28.622	
10 APR 2023 - 11 APR 2023 HEVEA MISS YOONG LI YEN [SSH] -285 185,301 32,747 10 APR 2023 - 11 APR 2023 HEVEA MR YOONG HAU CHUN [DIR/CEO] -285 186,628 32,981 10 APR 2023 - 11 APR 2023 HEVEA MR YOONG HAU CHUN [SSH] -285 186,628 32,981						32.747	
10 APR 2023 - 11 APR 2023 HEVEA MR YOONG HAU CHUN [DIR/CEO] -285 186,628 32,981 10 APR 2023 - 11 APR 2023 HEVEA MR YOONG HAU CHUN [SSH] -285 186,628 32,981						32.747	
10 APR 2023 - 11 APR 2023 HEVEA MR YOONG HAU CHUN [SSH] -285 186,628 32.981						32.981	
						32.981	
	10 APR 2023 - 11 APR 2023			-285	196,081	34.651	
10 APR 2023 - 11 APR 2023 HEVEA MR YOONG TEIN SENG @ YONG KIAN SENG [SSH] -285 196,081 34.651	10 APR 2023 - 11 APR 2023	HEVEA	MR YOONG TEIN SENG @ YONG KIAN SENG [SSH]	-285	196,081	34.651	
07 APR 2023 - 07 APR 2023 HEVEA MISS YOONG LI YEN [DIR/CEO] -13 185,586 32.797	07 APR 2023 - 07 APR 2023	HEVEA	MISS YOONG LI YEN [DIR/CEO]	-13	185,586	32.797	

Disclaimer: The Information in Insider Activity is extracted from www.shareinvestor.com/fundamental/insider.trades. The information on this page is provided as a service to readers. It does not constitute financial advice and/or any investment recommendations. We assume no liability for damages resulting from or arising out of the use of such information. Whilst every effort is made to ensure accuracy, the information presented is not the official record of shareholder fillings. Readers are advised to read the original fillings on the Bursa Malaysia website at www.bursamalaysia.com

PURNELL

ABSOLUTE SAPPHIRE





INSIDER ACTIVITY

Invest |31

1906 1906	Notice Period is 09 April	15 April 2	023				Notice Period is 09 April	I _ 15 Anril 2	023			
1962 1962	Notice Period is 09 April	- 15 April 2	.025	Bought			Notice Period is 09 April	1 - 15 April 2	025	Bought		
Personant	Effective Change Date	Stock	Buyen/ Salley Name (Classification)	/ (Sold)			Effective Change Date	Stock	Burray Calley Name (Classification)	/ (Sold)		
	Effective Change Date	Name	Buyer/ Selier Name [Classification]				Effective Change Date	Name	Buyer/ Selier Name [Classification]			
	07 ADD 2022 07 ADD 2022	HEV/EA	MICC VOONC LI VEN [CCLI]				11 ADD 2022 11 ADD 2022	MAVDANIZ	VIIMDIII AN WANC DEDCADAAN (DIDEDDADANIZAN)			
PATTERPATTE							11 AFR 2023 - 11 AFR 2023	WATDAIN		-1,000	610,021	5.001
							07 APR 2023 - 07 APR 2023	MAYBANK		500	3,830,370	31.776
1962 1962							06 APR 2023 - 06 APR 2023	MAYRANK		-1 192	1 670 623	13 859
Personal P												
1968							00 AFR 2020 - 00 AFR 2020	WATDANK		3,000	3,023,070	31.772
Mathematical	12 APR 2023 - 12 APR 2023						05 APR 2023 - 05 APR 2023	MAYBANK	EMPLOYEES PROVIDENT FUND BOARD [SSH]	-655	1,671,815	13.869
Mathematical Math							10 APR 2023 - 10 APR 2023	MBMR	EMPLOYEES PROVIDENT FUND BOARD [SSH]	28	31,694	8.108
Mathematical Math	10 APR 2023 - 10 APR 2023	HEXTECH	DATO' ONG CHOO MENG [DIR/CEO]	-3,100	87,851	68.287	07 APR 2023 - 07 APR 2023	MBMR	EMPLOYEES PROVIDENT FUND BOARD [SSH]	13	31,665	8.101
Mathematical	10 APR 2023 - 10 APR 2023	HEXTECH	DATO' ONG CHOO MENG [SSH]	-3,100	87,851	68.287	06 APR 2023 - 06 APR 2023		EMPLOYEES PROVIDENT FUND BOARD [SSH]		31,652	
Mathematical	12 APR 2023 - 12 APR 2023	HHGROUP	MR NG CHIN NAM [DIR/CEO]	-2,000	42,486	5.168						
Section Part	12 APR 2023 - 12 APR 2023	HHGROUP	MR NG CHIN NAM [SSH]	-2,000	42,486	5.168				-	-	
	13 APR 2023 - 13 APR 2023	HHGROUP	MR HO WHYE CHONG [DIR/CEO]	5,000	78,595	9.56			• • • • • • • • • • • • • • • • • • • •	-		
Page	13 APR 2023 - 13 APR 2023	HHGROUP	MR HO WHYE CHONG [SSH]	5,000	78,595	9.56				-		
Mathematical	11 APR 2023 - 13 APR 2023	HIBISCS	DATUK MICHAEL TANG VEE MUN [SSH]	-2,000	219,050	10.885	13 APR 2023 - 13 APR 2023	MISC		-14	243,788	5.462
Page	11 APR 2023 - 11 APR 2023	HLBANK	EMPLOYEES PROVIDENT FUND BOARD [SSH]	-340	214,529	10.281	12 APR 2023 - 12 APR 2023	MISC		-4	243,801	5.462
Page	10 APR 2023 - 10 APR 2023	HLBANK	EMPLOYEES PROVIDENT FUND BOARD [SSH]	-52	214,869	10.297	11 ADD 2022 11 ADD 2022	MICO		50	040.005	F 460
Mathematical Math	07 APR 2023 - 07 APR 2023	HLBANK	EMPLOYEES PROVIDENT FUND BOARD [SSH]	-204	214,921	10.3	11 APR 2023 - 11 APR 2023	MISC		50	243,805	5.462
Ministry	06 APR 2023 - 06 APR 2023	HLBANK	EMPLOYEES PROVIDENT FUND BOARD [SSH]	134	215,125	10.31	06 APR 2023 - 06 APR 2023	MISC	EMPLOYEES PROVIDENT FUND BOARD [SSH]	200	591,806	13.258
Mathematical Math	05 APR 2023 - 05 APR 2023	HLBANK	EMPLOYEES PROVIDENT FUND BOARD [SSH]	-2	214,991	10.303	07 APR 2023 - 07 APR 2023	MISC		-300	243,755	5.461
Column C		IGBB	HSBC ASIA HOLDINGS LIMITED (HAHO) [SSH]	41	72,806	8.088	05 APR 2023 - 05 APR 2023	MISC		104	591 606	13 254
1968 1968												
1988 (1989) 1989 (1	10 APR 2023 - 10 APR 2023	IGBB		41	72,806	8.088						
MORRESTAMENTAL DISTRICTATION OF THE STATE OF TH	10 APR 2023 - 10 APR 2023	IGBB	HSBC INTERNATIONAL TRUSTEE LIMITED (HKIT) [SSH]	41	72,806	8.088						
Page	10 APR 2023 - 10 APR 2023	IGBB		41	72,806	8.088				-		
Personal p					-		13 APR 2023 - 13 APR 2023	MNHLDG		-2,000	88,817	21.729
Советаций (100) 140 до доставжения дос							13 APR 2023 - 13 APR 2023	MNHLDG	MR DANG SIONG DIANG [DIR/CEO]	-2,000	40,166	9.827
							13 APR 2023 - 13 APR 2023	MNHLDG	MR DANG SIONG DIANG [SSH]	-2,000	40,166	9.827
							12 APR 2023 - 12 APR 2023	MNHLDG	DATO' TOH ENG KEAT [DIR/CEO]	-2,000	90,817	22.218
1968 1968 1968 1968 1968 1969							12 APR 2023 - 12 APR 2023	MNHLDG	DATO' TOH ENG KEAT [SSH]	-2,000	90,817	22.218
12.00.000000000000000000000000000000000							11 APR 2023 - 11 APR 2023	MRDIY	EMPLOYEES PROVIDENT FUND BOARD [SSH]	933	507,168	5.376
							10 APR 2023 - 10 APR 2023	MRDIY	MANAGECORP LIMITED [SSH]	21,700	4,809,544	50.986
1968 1968					-		10 APR 2023 - 10 APR 2023	MRDIY	BEE FAMILY LIMITED [SSH]	21,700	4,809,544	50.986
Page							10 APR 2023 - 10 APR 2023	MRDIY	MANAGECORP LIMITED [SSH]	2,700	4,809,544	50.986
1968 1969	11 APR 2023 - 12 APR 2023	IMPIANA	DATO' SERI ISMAIL @ FAROUK BIN ABDULLAH [SSH]	-600	119,712	25.512	10 APR 2023 - 10 APR 2023	MRDIY	MR TAN YU WEI [SSH]	21,700	4,825,744	51.158
Page	11 APR 2023 - 12 APR 2023	IMPIANA	IMPIANA SDN BHD [SSH]	-600	60,964	12.992	10 APR 2023 - 10 APR 2023	MRDIY	MR TAN YU YEH [DIR/CEO]	21,700	4,869,179	51.618
0948-200 (1949) 1940 (1940) 194	07 APR 2023 - 07 APR 2023	IMPIANA	DATO' SERI ISMAIL @ FAROUK BIN ABDULLAH [DIR/CEO]	-300	120,312	25.64		MRDIY		21,700	4,869,179	51.618
	07 APR 2023 - 07 APR 2023	IMPIANA	DATO' SERI ISMAIL @ FAROUK BIN ABDULLAH [SSH]	-300	120,312	25.64			, , , , , , , , , , , , , , , , , , ,	-		
	07 APR 2023 - 07 APR 2023	IMPIANA	IMPIANA SDN BHD [SSH]	-300	61,564	13.12			, , , , ,	-		
	07 APR 2023 - 07 APR 2023	INARI	DATO' SRI THONG KOK KHEE [DIR/CEO]	-101	540,553	14.481						
	07 APR 2023 - 07 APR 2023	INARI	DATO' SRI THONG KOK KHEE [SSH]	-101	540,553	14.481			, , , , , , , , , , , , , , , , , , , ,			
1498 1498 1499	07 APR 2023 - 07 APR 2023	INNATURE	PRUDENTIAL PLC [SSH]	41	40,458	5.731				-		
Manufaction	11 APR 2023 - 11 APR 2023	IOICORP	EMPLOYEES PROVIDENT FUND BOARD [SSH]	226	687,307	11.074				-		
1	07 APR 2023 - 07 APR 2023		EMPLOYEES PROVIDENT FUND BOARD [SSH]		687,081	11.071						
1444 1444										-		
1												
Montpool												
Mathematical Services Mathematical Mathemati										-15		9.056
14 14 15 15 16 16 16 16 16 16							04 APR 2023 - 04 APR 2023	NESTLE	EMPLOYEES PROVIDENT FUND BOARD [SSH]	-3	21251	9.062
1							10 APR 2023 - 11 APR 2023	NIHSIN	MISS KHOO WUAN RU [DIR/CEO]	133	96,984	18.52
1							10 APR 2023 - 11 APR 2023	NIHSIN	MR KHOO CHEE KONG [SSH]	133	96,034	18.339
1							12 APR 2023 - 12 APR 2023	NWP	QUAH SEIK LEE [SSH]	-4,350	43,650	7.538
1							12 APR 2023 - 12 APR 2023	NWP	MR TAN WYE CHUAN [DIR/CEO]	4,350	14,350	2.478
1							07 APR 2023 - 10 APR 2023	NWP	MR WU WAI KONG [SSH]	5,000	49,840	8.607
1							10 APR 2023 - 10 APR 2023	ORIENT	EMPLOYEE PROVIDENT FUND BOARD [SSH]	-2	55,370	8.925
1							11 APR 2023 - 11 APR 2023	PADINI	KUMPULAN WANG PERSARAAN (DIPERBADANKAN) [SSH]	255	49,801	7.569
Mary							07 APR 2023 - 07 APR 2023	PADINI	KUMPULAN WANG PERSARAAN (DIPERBADANKAN) [SSH]	1,000	49,545	7.531
Part							10 APR 2023 - 10 APR 2023		EMPLOYEES PROVIDENT FUND BOARD [SSH]			
1 APR 2023 - 1 APR 2023 LX MOVES PROVIDENT FUND BOARD [SSH] 1 O 23,085 1 A13				17		10.11						
1 APR 2023 - 11 APR 2023 LAYHONG LAYTONG CATA DIATO YAP HONG CHAI DIAYCEG] 47 28 48 48 48 48 48 48 48		KLK		-104		11.397						
14 APR 2023 - 11 APR 2023 28	05 APR 2023 - 05 APR 2023	KLK	EMPLOYEES PROVIDENT FUND BOARD [SSH]	10	123,085	11.413	12 APR 2023 - 12 APR 2023	PARAMON	1 1		179,781	28.87
11 APR 2023 - 11 APR 2023 LBS	10 APR 2023 - 12 APR 2023	LAYHONG	DATO' YAP HOONG CHAI [DIR/CEO]	-87	284,608	38.443	11 APR 2023 - 11 APR 2023					
11 APR 2023 - 11 APR 2023 L8S	11 APR 2023 - 11 APR 2023	LBS	DATO' WIRA LIM HOCK GUAN JP [DIR/CEO]	7,500	599,030	38.821						
11 APR 2023 - 11 APR 2023 LBS GATERICH SDN. BHD. [SSN.] 7,500 566,273 36.28 11 APR 2023 - 11 APR 2023 LBS TAN SRI DATO' SRI LIM HOCK SAN JP [DIR/CEQ] 7,500 601,679 38.993 12 APR 2023 - 11 APR 2023 LBS TAN SRI DATO' SRI LIM HOCK SAN JP [SSN.] 7,500 601,679 38.993 13 APR 2023 - 13 APR 2023 MAGN MR TAN POAV SENG [DIR/CEQ] 4 113,684 26.23 10 APR 2023 - 10 APR 2023 MAGN MR TAN POAV SENG [DIR/CEQ] 20 113,680 26.23 10 APR 2023 - 10 APR 2023 MASIS EMPLOYEES PROVIDENT FUND BOARD (EPF BOARD) [SSN.] 539 925,319 11.818 10 APR 2023 - 10 APR 2023 MASIS EMPLOYEES PROVIDENT FUND BOARD (EPF BOARD) [SSN.] 20 924,932 11.818 10 APR 2023 - 10 APR 2023 MASIS EMPLOYEES PROVIDENT FUND BOARD (EPF BOARD) [SSN.] 20 924,932 11.818 10 APR 2023 - 10 APR 2023 MASIS EMPLOYEES PROVIDENT FUND BOARD (EPF BOARD) [SSN.] 20 924,932 11.818 10 APR 2023 - 10 APR 2023 - 10 APR 2023 MASIS EMPLOYEES PROVIDENT FUND BOARD (EPF BOARD) [SSN.] 20 924,932 11.818 10 APR 2023 - 10 APR 2023 - 10 APR 2023 MASIS EMPLOYEES PROVIDENT FUND BOARD (EPF BOARD) [SSN.] 20 924,932 11.818 10 APR 2023 - 10 APR 2023 - 10 APR 2023 PENTA EMPLOYEES PROVIDENT FUND BOARD [SSN.] 30 925,644 29.683 10 APR 2023 - 10 APR 2023 MASIS EMPLOYEES PROVIDENT FUND BOARD (EPF BOARD) [SSN.] 20 924,932 11.818 10 APR 2023 - 10 APR 2023 PENTA EMPLOYEES PROVIDENT FUND BOARD [SSN.] 30 925,644 29.683 11 APR 2023 - 10 APR 2023 PENTA EMPLOYEES PROVIDENT FUND BOARD [SSN.] 30 95,644 29.683 11 APR 2023 - 10 APR 2023 PENTA EMPLOYEES PROVIDENT FUND BOARD [SSN.] 30 47,190 6.634 12 APR 2023 - 10 APR 2023 PENTA EMPLOYEES PROVIDENT FUND BOARD [SSN.] 30 47,190 6.634 12 APR 2023 - 10 APR 2023 PENTA EMPLOYEES PROVIDENT FUND BOARD [SSN.] 30 47,190 6.634 12 APR 2023 - 10 APR 2023 PENTA EMPLOYEES PROVIDENT FUND BOARD [SSN.] 30 47,190 6.634 13 APR 2023 - 10	11 APR 2023 - 11 APR 2023	LBS	DATO' WIRA LIM HOCK GUAN JP [SSH]	7,500	596,404	38.651						
11 APR 2023 - 11 APR 2023 LBS	11 APR 2023 - 11 APR 2023	LBS	GATERICH SDN. BHD. [SSH]	7,500	568,273	36.828						
11 APR 2023 - 11 APR 2023 MASBANK MASBAN	11 APR 2023 - 11 APR 2023	LBS	TAN SRI DATO' SRI LIM HOCK SAN JP [DIR/CEO]	7,500	606,432	39.301						
13 APR 2023 - 13 APR 2023 MAGNI MR TAN POAY SENG [DIR/CEO] 4 113,684 26,23 10 APR 2023 - 10 APR 2023 - 10 APR 2023 MAGNI MR TAN POAY SENG [DIR/CEO] 200 113,680 26,23 10 APR 2023 - 10 APR 2023 MAXIS EMPLOYEES PROVIDENT FUND BOARD (EPF BOARD) [SSH] 39 925,319 11,818 10 APR 2023 - 10 APR 2023 - 10 APR 2023 MAXIS EMPLOYEES PROVIDENT FUND BOARD (EPF BOARD) [SSH] 418 925,349 11,817 10 APR 2023 - 10 APR 2023 - 10 APR 2023 PENERGY SHOREFIELD SDN. BHD. [SSH] 70 95,264 29,683 11 APR 2023 - 11 APR 2023 - 11 APR 2023 - 12 APR 2023 MAYBANK EMPLOYEES PROVIDENT FUND BOARD (EPF BOARD) [SSH] 200 924,932 11,812 12 APR 2023 - 12 APR 2023 MAYBANK BUMIPUTERA [SSH] 2592 3,833,970 31,866 12 APR 2023 - 12 APR 2023 MAYBANK BUMIPUTERA [SSH] 2592 3,833,970 31,866 12 APR 2023 - 12 APR 2023 MAYBANK BUMIPUTERA [SSH] 2592 3,833,970 31,866 13 APR 2023 - 11 APR 2023 - 11 APR 2023 MAYBANK BUMIPUTERA [SSH] 2592 3,833,970 31,866 14 APR 2023 - 11 APR 2023 - 10 APR 2023 PENERGY SHOREFIELD SDN. BHD. [SSH] 70 95,264 29,683 15 APR 2023 - 10 APR 2023 PENERGY SHOREFIELD SDN. BHD. [SSH] 70 95,264 29,683 16 APR 2023 - 10 APR 2023 PENERGY SHOREFIELD SDN. BHD. [SSH] 70 95,264 29,683 16 APR 2023 - 10 APR 2023 PENERGY SHOREFIELD SDN. BHD. [SSH] 70 95,264 29,683 16 APR 2023 - 10 APR 2023 PENERGY SHOREFIELD SDN. BHD. [SSH] 70 95,264 29,683 16 APR 2023 - 10 APR 2023 PENERGY SHOREFIELD SDN. BHD. [SSH] 70 95,264 29,683 16 APR 2023 - 10 APR 2023 PENERGY SHOREFIELD SDN. BHD. [SSH] 70 95,264 29,683 16 APR 2023 - 10 APR 2023 PENERGY SHOREFIELD SDN. BHD. [SSH] 70 95,264 29,683 16 APR 2023 - 10 APR 2023 PENERGY SHOREFIELD SDN. BHD. [SSH] 70 95,264 29,683 16 APR 2023 - 10 APR 2023 PENERGY SHOREFIELD SDN. BHD. [SSH] 70 95,264 29,683 16 APR 2023 - 10 APR 2023 - 10 APR 2023 PENERGY SHOREFIELD	11 APR 2023 - 11 APR 2023	LBS	TAN SRI DATO' SRI LIM HOCK SAN JP [SSH]	7,500	601,679	38.993						
10 APR 2023 - 10 APR 2023 MAGN MATAN POAY SENG [DIR/CEO] 200 113,660 26.23 10 APR 2023 - 10 APR 2023 MAXIS EMPLOYEES PROVIDENT FUND BOARD (EPF BOARD) [SSH] 539 925,319 11.818 10 APR 2023 - 07 APR 2023 MAXIS EMPLOYEES PROVIDENT FUND BOARD (EPF BOARD) [SSH] 418 925,349 11.817 10 APR 2023 - 07 APR 2023 MAXIS EMPLOYEES PROVIDENT FUND BOARD (EPF BOARD) [SSH] 200 924,932 11.812 11 APR 2023 - 13 APR 2023 MAXIS EMPLOYEES PROVIDENT FUND BOARD (EPF BOARD) [SSH] 10 924,732 11.811 13 APR 2023 - 13 APR 2023 MAYBANK MAYBANK ("KWAP") [SSH] 2.69 608,460 2.69 12 APR 2023 - 12 APR 2023 MAYBANK MAYBANK MUMPULAN WANG PERSARAAN (DIPERBADANKAN) 2.592 3.833,970 31.806 12 APR 2023 - 12 APR 2023 MAYBANK MUMPULAN WANG PERSARAAN (DIPERBADANKAN) 2.69 608,749 2.69 14 APR 2023 - 11 APR 2023 MAYBANK MAYBANK MUMPULAN WANG PERSARAAN (DIPERBADANKAN) 2.60 608,749 2.69 608,749 2.69 14 APR 2023 - 12 APR 2023 MAYBANK MAYBANK MUMPULAN WANG PERSARAAN (DIPERBADANKAN) 2.69 608,749 2.69 3.833,970 3.806 2.63 14 APR 2023 - 11 APR 2023 MAYBANK MANAHRAYA TRUSTEES BERHAD - AMANAH SAHAM 2.592 3.833,970 3.806 2.69 3.833,970 3.806 2.69 3.833,970 3.806	13 APR 2023 - 13 APR 2023	MAGNI	MR TAN POAY SENG [DIR/CEO]	4	113,684	26.23						
10 APR 2023 - 10 APR 2023		MAGNI		200	113,680	26.23						
11 APR 2023 - 10 APR 2023 - 07 APR 2023 MAYBANK MANAHRAYA TRUSTEES BERHAD - AMANAH SAHAM 1,008 3,831,378 31.785 42.28 42.2	10 APR 2023 - 10 APR 2023	MAXIS	EMPLOYEES PROVIDENT FUND BOARD ('EPF BOARD') [SSH]	539								
11 APR 2023 - 11 APR 2023 - 11 APR 2023 MAYBANK MA											-	
13 APR 2023 - 13 APR 2023 MAYBANK KUMPULAN WANG PERSARAAN (DIPERBADANKAN) 289 608,460 5.048 6.623 6.647 6.623 6.647 6.671 6.623 6.647 6.671 6.623 6.647 6.623 6.647 6.671 6.623 6.647 6.671 6.623 6.647 6.647 6.671 6.623 6.647 6.64												
13 APR 2023 - 13 APR 2023 MAYBANK KDMPULAN WANG PERSARAN (DIPERBADANKAN) -289 608,460 5.048 6.648 6.671 6.648 6.671 6.648 6.671 6.67												
12 APR 2023 - 12 APR 2023 MAYBANK AMANAHRAYA TRUSTEES BERHAD - AMANAH SAHAM BUMIPUTERA [SSH] 2,592 3,833,970 31.806 05 APR 2023 - 05 APR 2023 - 05 APR 2023 - PENTA EMPLOYEES PROVIDENT FUND BOARD [SSH] -50 47,454 6.671 1 APR 2023 - 11 APR 2023 - PETGAS EMPLOYEES PROVIDENT FUND BOARD [SSH] 1 282,715 1 4.288 1 AMANAHRAYA TRUSTEES BERHAD - AMANAH SAHAM BUMIPUTERA [SSH] 1 282,716 1 4.287 1 4.28	13 APR 2023 - 13 APR 2023	MAYBANK		-289	608,460	5.048						
BUMIPUTERA [SSH]	12 APR 2023 - 12 APR 2023	MAYBANK	AMANAHRAYA TRUSTEES BERHAD - AMANAH SAHAM	2,592	3,833,970	31.806						
12 APR 2023 - 12 APR 2023 MAYBANK KUMPULAN WANG PERSARAAN (DIPERBADANKAN) -1,273 608,749 5.05 10 APR 2023 - 10 APR 2023 PETGAS EMPLOYEES PROVIDENT FUND BOARD [SSH] 11 282,715 14.288 14.287 14.287 14.287 14.287 14.287 14.287 14.287 14.287 14.287 14.287 14.287 14.287 14.287	10 ADD 2000	MANAGER		1.070	6007.	F 0.5						
11 APR 2023 - 11 APR 2023 - MAYBANK	12 APR 2023 - 12 APR 2023	MAYBANK		-1,273	608,749	5.05				11		14.288
BUMIPUTERA [SSH]	11 APR 2023 - 11 APR 2023	MAYBANK		1,008	3,831,378	31.785				-242		14.287
U6 APK 2UZ3 - U6 APK 2UZ3 - U6 APK 2UZ3 - PETGAS EMPLOYEES PROVIDENT FUND BOARD [SSH] -1,000 282,946 14.299			BUMIPUTERA [SSH]				06 APR 2023 - 06 APR 2023	PETGAS	EMPLOYEES PROVIDENT FUND BOARD [SSH]	-1,000	282,946	14.299




CHECKINA CHARGES Appeara (CASARTICATION) Position (CASARTICATION) Appeara (CASARTICA	Notice Period is 09 April	- 15 April 2	023					
### 1989年	Effective Change Date		Buyer/ Seller Name [Classification]	/ (Sold) ['000]	After Tra			
MARCHERY LANGE STATE OF THE	0E ADD 2022 OF ADD 2022	DETCAS	EMPLOYEES PROVIDENT FUND ROADD [SSEL]					
1989年223 中学性								
PRIMER								
		PPB			-			
	07 APR 2023 - 07 APR 2023	PPB	EMPLOYEES PROVIDENT FUND BOARD [SSH]	63	145,401	10.221		
Company	06 APR 2023 - 06 APR 2023	PPB	EMPLOYEES PROVIDENT FUND BOARD [SSH]	29	145,338	10.216		
2008年20001-2019년2020	05 APR 2023 - 05 APR 2023	PPB	EMPLOYEES PROVIDENT FUND BOARD [SSH]	46	145,309	10.214		
CAMPA 1922	07 APR 2023 - 07 APR 2023	PPJACK	MADAM LEE KOOI LAN [SSH]	694	368,570	55.175		
1949 1949	07 APR 2023 - 07 APR 2023	PPJACK	MR LIM BOON HUA [DIR/CEO]	694	368,570	55.175		
CAMER DESCRIPTION OF AMERICAN PROMISED STATEMENT OF AMERICAN STAT				-	-			
2017年3月27日211493201				_	-			
2008年1239年2232						-		
MARKE 1947 1949					-			
1948 1948 1948 1948 1949 1948 1949								
14.948.0021.14.998.0020 0.000.004 0.				-13				
12449 1251 12489 2252 RECEAU OR SEED SEED SEED SEED SEED SEED SEED SEE	12 APR 2023 - 12 APR 2023	RCECAP	AMCORP GROUP BERHAD [SSH]	25	394,808	53.873		
1948 1948	12 APR 2023 - 12 APR 2023	RCECAP	CEMPAKA EMPAYAR SDN BHD [SSH]	25	394,808	53.873		
10.00000000000000000000000000000000000	12 APR 2023 - 12 APR 2023	RCECAP	CLEAR GOAL SDN BHD [SSH]	25	394,808	53.873		
19.4PH 2002-11 0.4PH 2002-11	12 APR 2023 - 12 APR 2023	RCECAP	TAN SRI AZMAN HASHIM [SSH]	25	430,204	58.703		
19.4891-20.11.4.PM.2022.1 CECAP CLEAK DULL SUBSMIT	10 APR 2023 - 10 APR 2023	RCECAP	AMCORP GROUP BERHAD [SSH]	25	394,783	53.869		
19.00 19.0	10 APR 2023 - 10 APR 2023	RCECAP	CEMPAKA EMPAYAR SDN BHD [SSH]		394,783	53.869		
0.4 PM 2023-1.0 6 APP 2023-1.0 FECAP AMODE PROBUP SERVIA (SSP) 3.8 A					-			
66 APR 2023 1- 6 APR 2023 1 RECOP CAMPARA ELEMPAYA SON BHO [SISH] 43 394,781 138,681 66 APR 2023 1- 6 APR 2023 1 RECOP CLARA GOLL SON BHO [SISH] 43 394,781 38,081 11 APR 2023 1- 1 APR 2023 1 RISBANA DEMONTES PROVIDER TRAND BOARD [SISH] 23 17,443 30,361 10 APR 2023 1- 1 APR 2023 1 RISBANA DEMONTES PROVIDER TRAND BOARD [SISH] 217 17,143 40,314 10 APR 2023 1- 1 APR 2023 1 RISBANA DEMONTES PROVIDER TRAND BOARD [SISH] 272 17,964 40,227 11 APR 2023 1- 1 APR 2023 1 RISBANA DEMONTES PROVIDER TRAND BOARD [SISH] 15 46,143 38,00 11 APR 2023 1- 1 APR 2023 1 RISBANA DELI BRA STRONG DERCO] 15 46,143 38,00 11 APR 2023 1- 1 APR 2023 2 RISBANA DELI BRA STRONG DERCO] 10 56,00 36,00 22,12 11 APR 2023 1- 1 APR 2023 2 SALUTE MICHAGEN DERCO (SIEW CHALLA SISH) 15 56,00 30,00 22,00 10 30,00 30,00 10 10 10 10 10 </td <td></td> <td></td> <td></td> <td></td> <td>-</td> <td></td>					-			
1.0					-			
66 APR 2022 1- 06 APR 2023 RECAP TA SRI AZAMAN HASHIN [SSH] 43 43,01,54 50,00 11 APR 2022 1- 14 ARR 2023 BellanAK CMA-CORES PROVIDERT FLIND BOARD [SSH] 226 1,71,432 43,00 10 APR 2022 1- 14 ARR 2023 BellanAK CMA-CORES PROVIDERT FLIND BOARD [SSH] 2,214 1,71,665 43,00 10 APR 2022 1- 14 ARR 2023 BHORNAM CMA-CORES PROVIDERT FLIND BOARD [SSH] 2,71 1,70,845 32,00 11 ARR 2022 1- 14 ARR 2023 BHORNAM CRUM ARK KERON [SSH] 150 6,143 39,00 11 ARR 2022 1- 14 ARR 2023 BHONNAM CRUM ARK KERON [SSH] 150 6,088 39,00 11 ARR 2022 1- 14 ARR 2023 BAULTE ARR CHERON [SSHCH CHINA [SSH] 36,00 7,02 11 ARR 2022 1- 14 ARR 2023 BAULTE ARR CHERON [SSHCH CHINA [SSH] 5,67 0,02 0,00 11 ARR 2022 1- 12 ARR 2023 BAULTE ARR CHERON [SSHCH CHINA [SSH] 5,67 0,02 0,02 11 ARR 2022 1- 12 ARR 2023 BAULTE ARR CHERON [SSHCH CHINA [SSH] 1,00 0,02 0,02 11 ARR 2022 1-					-			
1.0.4PR 00203 - 11.4PR 0221 PRIBBANK EMPLOYEES PROVIDENT FLAND BOARD [SSH] 2.50 17.14.30 40.30 40.40 40.30 40.40 40.30 40.40 40.30 40.40 40.30 40.40 40.30 40.40 40.30 40.40 40.30 40.40 40.30 40.40 40.30 40.40 40.30 40.40 40.30 40.40 40.30 40.40 40.30 40.40 40.30 40.40 40.30 40.40 40.30 40.40 40.30 40.40 4					-			
10 APR 2023 - 10 APR 2023 ReBBANK EMPLOYEES PROVIDENT FUND BOARD [SSH] 2.74 1.71					-			
PATRIX P								
66 APR 2023 - 16 APR 2023 RHIBBANK BALPLOYEES PROVIDENT FUND BOARD [SSH] 2,752 1,709,845 40,257 14 APR 2023 - 14 APR 2023 HONDRADA OR LIMBAN KERONG [SSH] 55 8,143 38,939 10 APR 2023 - 14 APR 2023 HONDRADA DR LIMBAN KERONG [SSH] 190 6,668 38,914 10 APR 2023 - 10 APR 2023 SALUTE MR CHEON GEW CHIVAN [SSH] 349 36,068 38,131 11 APR 2023 - 13 APR 2023 SALUTE MR CHEON GEW CHIVAN [SSH] 357 30,251 7,021 11 APR 2023 - 12 APR 2023 SALUTE MR CHEON GEW CHIVAN [SSH] 5,677 30,251 7,021 11 APR 2023 - 12 APR 2023 SALUTE MR CHEON GEW CHIVAN [SSH] 5,677 30,001 7,022 12 APR 2023 - 12 APR 2023 SALUTE MR CHEON GEW CHIVAN [SSH] 47 2,022 8,027 12 APR 2023 - 12 APR 2023 SALUTE MR CHEON GEW CHIVAN [SSH] 2,00 3,00 4,027 12 APR 2023 - 12 APR 2023 SALUTE MR CHEON GEW CHIVAN [SSH] 2,0 4,22 4,22 12 APR 2023 - 12 APR 2023				-				
14 APR 2023 - 14 APR 2023 PRIONEMA DRI LIM BAN KEONG [SISH] 190		RHBBANK			1,709,845			
10 APR 2023 - 10 APR 2023 PRIONEMA DRI LIM BAN KEONG [DIRCEO] 190 80,088 39.14 10 APR 2023 - 10 APR 2023 SENGREMA 180 80,000 7.22 12 APR 2023 - 13 APR 2023 SALUTE MR CHICA CHEN CHEN SHISH 39 30,000 7.22 12 APR 2023 - 13 APR 2023 SALUTE MR CHICA CHEN CHEN SHISH 35.57 30,251 7.14	14 APR 2023 - 14 APR 2023	RHONEMA	DR LIM BAN KEONG [DIR/CEO]	55	86,143	38.939		
10 APR 2023 - 10 APR 2023	14 APR 2023 - 14 APR 2023	RHONEMA	DR LIM BAN KEONG [SSH]	55	86,143	38.939		
13 APR 2023 - 13 APR 2023 SALUTE MR CHECONG SIEW CHTUAN [SISH] - 349	10 APR 2023 - 10 APR 2023	RHONEMA	DR LIM BAN KEONG [DIR/CEO]	190	86,088	38.914		
12 APR 2023 - 13 APR 2023 SALUTE MR CHIA CHEE HOONG [DIRCCEO] 587	10 APR 2023 - 10 APR 2023	RHONEMA	DR LIM BAN KEONG [SSH]	190	86,088	38.914		
11 APR 2023 - 12 APR 2022 SALUTE MR CHEONG SIEW CHYLAN SSH] 5,657 30,051 7,096 11 APR 2023 - 14 APR 2023 SALUTE MR CHEONG SIEW CHYLAN SSH] 5,657 30,051 7,096 10 APR 2023 - 10 APR 2023 SALUTE MR CHEONG SIEW CHYLAN SSH] 1,600 1,300 0,307 10 APR 2023 - 10 APR 2023 SALUTE MR CHE CHEONG [DIR CEC] -100 330 0,78 12 APR 2023 - 10 APR 2023 SALUTE MR CHE CHEONG [DIR CEC] -100 330 0,78 12 APR 2023 - 10 APR 2023 SAPINO MR KOH KOK HOOI [SSH] -2 0,22 6,523 6,55 13 APR 2023 - 13 APR 2023 SAPINO MR KOH KOK HOOI [SSH] -2 0,50 510 0,47 14 APR 2023 - 14 APR 2023 SERNOU MR LOD END HUAL DIR/CEC] -10 570 0,05 14 APR 2023 - 14 APR 2023 SERNOU MR LOD END HUAL DIR/CEC] -10 570 0,05 14 APR 2023 - 14 APR 2023 SERNOU MR LOD END HUAL DIR/CEC] -10 570 0,05 14 APR 2023 - 10 APR 2023 SERNOU MR LOD END HUAL DIR/CEC] -5 50 2,00 2,00 1,00 15 APR 2023 - 10 APR 2023 SERNOU MR LOD END HUAL DIR/CEC] -5 50 2,00 2,00 1,00 16 APR 2023 - 50 APR 2023 SERNOU MR LOW PENG SIAN @ CHUA PENG SIAN [SHI] 9,500 2,00 1,00 3,04 16 APR 2023 - 50 APR 2023 SIGN DATTC CHE HUAL DIR/CEC] -5 50 50 50 50 50 50 17 APR 2023 - 10 APR 2023 SIGN DATTC CHE HUAL DIR/CEC] -5 50 50 50 50 50 50 18 APR 2023 - 50 APR 2023 SIGN DATTC CHE HUAL DIR/CEC] -5 50 50 50 50 50 50 19 APR 2023 - 50 APR 2023 SIGN DATTC CHE HUAL DIR/CEC] -5 50 50 50 50 50 50 10 APR 2023 - 50 APR 2023 SIGN DATTC CHE HUAL DIR/CEC] -5 50 50 50 50 50 50 50	13 APR 2023 - 13 APR 2023	SALUTE	MR CHEONG SIEW CHYUAN [SSH]	349	30,600	7.226		
11 PAPR 2023 - 12 APR 2022 SALUTE MR CHEONG SIEW CHYUAN [SSH] 5.657 3.0,051 7.06 1.1 APR 2023 - 11 APR 2023 SALUTE MR CHIA CHEE HOONG [BIRCEG] -150 1.30 0.073 0.073 0.073 0.072 0	12 APR 2023 - 13 APR 2023	SALUTE	MR CHIA CHEE HOONG [DIR/CEO]	-320	980	0.231		
11 APR 2023 - 11 APR 2023				-	-			
10 APR 2023 - 10 APR 2023								
12 APR 2023 - 12 APR 2023								
10.0 APR 2023 - 10.0 APR 2023 SAPINO								
13 APR 2023 - 13 APR 2023 SERNKOU MELOO ENG HUA [DIRCCEO] -10 560 0.052 12 APR 2023 - 12 APR 2023 SERNKOU MELOO ENG HUA [DIRCCEO] -10 560 0.052 13 APR 2023 - 13 APR 2023 SERNKOU MELOO ENG HUA [DIRCCEO] -10 -10 570 0.053 13 APR 2023 - 07 APR 2023 SERNKOU MELOO ENG HUA [DIRCCEO] -10 -10 0.050 296.071 27.462 -10 0.053 0.054 0.053 0.053 0.053 0.053 0.053 0.053 0.053 0.054 0.053 0.053 0.053 0.054 0.053 0.053 0.053 0.054 0.053								
11 APR 2023 - 11 APR 2023 SERNKOU MR LOO ENG HUA [DIR/CEO] -10 570 0.053 07 APR 2023 - 07 APR 2023 SERNKOU MR LOW PENG SIAN @ CHUA PENG SIAN [DIR/CEO] 9,500 26,6771 27,462 07 APR 2023 - 07 APR 2023 SERNKOU MR LOW PENG SIAN @ CHUA PENG SIAN [ISH] 9,500 296,0771 27,462 07 APR 2023 - 07 APR 2023 SERNKOU MR LOW PENG SIAN @ CHUA PENG SIAN [ISH] 9,500 296,0771 27,462 08 APR 2023 - 08 APR 2023 SIGN CHIN HIN GROUP BERHAD [SSH] 89,700 179,400 30,947 08 APR 2023 - 08 APR 2023 SIGN DATUK SERI CHUAU BENG TEIK JP [DIR/CEO] 89,700 179,400 30,947 08 APR 2023 - 08 APR 2023 SIGN DATUK SERI CHUAU BENG TEIK JP [DIR/CEO] 89,700 179,400 30,947 08 APR 2023 - 08 APR 2023 SIGN DATUK SERI CHUAU BENG TEIK JP [SSH] 89,700 179,400 30,947 08 APR 2023 - 08 APR 2023 SIGN GOLDENHOME LIVING CO. LTD [SSH] 89,700 179,400 30,947 08 APR 2023 - 08 APR 2023 SIGN MR CHUAU HAW CHOON [SIR/CEO] 89,700 179,400 30,947 08 APR 2023 - 08 APR 2023 SIGN MR CHUAU HAW CHOON [SIR/GEO] 89,700 179,400 30,947 08 APR 2023 - 08 APR 2023 SIGN MR CHUAU HAW CHOON [SIR/GEO] 89,700 179,400 30,947 08 APR 2023 - 08 APR 2023 SIGN MR PAN XIAOZHEN [SSH] 23,316 46,631 8,044 08 APR 2023 - 08 APR 2023 SIGN MR PAN XIAOZHEN [SSH] 23,316 46,631 8,044 09 APR 2023 - 08 APR 2023 SIGN XIAMEM JIANFAM SROUP CO. LTD [SSH] 23,316 46,631 8,044 09 APR 2023 - 07 APR 2023 SIGN XIAMEM JIANFAM SROUP CO. LTD [SSH] 23,316 46,631 8,044 09 APR 2023 - 07 APR 2023 SIME AMANHAM TRUSTEES BERHAD - AMANHA SAHAM 4,840 2,561,526 37,583 09 APR 2023 - 07 APR 2023 SIME AMANHAMAY TRUSTEES BERHAD - AMANHA SAHAM 4,840 2,561,526 37,583 07 APR 2023 - 07 APR 2023 SIMEPROP EMPLOYEES PROVIDENT FUND BOARD [SSH] 1,118 609,069 8,960 07 APR 2023 - 07 APR 2023 SIMEPROP EMPLOYEES PROVIDENT FUND BOARD [SSH] 1,118 609,069 8,960 07 APR 2023 - 07 APR 2023 SIMEPROP EMPLOYEES PROVIDENT FUND B					-			
07 APR 2023 - 07 APR 2023 SERNKOU MR LOW PENG SIAN @ CHUA PENG SIAN [DIPLOCED] 9,500 296,071 27.462 07 APR 2023 - 07 APR 2023 SERNKOU MR LOW PENG SIAN @ CHUA PENG SIAN [SSH] 9,500 296,071 27.462 06 APR 2023 - 06 APR 2023 SIGN CHIN HIN GROUP BERHAD [SSH] 99,700 179,400 30.947 06 APR 2023 - 06 APR 2023 SIGN DATO' CHE HALIN BIN MOHD HASHIM [DIR/CEO] 30,00 6,000 179,400 30.947 06 APR 2023 - 06 APR 2023 SIGN DATUK SERI CHIAU BENG TEIK JP [SSH] 89,700 179,400 30.947 06 APR 2023 - 06 APR 2023 SIGN DATUK SERI CHIAU BENG TEIK JP [SSH] 89,700 179,400 30.947 06 APR 2023 - 06 APR 2023 SIGN DOTIVIE INVENTIONS SON BIH [SSH] 89,700 179,400 30.947 06 APR 2023 - 06 APR 2023 SIGN MR CHHAU HAW CHOON [DIR/CEO] 89,700 179,400 30.947 06 APR 2023 - 06 APR 2023 SIGN MR CHHAU HAW CHOON [SISH] 23,316 46,631 8.044 06 APR 2023 - 07 APR 2023 SIGN MR PAN XIAOZEHE [SSH] 23,316	12 APR 2023 - 12 APR 2023	SERNKOU	MR LOO ENG HUA [DIR/CEO]	-10	560	0.052		
07 APR 2023 - 07 APR 2023 SERNKOU MR LOW PENG SIAN @ CHUA PENG SIAN [SSH] 9,500 296,071 27,462 06 APR 2023 - 06 APR 2023 SIGN CHIN HIN IN GROUP BERHALD [SSH] 89,700 179,400 30,947 06 APR 2023 - 06 APR 2023 SIGN DATU'S CHIE HALIN BIN MOHD HASHIM [DIR/CEO] 89,700 179,400 30,947 06 APR 2023 - 06 APR 2023 SIGN DATU'S SERI CHIAU BENG TEIK JP [ISKH] 89,700 179,400 30,947 06 APR 2023 - 06 APR 2023 SIGN DIVINE INVENTIONS SDN BHD [SSH] 89,700 179,400 30,947 06 APR 2023 - 06 APR 2023 SIGN GOLDENHOME LIVING CO. LITO [SSH] 23,316 46,631 8,041 06 APR 2023 - 06 APR 2023 SIGN MR CHIAU HAW CHOON [DIR/CEO] 89,700 179,400 30,947 06 APR 2023 - 06 APR 2023 SIGN MR CHIAU HAW CHOON [SSH] 89,700 179,400 30,947 06 APR 2023 - 06 APR 2023 SIGN MR CHIAU HAW CHOON [DIR/CEO] 89,700 179,400 30,947 06 APR 2023 - 36 APR 2023 SIGN MR CHIAU HAW CHOON [SSH] 23,316 46,631	11 APR 2023 - 11 APR 2023	SERNKOU	MR LOO ENG HUA [DIR/CEO]	-10	570	0.053		
06 APR 2023 - 06 APR 2023 SIGN CHIN HIN GROUP BERHAD [SSH] 89,700 179,400 30,947 06 APR 2023 - 06 APR 2023 SIGN DATO CHE HALIN BIN MOHD HASHIM [DIR/CEO] 3,000 6,000 1,035 06 APR 2023 - 06 APR 2023 SIGN DATUK SERI CHIAU BENG TEIK JP [DIR/CEO] 89,700 179,400 30,047 06 APR 2023 - 06 APR 2023 SIGN DATUK SERI CHIAU BENG TEIK JP [SSH] 89,700 179,400 30,047 06 APR 2023 - 06 APR 2023 SIGN DATUK SERI CHIAU BENG TEIK JP [SSH] 89,700 179,400 30,047 06 APR 2023 - 06 APR 2023 SIGN MCHIAU HAW CHOON [DIR/CEO] 89,700 179,400 30,947 06 APR 2023 - 06 APR 2023 SIGN MR CHIAU HAW CHOON [SISH] 89,700 179,400 30,947 06 APR 2023 - 06 APR 2023 SIGN MR PAN XIAOZHEN [SSH] 23,316 46,631 8,044 06 APR 2023 - 06 APR 2023 SIGN MR PAN XIAOZHEN [SSH] 23,316 46,631 8,044 06 APR 2023 - 06 APR 2023 SIGN MR VEN JIANHAU [SSH] 23,316 46,631 8,044	07 APR 2023 - 07 APR 2023	SERNKOU	MR LOW PENG SIAN @ CHUA PENG SIAN [DIR/CEO]	9,500	296,071	27.462		
06 APR 2023 - 06 APR 2023 SIGN DATO CHE HALIN BIN MOHD HASHIM [DIR/CEO] 3,000 6,000 1,035 06 APR 2023 - 06 APR 2023 SIGN DATUK SERI CHIAU BENG TEIK JP [DIR/CEO] 89,700 179,400 30,947 06 APR 2023 - 06 APR 2023 SIGN DATUK SERI CHIAU BENG TEIK JP [DIR/CEO] 89,700 179,400 30,947 06 APR 2023 - 06 APR 2023 SIGN DIVINE INVENTIONS SDN BHD [SSH] 89,700 179,400 30,947 06 APR 2023 - 06 APR 2023 SIGN MR CHIAU HAW CHOON [DIR/CEO] 89,700 179,400 30,947 06 APR 2023 - 06 APR 2023 SIGN MR CHIAU HAW CHOON [SSH] 89,700 179,400 30,947 06 APR 2023 - 06 APR 2023 SIGN MR CHIAU HAW CHOON [SSH] 23,316 46,631 8,044 06 APR 2023 - 06 APR 2023 SIGN MR CHIAU HAW CHOON [SSH] 23,316 46,631 8,044 06 APR 2023 - 06 APR 2023 SIGN MR WEN JANHULA [SSH] 23,316 46,631 8,044 07 APR 2023 - 06 APR 2023 SIGN XIAMEN JANEAU GROUP COL LTD [SSH] 23,316 46,631 8,047	07 APR 2023 - 07 APR 2023	SERNKOU	MR LOW PENG SIAN @ CHUA PENG SIAN [SSH]	9,500	296,071	27.462		
06 APR 2023 - 06 APR 2023 SIGN DATUK SERI CHIAU BENG TEIK JP [DIR/CEO] 89,700 179,400 30,947 06 APR 2023 - 06 APR 2023 SIGN DATUK SERI CHIAU BENG TEIK JP [SSH] 89,700 179,400 30,947 06 APR 2023 - 06 APR 2023 SIGN DIVINE INVENTIONS SON BHD [SSH] 89,700 179,400 30,472 06 APR 2023 - 06 APR 2023 SIGN GOLDENHOME LIVING CO. LTD [SSH] 89,700 179,400 30,472 06 APR 2023 - 06 APR 2023 SIGN MR CHIAU HAW CHOON [SISH] 89,700 179,400 30,947 06 APR 2023 - 06 APR 2023 SIGN MR CHIAU HAW CHOON [SSH] 89,700 179,400 30,947 06 APR 2023 - 06 APR 2023 SIGN MR PAN XIAOZHEN [SSH] 23,316 46,631 8,044 06 APR 2023 - 06 APR 2023 SIGN MR WEN JANHAU AI (SSH) 89,700 179,400 30,947 06 APR 2023 - 06 APR 2023 SIGN MR VEN JANHAU AI (SSH) 89,700 179,400 30,947 06 APR 2023 - 06 APR 2023 SIGN MR CHIAU HAW CHOON [SSH] 89,700 179,600 30,947 0	06 APR 2023 - 06 APR 2023	SIGN	CHIN HIN GROUP BERHAD [SSH]	89,700	179,400	30.947		
06 APR 2023 - 06 APR 2023 SIGN DATUK SERI CHIAU BENG TEIK JP [SSH] 89,700 179,400 30.947 06 APR 2023 - 06 APR 2023 SIGN DIVINE INVENTIONS SDN BHD [SSH] 89,700 179,400 30.947 06 APR 2023 - 06 APR 2023 SIGN GOLDENHOME LIVING CO. LTD [SSH] 23,316 46,631 8.044 06 APR 2023 - 06 APR 2023 SIGN MR CHIAU HAW CHOON [SSH] 89,700 179,400 30.947 06 APR 2023 - 06 APR 2023 SIGN MR CHIAU HAW CHOON [SSH] 89,700 179,400 30.947 06 APR 2023 - 06 APR 2023 SIGN MR PAN XIAOZHEN [SSH] 23,316 46,631 8.044 06 APR 2023 - 06 APR 2023 SIGN MR WEN JIANHUAI [SSH] 23,316 46,631 8.044 06 APR 2023 - 06 APR 2023 SIGN PP CHIN HIN REALTY SDN BHD [SSH] 89,700 179,400 30.947 06 APR 2023 - 07 APR 2023 SIGN XIAMEN JIANHAN GROUP CO. LTD [SSH] 23,316 46,631 8.044 07 APR 2023 - 07 APR 2023 SIME EMPLOYEES PROVIDENT FUND BOARD [SSH] 300 90,883 13.306	06 APR 2023 - 06 APR 2023	SIGN	DATO' CHE HALIN BIN MOHD HASHIM [DIR/CEO]	3,000	6,000	1.035		
06 APR 2023 - 06 APR 2023 SIGN DIVINE INVENTIONS SDN BHD [SSH] 89,700 179,400 30.947 06 APR 2023 - 06 APR 2023 SIGN GOLDENHOME LIVING CO. LTD [SSH] 23,316 46,631 8.044 06 APR 2023 - 06 APR 2023 SIGN MR CHIAU HAW CHOON [DIRCEC] 89,700 179,400 30.947 06 APR 2023 - 06 APR 2023 SIGN MR CHIAU HAW CHOON [SSH] 89,700 179,400 30.947 06 APR 2023 - 06 APR 2023 SIGN MR PAN XIAOZHEN [SSH] 23,316 46,631 8.044 06 APR 2023 - 06 APR 2023 SIGN MR PAN XIAOZHEN [SSH] 23,316 46,631 8.044 06 APR 2023 - 06 APR 2023 SIGN MR VEN JIANHUA [SSH] 23,316 46,631 8.044 06 APR 2023 - 06 APR 2023 SIGN PP CHIN HIN REALITY SDN BHD [SSH] 23,316 46,631 8.044 07 APR 2023 - 07 APR 2023 SIME EMPLOYEES PROVIDENT FUND BOARD [SSH] 300 90,683 13.306 07 APR 2023 - 07 APR 2023 SIME AMANAHARYA TRUSTEES BERHAD - AMANAH SAHAM 4,840 2,551,526 37.833 0								
06 APR 2023 - 06 APR 2023 SIGN GOLDENHOME LIVING CO. LTD [SSH] 23,316 46,631 8,044 06 APR 2023 - 06 APR 2023 SIGN MR CHIAU HAW CHOON [DIR/CEO] 89,700 179,400 30,947 06 APR 2023 - 06 APR 2023 SIGN MR CHIAU HAW CHOON [SSH] 89,700 179,400 30,947 06 APR 2023 - 06 APR 2023 SIGN MR PAN NIAOZHEN [SSH] 23,316 46,631 8,044 06 APR 2023 - 06 APR 2023 SIGN MR WEN JIANHUAI [SSH] 23,316 46,631 8,044 06 APR 2023 - 06 APR 2023 SIGN MR WEN JIANHUAI [SSH] 23,316 46,631 8,044 06 APR 2023 - 06 APR 2023 SIGN PP CHIN HIN REALTY SDN BHD [SSH] 23,316 46,631 8,044 07 APR 2023 - 06 APR 2023 SIME EMPLOYEES PROVIDENT FUND BOARD [SSH] 300 96,883 13,306 07 APR 2023 - 07 APR 2023 SIME EMPLOYEES PROVIDENT FUND BOARD [SSH] 4,38 2,561,526 37,583 07 APR 2023 - 07 APR 2023 SIMEPLT EMPLOYEES PROVIDENT FUND BOARD [SSH] 123 99,532 14,453 11								
06 APR 2023 - 06 APR 2023 SIGN MR CHIAU HAW CHOON [DIR/CEO] 89,700 179,400 30,947 06 APR 2023 - 06 APR 2023 SIGN MR CHIAU HAW CHOON [SSH] 89,700 179,400 30,947 06 APR 2023 - 06 APR 2023 SIGN MR PAN XIAOZHEN [SSH] 23,316 46,631 8.044 06 APR 2023 - 06 APR 2023 SIGN MR WEN JIANHUAI [SSH] 23,316 46,631 8.044 06 APR 2023 - 06 APR 2023 SIGN PP CHIN HIN REALTY SDN BHD [SSH] 89,700 179,400 30,947 06 APR 2023 - 06 APR 2023 SIGN XIAMEN JIANPAN GROUP COL LTD [SSH] 23,316 46,631 8.044 07 APR 2023 - 07 APR 2023 SIME EMPLOYEES PROVIDENT FUND BOARD [SSH] 300 906,883 13,306 07 APR 2023 - 07 APR 2023 SIME AMANAHRAYA TRUSTEES BERHAD - AMANAH SAHAM 4,840 2,561,526 37,583 07 APR 2023 - 07 APR 2023 SIMEPLT EMPLOYEES PROVIDENT FUND BOARD [SSH] 123 99,532 14,453 11 APR 2023 - 11 APR 2023 SIMEPROP EMPLOYEES PROVIDENT FUND BOARD [SSH] -5,016 604,052 8,882								
06 APR 2023 - 06 APR 2023 SIGN MR CHIAU HAW CHOON [SSH] 89,700 179,400 30,947 06 APR 2023 - 06 APR 2023 SIGN MR PAN XIAOZHEN [SSH] 23,316 46,631 8.044 06 APR 2023 - 06 APR 2023 SIGN MR WEN JIANHULAI [SSH] 23,316 46,631 8.044 06 APR 2023 - 06 APR 2023 SIGN PP CHIN HIN REALTY SDN BHD [SSH] 89,700 179,400 30,947 06 APR 2023 - 06 APR 2023 SIGN XIAMEN JIANPAN GROUP COL LTD [SSH] 23,316 46,631 8.044 07 APR 2023 - 07 APR 2023 SIME EMPLOYEES PROVIDENT FUND BOARD [SSH] 300 906,883 13,306 07 APR 2023 - 07 APR 2023 SIME EMPLOYEES PROVIDENT FUND BOARD [SSH] 300 906,883 13,306 07 APR 2023 - 06 APR 2023 SIME AMANAHRAYA TRUSTEES BERHAD - AMANAH SAHAM 4,838 2,561,526 37,583 07 APR 2023 - 07 APR 2023 SIMEPLT EMPLOYEES PROVIDENT FUND BOARD [SSH] 123 999,532 14,453 11 APR 2023 - 11 APR 2023 SIMEPROP EMPLOYEES PROVIDENT FUND BOARD [SSH] -1,185 609,069 8,956				-	-			
06 APR 2023 - 06 APR 2023 SIGN MR PAN XIAOZHEN [SSH] 23,316 46,631 8.044 06 APR 2023 - 06 APR 2023 SIGN MR WEN JIANHUAI [SSH] 23,316 46,631 8.044 06 APR 2023 - 06 APR 2023 SIGN PP CHIN HIN REALTY SDN BHD [SSH] 89,700 179,400 30,947 06 APR 2023 - 06 APR 2023 SIGN XIAMEN JIANPAN GROUP CO. LTD [SSH] 23,316 46,631 8.044 07 APR 2023 - 07 APR 2023 SIME EMPLOYEES PROVIDENT FUND BOARD [SSH] 300 906,883 13.306 07 APR 2023 - 07 APR 2023 SIME AMANAHRAYA TRUSTEES BERHAD - AMANAH SAHAM 4,338 2,565,864 37.647 06 APR 2023 - 06 APR 2023 SIME AMANAHRAYA TRUSTEES BERHAD - AMANAH SAHAM 4,840 2,561,526 37.583 07 APR 2023 - 07 APR 2023 SIMEPROP EMPLOYEES PROVIDENT FUND BOARD [SSH] 123 999,532 14,453 11 APR 2023 - 11 APR 2023 SIMEPROP EMPLOYEES PROVIDENT FUND BOARD [SSH] -5,016 604,052 8.882 10 APR 2023 - 07 APR 2023 SIMEPROP EMPLOYEES PROVIDENT FUND BOARD [SSH] -1,185 609,06								
06 APR 2023 - 06 APR 2023 SIGN MR WEN JIANHUAI [SSH] 23,316 46,631 8,044 06 APR 2023 - 06 APR 2023 SIGN PP CHIN HIN REALTY SDN BHD [SSH] 89,700 179,400 30,947 06 APR 2023 - 06 APR 2023 SIGN XIAMEN JIANPAN GROUP CO. LTD [SSH] 23,316 46,631 8,044 07 APR 2023 - 07 APR 2023 SIME EMPLOYEES PROVIDENT FUND BOARD [SSH] 300 906,883 13,306 07 APR 2023 - 07 APR 2023 SIME AMANAHRAYA TRUSTEES BERHAD - AMANAH SAHAM 4,338 2,565,864 37,647 06 APR 2023 - 06 APR 2023 SIME AMANAHRAYA TRUSTEES BERHAD - AMANAH SAHAM 4,840 2,561,526 37,583 07 APR 2023 - 07 APR 2023 SIMEPLT EMPLOYEES PROVIDENT FUND BOARD [SSH] 123 999,532 14,453 11 APR 2023 - 11 APR 2023 SIMEPROP EMPLOYEES PROVIDENT FUND BOARD [SSH] -5,016 604,052 8,882 10 APR 2023 - 10 APR 2023 SIMEPROP EMPLOYEES PROVIDENT FUND BOARD [SSH] -1,185 609,069 8,956 17 APR 2023 - 13 APR 2023 SKPRES KUMPULAN WANG PERSARAAN (DIPERBADANKAN) [SSH] 225<								
06 APR 2023 - 06 APR 2023 SIGN XIAMEN JIANPAN GROUP CO. LTD [SSH] 23,316 46,631 8.044 07 APR 2023 - 07 APR 2023 SIME EMPLOYEES PROVIDENT FUND BOARD [SSH] 300 906,883 13.306 07 APR 2023 - 07 APR 2023 SIME AMANAHRAYA TRUSTEES BERHAD - AMANAH SAHAM 4,338 2,565,864 37,647 06 APR 2023 - 06 APR 2023 SIME AMANAHRAYA TRUSTEES BERHAD - AMANAH SAHAM 4,840 2,561,526 37,583 07 APR 2023 - 07 APR 2023 SIME EMPLOYEES PROVIDENT FUND BOARD [SSH] 123 999,532 14,453 11 APR 2023 - 11 APR 2023 SIMEPROP EMPLOYEES PROVIDENT FUND BOARD [SSH] -5,016 604,052 8.882 10 APR 2023 - 10 APR 2023 SIMEPROP EMPLOYEES PROVIDENT FUND BOARD [SSH] -1,185 609,069 8.956 07 APR 2023 - 10 APR 2023 SIMEPROP EMPLOYEES PROVIDENT FUND BOARD [SSH] -6,000 610,254 8.974 13 APR 2023 - 13 APR 2023 SKPRES KUMPULAN WANG PERSARAN (DIPERBADANKAN) [SSH] 25 130,801 8.372 10 APR 2023 - 10 APR 2023 SKPRES EMPLOYEES PROVIDENT FUND BOARD [SSH] 105<					-			
07 APR 2023 - 07 APR 2023 SIME EMPLOYEES PROVIDENT FUND BOARD [SSH] 300 906,883 13.306 07 APR 2023 - 07 APR 2023 SIME AMANAHRAYA TRUSTEES BERHAD - AMANAH SAHAM 4,338 2,565,864 37.647 06 APR 2023 - 06 APR 2023 SIME AMANAHRAYA TRUSTEES BERHAD - AMANAH SAHAM 4,840 2,561,526 37.583 07 APR 2023 - 07 APR 2023 SIMEPLT EMPLOYEES PROVIDENT FUND BOARD [SSH] 123 999,532 14.453 11 APR 2023 - 11 APR 2023 SIMEPROP EMPLOYEES PROVIDENT FUND BOARD [SSH] -5,016 604,052 8.882 10 APR 2023 - 10 APR 2023 SIMEPROP EMPLOYEES PROVIDENT FUND BOARD [SSH] -1,185 609,069 8.956 07 APR 2023 - 07 APR 2023 SIMEPROP EMPLOYEES PROVIDENT FUND BOARD [SSH] -6,000 610,254 8.974 13 APR 2023 - 13 APR 2023 SKPRES KUMPULAN WANG PERSARAN (DIPERBADANKAN) [SSH] 225 130,801 8.357 10 APR 2023 - 10 APR 2023 SKPRES EMPLOYEES PROVIDENT FUND BOARD [SSH] 195 130,576 8.357 06 APR 2023 - 10 APR 2023 SSPETIA EMPLOYEES PROVIDENT FUND BOARD [SS	06 APR 2023 - 06 APR 2023	SIGN	PP CHIN HIN REALTY SDN BHD [SSH]	89,700	179,400	30.947		
07 APR 2023 - 07 APR 2023 SIME AMANAHRAYA TRUSTEES BERHAD - AMANAH SAHAM 4,338 2,565,864 37,647 06 APR 2023 - 06 APR 2023 SIME AMANAHRAYA TRUSTEES BERHAD - AMANAH SAHAM 4,840 2,561,526 37,583 07 APR 2023 - 07 APR 2023 SIMEPLT EMPLOYEES PROVIDENT FUND BOARD [SSH] 123 999,532 14,453 11 APR 2023 - 11 APR 2023 SIMEPROP EMPLOYEES PROVIDENT FUND BOARD [SSH] -5,016 604,052 8.882 10 APR 2023 - 10 APR 2023 SIMEPROP EMPLOYEES PROVIDENT FUND BOARD [SSH] -1,185 609,069 8.956 07 APR 2023 - 10 APR 2023 SIMEPROP EMPLOYEES PROVIDENT FUND BOARD [SSH] -6,000 610,254 8.974 13 APR 2023 - 10 APR 2023 SKPRES KUMPULAN WANG PERSARAAN (DIPERBADANKAN) [SSH] 225 130,801 8.372 10 APR 2023 - 10 APR 2023 SKPRES KUMPULAN WANG PERSARAAN (DIPERBADANKAN) [SSH] 95 130,576 8.357 06 APR 2023 - 10 APR 2023 SKPRES KUMPULAW WANG PERSARAAN (DIPERBADANKAN) [SSH] 95 130,576 8.357 06 APR 2023 - 10 APR 2023 SKPRES KUMPULYEES PROVID	06 APR 2023 - 06 APR 2023	SIGN	XIAMEN JIANPAN GROUP CO. LTD [SSH]	23,316	46,631	8.044		
BUMIPUTERA [SSH]	07 APR 2023 - 07 APR 2023	SIME	EMPLOYEES PROVIDENT FUND BOARD [SSH]	300	906,883	13.306		
06 APR 2023 - 06 APR 2023 SIME AMANAHRAYA TRUSTEES BERHAD - AMANAH SAHAM 4,840 2,561,526 37.583 07 APR 2023 - 07 APR 2023 SIMEPLT EMPLOYEES PROVIDENT FUND BOARD [SSH] 123 999,532 14.453 11 APR 2023 - 11 APR 2023 SIMEPROP EMPLOYEES PROVIDENT FUND BOARD [SSH] -5,016 604,052 8.882 10 APR 2023 - 10 APR 2023 SIMEPROP EMPLOYEES PROVIDENT FUND BOARD [SSH] -1,185 609,069 8.956 07 APR 2023 - 07 APR 2023 SIMEPROP EMPLOYEES PROVIDENT FUND BOARD [SSH] -6,000 610,254 8.974 13 APR 2023 - 13 APR 2023 SKPRES KUMPULAN WANG PERSARAAN (DIPERBADANKAN) [SSH] 225 130,801 8.372 11 APR 2023 - 10 APR 2023 SKPRES EMPLOYEES PROVIDENT FUND BOARD [SSH] 105 107,683 6.892 10 APR 2023 - 10 APR 2023 SKPRES EMPLOYEES PROVIDENT FUND BOARD [SSH] 282 107,578 6.886 10 APR 2023 - 10 APR 2023 SPSETIA EMPLOYEES PROVIDENT FUND BOARD [SSH] -486 239505 5.877 07 APR 2023 - 07 APR 2023 SRIGGE DATO 'KHOO YIK CHOU [DIR/CEO]	07 APR 2023 - 07 APR 2023	SIME		4,338	2,565,864	37.647		
07 APR 2023 - 07 APR 2023 SIMEPLT EMPLOYEES PROVIDENT FUND BOARD [SSH] 123 999,532 14.453 11 APR 2023 - 11 APR 2023 SIMEPROP EMPLOYEES PROVIDENT FUND BOARD [SSH] -5,016 604,052 8.882 10 APR 2023 - 10 APR 2023 SIMEPROP EMPLOYEES PROVIDENT FUND BOARD [SSH] -1,185 609,069 8.956 07 APR 2023 - 07 APR 2023 SIMEPROP EMPLOYEES PROVIDENT FUND BOARD [SSH] -6,000 610,254 8.974 13 APR 2023 - 13 APR 2023 SKPRES KUMPULAN WANG PERSARAAN (DIPERBADANKAN) [SSH] 225 130,801 8.372 11 APR 2023 - 11 APR 2023 SKPRES EMPLOYEES PROVIDENT FUND BOARD [SSH] 105 107,683 6.892 10 APR 2023 - 10 APR 2023 SKPRES EMPLOYEES PROVIDENT FUND BOARD [SSH] 282 107,578 6.886 10 APR 2023 - 10 APR 2023 SKPRES EMPLOYEES PROVIDENT FUND BOARD [SSH] -486 239505 5.877 07 APR 2023 - 10 APR 2023 SPSETIA EMPLOYEES PROVIDENT FUND BOARD [SSH] -486 239505 5.877 07 APR 2023 - 10 APR 2023 SRIDGE DATO' KHOO YIK CHOU [DIR/CEO] -	06 APR 2023 - 06 APR 2023	SIME		4,840	2,561,526	37.583		
11 APR 2023 - 11 APR 2023 SIMEPROP EMPLOYEES PROVIDENT FUND BOARD [SSH] -5,016 604,052 8.882 10 APR 2023 - 10 APR 2023 SIMEPROP EMPLOYEES PROVIDENT FUND BOARD [SSH] -1,185 609,069 8.956 10 APR 2023 - 07 APR 2023 SIMEPROP EMPLOYEES PROVIDENT FUND BOARD [SSH] -6,000 610,254 8.974 13 APR 2023 - 13 APR 2023 SKPRES KUMPULAN WANG PERSARAAN (DIPERBADANKAN) [SSH] 225 130,801 8.372 11 APR 2023 - 11 APR 2023 SKPRES EMPLOYEES PROVIDENT FUND BOARD [SSH] 105 107,683 6.892 10 APR 2023 - 10 APR 2023 SKPRES KUMPULAN WANG PERSARAAN (DIPERBADANKAN) [SSH] 95 130,576 8.357 16 APR 2023 - 06 APR 2023 SKPRES EMPLOYEES PROVIDENT FUND BOARD [SSH] 282 107,578 6.886 10 APR 2023 - 10 APR 2023 SPSETIA EMPLOYEES PROVIDENT FUND BOARD [SSH] -486 239505 5.877 17 APR 2023 - 07 APR 2023 SPSETIA EMPLOYEES PROVIDENT FUND BOARD [SSH] -282 239,991 5.889 10 APR 2023 - 10 APR 2023 SRIDGE DATO KHOO YIK CHOU [DIR/CEO] -834 9,721 4.78 17 APR 2023 - 11 APR 2023 SUNCON EMPLOYEES PROVIDENT FUND BOARD [SSH] -7,890 67,527 7.167 11 APR 2023 - 11 APR 2023 SUNCON EMPLOYEES PROVIDENT FUND BOARD [SSH] 12 125,023 9.697 10 APR 2023 - 10 APR 2023 SUNCON EMPLOYEES PROVIDENT FUND BOARD [SSH] 176 125,011 9.696 10 APR 2023 - 10 APR 2023 SUNCON EMPLOYEES PROVIDENT FUND BOARD [SSH] 176 125,011 9.696 10 APR 2023 - 06 APR 2023 SUNCON EMPLOYEES PROVIDENT FUND BOARD [SSH] 100 124,835 9.682 10 APR 2023 - 11 APR 2023 SUNCON EMPLOYEES PROVIDENT FUND BOARD [SSH] 176 125,011 9.696 10 APR 2023 - 11 APR 2023 SUNCON EMPLOYEES PROVIDENT FUND BOARD [SSH] 176 125,011 9.696 10 APR 2023 - 11 APR 2023 SUNCON EMPLOYEES PROVIDENT FUND BOARD [SSH] 176 124,735 9.674 11 APR 2023 - 11 APR 2023 SUNCON EMPLOYEES PROVIDENT FUND BOARD [SSH] 176 124,735 9.674 11 APR 2023 - 11 APR 2023 SUNCON EMPLOYEES PROVIDENT FUND BOARD [SSH] 177			BUMIPUTERA [SSH]					
10 APR 2023 - 10 APR 2023 SIMEPROP EMPLOYEES PROVIDENT FUND BOARD [SSH] -1,185 609,069 8.956 13 APR 2023 - 07 APR 2023 SIMEPROP EMPLOYEES PROVIDENT FUND BOARD [SSH] -6,000 610,254 8.974 13 APR 2023 - 13 APR 2023 SKPRES KUMPULAN WANG PERSARAAN (DIPERBADANKAN) [SSH] 225 130,801 8.372 11 APR 2023 - 11 APR 2023 SKPRES EMPLOYEES PROVIDENT FUND BOARD [SSH] 105 107,683 6.892 10 APR 2023 - 10 APR 2023 SKPRES KUMPULAN WANG PERSARAAN (DIPERBADANKAN) [SSH] 95 130,576 8.357 10 APR 2023 - 06 APR 2023 SKPRES EMPLOYEES PROVIDENT FUND BOARD [SSH] 282 107,578 6.886 10 APR 2023 - 10 APR 2023 SPSETIA EMPLOYEES PROVIDENT FUND BOARD [SSH] -486 239505 5.877 10 APR 2023 - 07 APR 2023 SPSETIA EMPLOYEES PROVIDENT FUND BOARD [SSH] -282 239,991 5.889 10 APR 2023 - 10 APR 2023 SRIDGE DATO KHOO YIK CHOU [DIR/CEO] -834 9,721 4.78 10 APR 2023 - 11 APR 2023 SUNCON EMPLOYEES PROVIDENT FUND BOARD [SSH] 12 125,023 9.697 10 APR 2023 - 10 APR 2023 SUNCON EMPLOYEES PROVIDENT FUND BOARD [SSH] 176 125,011 9.696 10 APR 2023 - 10 APR 2023 SUNCON EMPLOYEES PROVIDENT FUND BOARD [SSH] 176 125,011 9.696 10 APR 2023 - 06 APR 2023 SUNCON EMPLOYEES PROVIDENT FUND BOARD [SSH] 100 124,835 9.682 10 APR 2023 - 05 APR 2023 SUNCON EMPLOYEES PROVIDENT FUND BOARD [SSH] 100 124,835 9.682 10 APR 2023 - 11 APR 2023 SUNCON EMPLOYEES PROVIDENT FUND BOARD [SSH] 100 124,835 9.682 10 APR 2023 - 11 APR 2023 SUNCON EMPLOYEES PROVIDENT FUND BOARD [SSH] 176 125,011 9.696 10 APR 2023 - 11 APR 2023 SUNCON EMPLOYEES PROVIDENT FUND BOARD [SSH] 100 124,835 9.682 10 APR 2023 - 11 APR 2023 SUNCON EMPLOYEES PROVIDENT FUND BOARD [SSH] 100 124,835 9.682 11 APR 2023 - 11 APR 2023 SUNCON EMPLOYEES PROVIDENT FUND BOARD [SSH] 177 520,802 15.21 12 APR 2023 - 12 APR 2023 SUNREIT EMPLOYEES PROVIDENT FUND BOARD [SSH] 177 520,					-			
07 APR 2023 - 07 APR 2023 SIMEPROP EMPLOYEES PROVIDENT FUND BOARD [SSH] -6,000 610,254 8.974 13 APR 2023 - 13 APR 2023 SKPRES KUMPULAN WANG PERSARAAN (DIPERBADANKAN) [SSH] 225 130,801 8.372 11 APR 2023 - 11 APR 2023 SKPRES EMPLOYEES PROVIDENT FUND BOARD [SSH] 105 107,683 6.892 10 APR 2023 - 10 APR 2023 SKPRES KUMPULAN WANG PERSARAAN (DIPERBADANKAN) [SSH] 95 130,576 8.357 06 APR 2023 - 06 APR 2023 SKPRES EMPLOYEES PROVIDENT FUND BOARD [SSH] 282 107,578 6.886 10 APR 2023 - 10 APR 2023 SPSETIA EMPLOYEES PROVIDENT FUND BOARD [SSH] -486 239505 5.877 07 APR 2023 - 07 APR 2023 SPSETIA EMPLOYEES PROVIDENT FUND BOARD [SSH] -282 239,991 5.889 10 APR 2023 - 10 APR 2023 SRIDGE DATO' KHOO YIK CHOU [DIR/CEO] -834 9,721 4.78 07 APR 2023 - 11 APR 2023 SUNCON EMPLOYEES PROVIDENT FUND BOARD [SSH] 12 125,023 9.697 10 APR 2023 - 10 APR 2023 SUNCON EMPLOYEES PROVIDENT FUND BOARD [SSH] 17 <td></td> <td></td> <td></td> <td></td> <td></td> <td></td>								
13 APR 2023 - 13 APR 2023 SKPRES KUMPULAN WANG PERSARAAN (DIPERBADANKAN) [SSH] 225 130,801 8.372 11 APR 2023 - 11 APR 2023 SKPRES EMPLOYEES PROVIDENT FUND BOARD [SSH] 105 107,683 6.892 10 APR 2023 - 10 APR 2023 SKPRES KUMPULAN WANG PERSARAAN (DIPERBADANKAN) [SSH] 95 130,576 8.357 10 APR 2023 - 06 APR 2023 SKPRES EMPLOYEES PROVIDENT FUND BOARD [SSH] 282 107,578 6.886 10 APR 2023 - 10 APR 2023 SPSETIA EMPLOYEES PROVIDENT FUND BOARD [SSH] -486 239505 5.877 10 APR 2023 - 07 APR 2023 SPSETIA EMPLOYEES PROVIDENT FUND BOARD [SSH] -282 239,991 5.889 10 APR 2023 - 10 APR 2023 SRIDGE DATO KHOO YIK CHOU [DIR/CEO] -834 9,721 4.78 17 APR 2023 - 12 APR 2023 SUNCON EMPLOYEES PROVIDENT FUND BOARD [SSH] -7,890 67,527 7.167 11 APR 2023 - 11 APR 2023 SUNCON EMPLOYEES PROVIDENT FUND BOARD [SSH] 12 125,023 9.697 10 APR 2023 - 10 APR 2023 SUNCON EMPLOYEES PROVIDENT FUND BOARD [SSH] 176 125,011 9.696 10 APR 2023 - 06 APR 2023 SUNCON EMPLOYEES PROVIDENT FUND BOARD [SSH] 100 124,835 9.682 15 APR 2023 - 05 APR 2023 SUNCON EMPLOYEES PROVIDENT FUND BOARD [SSH] 100 124,835 9.682 15 APR 2023 - 11 APR 2023 SUNCON EMPLOYEES PROVIDENT FUND BOARD [SSH] 166 124,735 9.674 11 APR 2023 - 11 APR 2023 SUNCON EMPLOYEES PROVIDENT FUND BOARD [SSH] 17 520,802 15.21 12 APR 2023 - 11 APR 2023 SUNREIT EMPLOYEES PROVIDENT FUND BOARD [SSH] 17 520,802 15.21 12 APR 2023 - 12 APR 2023 SUNREIT EMPLOYEES PROVIDENT FUND BOARD [SSH] 17 520,802 15.21 12 APR 2023 - 12 APR 2023 SUNREIT EMPLOYEES PROVIDENT FUND BOARD [SSH] 17 520,802 15.21 12 APR 2023 - 12 APR 2023 SUNREIT EMPLOYEES PROVIDENT FUND BOARD [SSH] 17 520,802 15.21 12 APR 2023 - 12 APR 2023 SUNREIT EMPLOYEES PROVIDENT FUND BOARD [SSH] 17 520,802 15.21 12 APR 2023 - 12 APR 2023 SUNREIT EMPLOYEES PROVIDENT FUND BOARD [SSH] 17 520,802 15.2				1				
11 APR 2023 - 11 APR 2023 SKPRES EMPLOYEES PROVIDENT FUND BOARD [SSH] 105 107,683 6.892 10 APR 2023 - 10 APR 2023 SKPRES KUMPULAN WANG PERSARAAN (DIPERBADANKAN) [SSH] 95 130,576 8.357 06 APR 2023 - 06 APR 2023 SKPRES EMPLOYEES PROVIDENT FUND BOARD [SSH] 282 107,578 6.886 10 APR 2023 - 10 APR 2023 SPSETIA EMPLOYEES PROVIDENT FUND BOARD [SSH] -486 239505 5.877 07 APR 2023 - 07 APR 2023 SPSETIA EMPLOYEES PROVIDENT FUND BOARD [SSH] -282 239,991 5.889 10 APR 2023 - 10 APR 2023 SRIDGE DATO' KHOO YIK CHOU [DIR/CEO] -834 9,721 4.78 07 APR 2023 - 12 APR 2023 STRAITS ANG TUN YOUNG [SSH] -7,890 67,527 7.167 11 APR 2023 - 11 APR 2023 SUNCON EMPLOYEES PROVIDENT FUND BOARD [SSH] 12 125,023 9,697 10 APR 2023 - 10 APR 2023 SUNCON EMPLOYEES PROVIDENT FUND BOARD [SSH] 176 125,011 9,696 06 APR 2023 - 06 APR 2023 SUNCON EMPLOYEES PROVIDENT FUND BOARD [SSH] 10 124,835				1				
10 APR 2023 - 10 APR 2023 SKPRES KUMPULAN WANG PERSARAAN (DIPERBADANKAN) [SSH] 95 130,576 8.357 06 APR 2023 - 06 APR 2023 SKPRES EMPLOYEES PROVIDENT FUND BOARD [SSH] 282 107,578 6.886 10 APR 2023 - 10 APR 2023 SPSETIA EMPLOYEES PROVIDENT FUND BOARD [SSH] -486 239505 5.877 07 APR 2023 - 07 APR 2023 SPSETIA EMPLOYEES PROVIDENT FUND BOARD [SSH] -282 239,991 5.889 10 APR 2023 - 10 APR 2023 SRIDGE DATO' KHOO YIK CHOU [DIR/CEO] -834 9,721 4.78 07 APR 2023 - 12 APR 2023 STRAITS ANG TUN YOUNG [SSH] -7,890 67,527 7.167 11 APR 2023 - 11 APR 2023 SUNCON EMPLOYEES PROVIDENT FUND BOARD [SSH] 12 125,023 9,697 10 APR 2023 - 10 APR 2023 SUNCON EMPLOYEES PROVIDENT FUND BOARD [SSH] 176 125,011 9,696 06 APR 2023 - 06 APR 2023 SUNCON EMPLOYEES PROVIDENT FUND BOARD [SSH] 100 124,835 9,682 05 APR 2023 - 05 APR 2023 SUNCON EMPLOYEES PROVIDENT FUND BOARD [SSH] 166 124,735								
06 APR 2023 - 06 APR 2023 SKPRES EMPLOYEES PROVIDENT FUND BOARD [SSH] 282 107,578 6.886 10 APR 2023 - 10 APR 2023 SPSETIA EMPLOYEES PROVIDENT FUND BOARD [SSH] -486 239505 5.877 07 APR 2023 - 07 APR 2023 SPSETIA EMPLOYEES PROVIDENT FUND BOARD [SSH] -282 239,991 5.889 10 APR 2023 - 10 APR 2023 SRIDGE DATO' KHOO YIK CHOU [DIR/CEO] -834 9,721 4.78 07 APR 2023 - 12 APR 2023 STRAITS ANG TUN YOUNG [SSH] -7,890 67,527 7.167 11 APR 2023 - 11 APR 2023 SUNCON EMPLOYEES PROVIDENT FUND BOARD [SSH] 12 125,023 9.697 10 APR 2023 - 06 APR 2023 SUNCON EMPLOYEES PROVIDENT FUND BOARD [SSH] 176 125,011 9.696 06 APR 2023 - 06 APR 2023 SUNCON EMPLOYEES PROVIDENT FUND BOARD [SSH] 100 124,835 9.682 05 APR 2023 - 05 APR 2023 SUNCON EMPLOYEES PROVIDENT FUND BOARD [SSH] 166 124,735 9.674 11 APR 2023 - 11 APR 2023 SUNREIT EMPLOYEES PROVIDENT FUND BOARD [SSH] 17 520,802								
10 APR 2023 - 10 APR 2023 SPSETIA EMPLOYEES PROVIDENT FUND BOARD [SSH] -486 239505 5.877 07 APR 2023 - 07 APR 2023 SPSETIA EMPLOYEES PROVIDENT FUND BOARD [SSH] -282 239,991 5.889 10 APR 2023 - 10 APR 2023 SRIDGE DATO' KHOO YIK CHOU [DIR/CEO] -834 9,721 4.78 07 APR 2023 - 12 APR 2023 STRAITS ANG TUN YOUNG [SSH] -7,890 67,527 7.167 11 APR 2023 - 11 APR 2023 SUNCON EMPLOYEES PROVIDENT FUND BOARD [SSH] 12 125,023 9.697 10 APR 2023 - 10 APR 2023 SUNCON EMPLOYEES PROVIDENT FUND BOARD [SSH] 176 125,011 9.696 06 APR 2023 - 06 APR 2023 SUNCON EMPLOYEES PROVIDENT FUND BOARD [SSH] 100 124,835 9.682 05 APR 2023 - 05 APR 2023 SUNCON EMPLOYEES PROVIDENT FUND BOARD [SSH] 166 124,735 9.674 11 APR 2023 - 11 APR 2023 SUNREIT EMPLOYEES PROVIDENT FUND BOARD [SSH] 17 520,802 15.21 12 APR 2023 - 12 APR 2023 SUNREIT KUMPULAN WANG PERSARAAN (DIPERBADANKAN) -22 197,947			, ,,,,,,,,,,,,,,,,,,,,,,,,,,,,,,,,,,,,,		1			
07 APR 2023 - 07 APR 2023 SPSETIA EMPLOYEES PROVIDENT FUND BOARD [SSH] -282 239,991 5.889 10 APR 2023 - 10 APR 2023 SRIDGE DATO' KHOO YIK CHOU [DIR/CEO] -834 9,721 4.78 07 APR 2023 - 12 APR 2023 STRAITS ANG TUN YOUNG [SSH] -7,890 67,527 7.167 11 APR 2023 - 11 APR 2023 SUNCON EMPLOYEES PROVIDENT FUND BOARD [SSH] 12 125,023 9.697 10 APR 2023 - 10 APR 2023 SUNCON EMPLOYEES PROVIDENT FUND BOARD [SSH] 176 125,011 9.696 06 APR 2023 - 06 APR 2023 SUNCON EMPLOYEES PROVIDENT FUND BOARD [SSH] 100 124,835 9.682 05 APR 2023 - 05 APR 2023 SUNCON EMPLOYEES PROVIDENT FUND BOARD [SSH] 166 124,735 9.674 11 APR 2023 - 11 APR 2023 SUNREIT EMPLOYEES PROVIDENT FUND BOARD [SSH] 17 520,802 15.21 12 APR 2023 - 12 APR 2023 SUNREIT KUMPULAN WANG PERSARAAN (DIPERBADANKAN) -22 197,947 5.78					1			
07 APR 2023 - 12 APR 2023 STRAITS ANG TUN YOUNG [SSH] -7,890 67,527 7.167 11 APR 2023 - 11 APR 2023 SUNCON EMPLOYEES PROVIDENT FUND BOARD [SSH] 12 125,023 9.697 10 APR 2023 - 10 APR 2023 SUNCON EMPLOYEES PROVIDENT FUND BOARD [SSH] 176 125,011 9.696 06 APR 2023 - 06 APR 2023 SUNCON EMPLOYEES PROVIDENT FUND BOARD [SSH] 100 124,835 9.682 05 APR 2023 - 05 APR 2023 SUNCON EMPLOYEES PROVIDENT FUND BOARD [SSH] 166 124,735 9.674 11 APR 2023 - 11 APR 2023 SUNREIT EMPLOYEES PROVIDENT FUND BOARD [SSH] 17 520,802 15.21 12 APR 2023 - 12 APR 2023 SUNREIT KUMPULAN WANG PERSARAAN (DIPERBADANKAN) -22 197,947 5.78		SPSETIA	EMPLOYEES PROVIDENT FUND BOARD [SSH]	-282		5.889		
11 APR 2023 - 11 APR 2023 SUNCON EMPLOYEES PROVIDENT FUND BOARD [SSH] 12 125,023 9.697 10 APR 2023 - 10 APR 2023 SUNCON EMPLOYEES PROVIDENT FUND BOARD [SSH] 176 125,011 9.696 06 APR 2023 - 06 APR 2023 SUNCON EMPLOYEES PROVIDENT FUND BOARD [SSH] 100 124,835 9.682 05 APR 2023 - 05 APR 2023 SUNCON EMPLOYEES PROVIDENT FUND BOARD [SSH] 166 124,735 9.674 11 APR 2023 - 11 APR 2023 SUNREIT EMPLOYEES PROVIDENT FUND BOARD [SSH] 17 520,802 15.21 12 APR 2023 - 12 APR 2023 SUNREIT KUMPULAN WANG PERSARAAN (DIPERBADANKAN) -22 197,947 5.78	10 APR 2023 - 10 APR 2023	SRIDGE	DATO' KHOO YIK CHOU [DIR/CEO]	-834	9,721	4.78		
10 APR 2023 - 10 APR 2023 SUNCON EMPLOYEES PROVIDENT FUND BOARD [SSH] 176 125,011 9.696 06 APR 2023 - 06 APR 2023 SUNCON EMPLOYEES PROVIDENT FUND BOARD [SSH] 100 124,835 9.682 05 APR 2023 - 05 APR 2023 SUNCON EMPLOYEES PROVIDENT FUND BOARD [SSH] 166 124,735 9.674 11 APR 2023 - 11 APR 2023 SUNREIT EMPLOYEES PROVIDENT FUND BOARD [SSH] 17 520,802 15.21 12 APR 2023 - 12 APR 2023 SUNREIT KUMPULAN WANG PERSARAAN (DIPERBADANKAN) ('KWAP') [SSH] -22 197,947 5.78	07 APR 2023 - 12 APR 2023	STRAITS	ANG TUN YOUNG [SSH]	-7,890	67,527	7.167		
06 APR 2023 - 06 APR 2023 SUNCON EMPLOYEES PROVIDENT FUND BOARD [SSH] 100 124,835 9.682 05 APR 2023 - 05 APR 2023 SUNCON EMPLOYEES PROVIDENT FUND BOARD [SSH] 166 124,735 9.674 11 APR 2023 - 11 APR 2023 SUNREIT EMPLOYEES PROVIDENT FUND BOARD [SSH] 17 520,802 15.21 12 APR 2023 - 12 APR 2023 SUNREIT KUMPULAN WANG PERSARAAN (DIPERBADANKAN) ("KWAP") [SSH] -22 197,947 5.78	11 APR 2023 - 11 APR 2023	SUNCON	EMPLOYEES PROVIDENT FUND BOARD [SSH]	12	125,023	9.697		
05 APR 2023 - 05 APR 2023 SUNCON EMPLOYEES PROVIDENT FUND BOARD [SSH] 166 124,735 9.674 11 APR 2023 - 11 APR 2023 SUNREIT EMPLOYEES PROVIDENT FUND BOARD [SSH] 17 520,802 15.21 12 APR 2023 - 12 APR 2023 SUNREIT KUMPULAN WANG PERSARAAN (DIPERBADANKAN) ("KWAP") [SSH] -22 197,947 5.78	10 APR 2023 - 10 APR 2023	SUNCON	EMPLOYEES PROVIDENT FUND BOARD [SSH]	176	125,011	9.696		
11 APR 2023 - 11 APR 2023 SUNREIT EMPLOYEES PROVIDENT FUND BOARD [SSH] 17 520,802 15.21 12 APR 2023 - 12 APR 2023 SUNREIT KUMPULAN WANG PERSARAAN (DIPERBADANKAN) ("KWAP") [SSH] -22 197,947 5.78	06 APR 2023 - 06 APR 2023	SUNCON	EMPLOYEES PROVIDENT FUND BOARD [SSH]	100	124,835	9.682		
12 APR 2023 - 12 APR 2023 SUNREIT KUMPULAN WANG PERSARAAN (DIPERBADANKAN) -22 197,947 5.78 ("KWAP") [SSH]	05 APR 2023 - 05 APR 2023			166	124,735	9.674		
("KWAP") [SSH]						_		
	12 APR 2023 - 12 APR 2023	SUNREIT		-22	197,947	5.78		
	07 APR 2023 - 07 APR 2023	SUNREIT		-57	520,785	15 21		

Notice Period is 09 April	- 15 April 2	023			
			Bought	No. of S	hares
Effective Change Date	Stock Name	Buyer/ Seller Name [Classification]	/ (Sold) ['000]	After Tra	
	Name		Total	Total	% Held
07 APR 2023 - 07 APR 2023	SUNREIT	KUMPULAN WANG PERSARAAN (DIPERBADANKAN)	-15	197969	5.78
07 /4 K2020 07 /4 K2020	CONTRACT	("KWAP") [SSH]		137303	0.70
12 APR 2023 - 13 APR 2023	SUNWAY	ACTIVE EQUITY SDN BHD [SSH]	4,000	2983943	61.03
12 APR 2023 - 13 APR 2023	SUNWAY	MADAM SARENA CHEAH YEAN TIH [DIR/CEO]	4,000	3157038	64.58
12 APR 2023 - 13 APR 2023	SUNWAY	MADAM SARENA CHEAH YEAN TIH [SSH]	4,000	3,157,038	64.58
12 APR 2023 - 13 APR 2023	SUNWAY	MR ADRIAN CHEAH YEAN SUN [SSH]	4,000	3,151,787	64.47
12 APR 2023 - 13 APR 2023	SUNWAY	MR EVAN CHEAH YEAN SHIN [SSH]	4,000	3,155,982	64.56
12 APR 2023 - 13 APR 2023	SUNWAY	PUAN SRI DATIN SERI (DR) SUSAN CHEAH SEOK CHENG	4,000	3,161,230	64.66
		[SSH]			
12 APR 2023 - 13 APR 2023	SUNWAY	SUNGEI WAY CORPORATION SDN BHD [SSH]	4,000	2,819,993	57.68
12 APR 2023 - 13 APR 2023	SUNWAY	TAN SRI DATO' SERI DR JEFFREY CHEAH FOOK LING AO [DIR/CEO]	4,000	3,161,230	64.66
12 APR 2023 - 13 APR 2023	SUNWAY	TAN SRI DATO' SERI DR JEFFREY CHEAH FOOK LING AO	4,000	3,161,230	64.66
12 APR 2023 - 13 APR 2023	SUNWAT	[SSH]	4,000	3,101,230	04.00
05 APR 2023 - 05 APR 2023	SUNWAY	EMPLOYEES PROVIDENT FUND BOARD [SSH]	110	419,304	8.58
13 APR 2023 - 13 APR 2023	SUN-	MADAM SARENA CHEAH YEAN TIH [DIR/CEO]	544	469,641	70.17
	WAY-WB				
13 APR 2023 - 13 APR 2023	SUN- WAY-WB	TAN SRI DATO' SERI DR JEFFREY CHEAH FOOK LING AO [DIR/CEO]	544	470,202	70.25
10 APR 2023 - 10 APR 2023	SUPERLN	MR LIN PO-CHIH [DIR/CEO]		4,370	2.753
07 APR 2023 - 07 APR 2023	SYSCORP	MR JACK WILLIEN @ WILLIAM ANAK JINEP [DIR/CEO]	55	87	0.007
11 APR 2023 - 11 APR 2023	TAKAFUL	EMPLOYEES PROVIDENT FUND BOARD [SSH]	104	106,724	12.746
10 APR 2023 - 10 APR 2023	TAMBUN	MR TEH KIAK SENG [DIR/CEO]	64		48.98
12 APR 2023 - 10 APR 2023	TENAGA	KUMPULAN WANG PERSARAAN (DIPERBADANKAN) [SSH]	67	215,171 428,319	7.44
	TENAGA	KUMPULAN WANG PERSARAAN (DIPERBADANKAN) [SSH]	32		7.44
11 APR 2023 - 11 APR 2023		, ,,,,,		428,252	
11 APR 2023 - 11 APR 2023	TIMECOM	KUMPULAN WANG PERSARAAN (DIPERBADANKAN) ("KWAP") [SSH]	-1,000	102,395	5.569
13 APR 2023 - 13 APR 2023	ТМ	KUMPULAN WANG PERSARAAN (DIPERBADANKAN) [SSH]	574	418305	10.945
11 APR 2023 - 11 APR 2023	ТМ	EMPLOYEE PROVIDENT FUND BOARD (EPF BOARD) [SSH]	559	646957	16.927
12 APR 2023 - 12 APR 2023	TM	KUMPULAN WANG PERSARAAN (DIPERBADANKAN) [SSH]	65	417731	10.93
11 APR 2023 - 11 APR 2023	ТМ	KUMPULAN WANG PERSARAAN (DIPERBADANKAN) [SSH]	449	417666	10.928
07 APR 2023 - 07 APR 2023	TOMYPAK	CHOW ZEE NENG [SSH]	-1,045	99737	23.134
06 APR 2023 - 12 APR 2023	TRC	DATO SR. ABDULL MANAF BIN HJ HASHIM [DIR/CEO]	20	50	0.01
30 MAR 2023 - 07 APR 2023	TRC	DATO RICHARD KHOO TENG SAN [DIR/CEO]	175	11810	2.51
	TWL		11,770		29.37
10 APR 2023 - 11 APR 2023 10 APR 2023 - 11 APR 2023		DATIN SEK CHIAN NEE [DIR/CEO]		1185492 1185492	
	TWL	DATIN SEK CHIAN NEE [SSH]	11,770		29.37
10 APR 2023 - 11 APR 2023	TWL	DATO' TAN WEI LIAN [DIR/CEO]	11,770	1185492	29.37
10 APR 2023 - 11 APR 2023	TWL	DATO' TAN WEI LIAN [SSH]	11,770	1185492	29.37
10 APR 2023 - 11 APR 2023	TWL	MISS TAN LEE CHIN [DIR/CEO]	11,770	1376666	29.37
10 APR 2023 - 11 APR 2023	TWL	MISS TAN LEE CHIN [SSH]	11,770	1185492	29.37
10 APR 2023 - 11 APR 2023	TWL	TWL CAPITAL BERHAD [SSH]	11,770	1185492	29.37
12 APR 2023 - 12 APR 2023	UMCCA	MR HAN KEE JUAN [DIR/CEO]	28	363	0.173
11 APR 2023 - 11 APR 2023	UMCCA	DATO' SRI TEE LIP SIN [DIR/CEO]	24	51388	24.498
11 APR 2023 - 11 APR 2023	UMCCA	MR TEE CHENG HUA [DIR/CEO]	24	45557	21.718
11 APR 2023 - 11 APR 2023	UMCCA	PROSPER CAPITAL HOLDINGS SDN BHD [SSH]	24	26819	12.785
07 APR 2023 - 07 APR 2023	UMCCA	DATO' SRI TEE LIP SIN [DIR/CEO]	25	51364	24.486
07 APR 2023 - 07 APR 2023	UMCCA	MR TEE CHENG HUA [DIR/CEO]	25	45532	21.706
07 APR 2023 - 07 APR 2023	UMCCA	PROSPER CAPITAL HOLDINGS SDN BHD [SSH]	25	26795	12.773
11 APR 2023 - 11 APR 2023	UMW	EMPLOYEES PROVIDENT FUND BOARD [SSH]	-1,480	108843	9.316
10 APR 2023 - 10 APR 2023	UMW	EMPLOYEES PROVIDENT FUND BOARD [SSH]	-220	110323	9.443
07 APR 2023 - 07 APR 2023	UMW	EMPLOYEES PROVIDENT FUND BOARD [SSH]	-248	110543	9.462
06 APR 2023 - 06 APR 2023	UMW	EMPLOYEES PROVIDENT FUND BOARD [SSH]	-284	110791	9.483
05 APR 2023 - 05 APR 2023	UMW	EMPLOYEES PROVIDENT FUND BOARD [SSH]	-360	111075	9.507
11 APR 2023 - 11 APR 2023	UTDPLT	EMPLOYEES PROVIDENT FUND BOARD [SSH]	-26	36020	8.684
07 APR 2023 - 07 APR 2023	UTDPLT	EMPLOYEES PROVIDENT FUND BOARD [SSH]	-32	36045	8.69
06 APR 2023 - 06 APR 2023	UTDPLT	EMPLOYEES PROVIDENT FUND BOARD [SSH]	-71	36076	8.698
05 APR 2023 - 05 APR 2023	UTDPLT	EMPLOYEES PROVIDENT FUND BOARD [SSH]	-674	36147	8.715
10 APR 2023 - 10 APR 2023	VITROX	MARY YEO CHEW YEN [DIR/CEO]	60	134	0.014
11 APR 2023 - 11 APR 2023	VS	EMPLOYEES PROVIDENT FUND BOARD [SSH]	86	250541	6.511
11 APR 2023 - 11 APR 2023	VS	KUMPULAN WANG PERSARAAAN [SSH]	50	345187	8.971
12 APR 2023 - 12 APR 2023	VS-WB	DATUK BEH KIM LING [DIR/CEO]	-500	114758	15.081
06 APR 2023 - 10 APR 2023	WANGZNG	MR HUI CHING CHI [DIR/CEO]	51	97946	61.77
06 APR 2023 - 10 APR 2023	WANGZNG	MR HUI CHING CHI [SSH]	51	97946	61.77
12 APR 2023 - 13 APR 2023	WIDAD	TAN SRI MUHAMMAD IKMAL OPAT BIN ABDULLAH [SSH]	220	1377232	48.326
29 MAR 2023 - 11 APR 2023	WIDAD	TAN SRI MUHAMMAD IKMAL OPAT BIN ABDULLAH [SSH]	-1,304	1377012	48.386
29 MAR 2023 - 29 MAR 2023	WIDAD	WIDAD BUSINESS GROUP SDN. BHD. [SSH]	-3,775	1236448	43.447
07 APR 2023 - 07 APR 2023	WIDAD	TAN SRI MUHAMMAD IKMAL OPAT BIN ABDULLAH [SSH]	765	1378316	48.432
07 APR 2023 - 07 APR 2023	WPRTS	EMPLOYEES PROVIDENT FUND BOARD [SSH]	40	312052	9.151
	WPRTS		14		
05 APR 2023 - 05 APR 2023		EMPLOYEES PROVIDENT FUND BOARD [SSH]		312012	9.15
11 APR 2023 - 11 APR 2023	YENHER	MADAM THEOH MOOI TENG [DIR/CEO]	50	2330	0.776
11 APR 2023 - 11 APR 2023	YENHER	MR CHENG MOOH TAT [DIR/CEO]	50	157585	52.528
11 APR 2023 - 11 APR 2023	YINSON	EMPLOYEES PROVIDENT FUND BOARD [SSH]	-1,113	494633	17.018
12 APR 2023 - 12 APR 2023	YINSON	KUMPULAN WANG PERSARAAN (DIPERBADANKAN) [SSH]	-1,141	188971	6.502
10 APR 2023 - 10 APR 2023	YINSON	EMPLOYEES PROVIDENT FUND BOARD [SSH]	-1,200	495746	17.056
11 APR 2023 - 11 APR 2023	YINSON	KUMPULAN WANG PERSARAAN (DIPERBADANKAN) [SSH]	-1,354	190111	6.541
07 APR 2023 - 07 APR 2023	YINSON	EMPLOYEES PROVIDENT FUND BOARD [SSH]	192	496946	17.098
10 APR 2023 - 10 APR 2023	YINSON	KUMPULAN WANG PERSARAAN (DIPERBADANKAN) [SSH]	-167	191465	6.588
06 APR 2023 - 06 APR 2023	YINSON	EMPLOYEES PROVIDENT FUND BOARD [SSH]	-929	496754	17.091
07 APR 2023 - 07 APR 2023	YINSON	KUMPULAN WANG PERSARAAN (DIPERBADANKAN) [SSH]	-1,000	191632	6.593
05 APR 2023 - 05 APR 2023	YINSON	EMPLOYEES PROVIDENT FUND BOARD [SSH]	-460	497683	17.123
13 APR 2023 - 13 APR 2023	YOCB	YEOH CHONG KENG [DIR/CEO]	10	185	0.117
06 APR 2023 - 07 APR 2023	YSPSAH	MADAM LEE LING CHIN [DIR/CEO]	45	54801	38.813
06 APR 2023 - 07 APR 2023	YSPSAH	MADAM LEE LING CHIN [SSH]	45	54801	38.813
06 APR 2023 - 06 APR 2023	YTL	EMPLOYEES PROVIDENT FUND BOARD [SSH]	-6,000	554197	5.055
05 APR 2023 - 05 APR 2023	YTL	EMPLOYEES PROVIDENT FUND BOARD [SSH]	-1,007	560197	5.109
07 APR 2023 - 07 APR 2023	YTLPOWR	EMPLOYEES PROVIDENT FUND BOARD [SSH]	500	442490	5.461
17 MAY 2022 - 18 JAN 2023	ZECON	TAN SRI TOMMY BIN @ BIN BUGO [SSH]	104	20855	14.148

SAFFIN BANK

On behalf of the Board of Directors of Affin Bank Berhad (AFFIN), Affin Hwang Investment Bank Berhad wishes to announce that Bursa Securities had, vide its letter dated 17 April 2023, resolved to approve the listing of such number of new Affin Shares, representing up to 5% of the total number of issued Affin Shares, to be issued pursuant to the Proposed SGS on the Main Market of Bursa Securities.



The approval granted by Bursa Securities is subject to the following conditions:

- (i) Affin Hwang IB is required to submit a confirmation to Bursa Securities of full compliance of the Proposed SGS pursuant to Paragraph 6.43(1) of the Main Market Listing Requirements of Bursa Securities and stating the effective date of implementation together with a certified true copy of the resolution passed by the shareholders in general meeting approving the Proposed SGS; and
- (ii) Affin is required to furnish Bursa Securities on a quarterly basis a summary of the total number of Affin Shares listed pursuant to the Proposed SGS as at the end of each quarter together with a detailed computation of the listing fees payable.




The Board of Directors of Airasia X Berhad (AAX) wishes to announce that the Company intends to seek shareholders' approval in respect of the Proposed Shareholders' Mandate at the forthcoming 16th Annual General Meeting of the Company. The Circular to Shareholders containing details of the

abovementioned proposal will be issued to the shareholders of the Company in due course.



Axiata Group Berhad (AXIATA) is pleased to announce that conditions precedent for Fifth Closing have been fulfilled following which transfer of 135 sites of Transferred Assets was completed on 18 April 2023

(cumulatively with First, Second, Third and Fourth Closing totalling 2,625 sites).



Boustead Holdings Berhad (BSTEAD) wishes to clarify that any legal agreement or settlement reached between Boustead Holdings Berhad's subsidiary Boustead Naval Shipyard Sdn Bhd and CAD/CED is part of BNS commercial arrangement with its suppliers. The Company will release the necessary announcements in a timely manner to Bursa Malaysia Securities Berhad should there be any material information which falls under the Main Market Listing Requirements.



On behalf of the Board of KPJ Healthcare Berhad (KPJ), AmInvestment Bank wishes to announce that the parties to the CCLB have agreed to extend the settlement of the Balance Consideration from 15 April 2023 to 31 May 2023.





The Board of Directors of Focus Point Holdings Berhad (FOCUSP) wishes to announce that the Company will be seeking shareholders' approval at the forthcoming Fourteenth Annual General Meeting of Focus Point on the following proposals:-

- (1) Proposed Renewal of RRPT Mandate.
- (2) Proposed Renewal of Share Buy-Back Mandate.

A Circular/Statement to shareholders in relation to the above will be despatched to the shareholders of the Company in due course.




The Board of Directors of Leong Hup International Berhad (LHI) wishes to announce that the Company intends to seek the approval of its shareholders on the following proposals at the forthcoming 9th Annual General Meeting of the Company:

(1) Proposed Renewal of Shareholders' Mandate and Proposed New Shareholders' Mandate for Recurrent

Related Party Transactions of a Revenue or Trading Nature; and (2) Proposed Renewal of Authority for the Company to Purchase its own Shares.

A Circular/Statement to Shareholders in relation to the above will be issued to the shareholders of the Company in due course.



On behalf of Malaysia Building Society Berhad (MBSB), AmInvestment Bank Berhad wishes to announce that MBSB has received notification from BNM that the MOF has granted approval for the Proposed Transaction. The Proposed Transaction will result in a well-capitalised financial services group which is financially resilient to compete in the market with a stronger balance sheet. Further, it will create a universal banking group with end-to-end banking services comprising consumer banking, commercial & SME banking, development finance, corporate banking, investment banking and asset management, servicing a wider customer base that extends beyond MBSB Bank and MIDF's pool of existing customers. With the combined strength and expertise of both MBSB Bank and MIDF, the enlarged MBSB group will be able to expand into new and larger customer segments through tailored financing, structuring and advisory solutions to support the business needs and growth of consumer and corporate clients. Further details will be announced upon the execution of the share purchase agreement in respect of the Proposed Transaction.

Upcoming Po									
NAME OF COMPANY		PERIOD	ISSUE PRICE	LISTING	DATE OF				
	OPENING	CLOSING	(Per Ordinary Share)	SOUGHT	LISTING				
AUTOCOUNT DOTCOM BERHAD	14 Apr 2023	25 Apr 2023	RM0.33	ACE MARKET	09 May 2023				

ShareInvestor is a technology based company with a focus on Internet media and we have operations in Malaysia, Singapore and Thailand.

We are the market leader in providing a combination of market data, analysis and news on various platforms to traders and investors.

Our websites include <u>www.shareinvestor.com</u> and <u>www.bursastation.com</u>. More information about our products and services can be found at www.shareinvestorholdings.com

We're looking for Drupal Developers who will be in charge of front-end development and backend/module development. This role requires expertise in PHP, HTML, CSS, JS, and an eye for design aesthetics. The candidates should be familiar and have a passion working with content management systems.

Interested candidates are encouraged to apply with full resume, present and expected salary and a recent photograph. Please send these to hr.my@shareinvestor.com for processing. ShareInvestor regrets that only shortlisted candidates shall be notified.

Drupal Developers (2 vacancies)

Job Responsibilities:

- Active participation in all UI / UX decisions
- Contribute actively to the continuous development and maintenance of development projects
- Enhance Drupal development quality
- Provide solutions to issues and suggestions for improvements.
- Designing and implementing new features to the system
- Ensuring optimal performance

Required Skills:

- At least 3 years of Drupal Theming and Front-End Development experience
- Proficient in PHP, HTML5/XHTML, CSS, Javascript, jQuery, AJAX, XML, Json
- Good Diploma/Degree in Computer Science/Computer Engineering.
- Experience working with Drupal's main modules, such as CTools, Views, Rules, Webform, and so on
- Ability to create custom Drupal modules
- Strong troubleshooting skills to fix bugs

Benefits:

- Career & growth opportunities
- Interesting projects
- Medical Insurance
- Incentives

Ruby on Rails Developer (1 vacancy)

Job Responsibilities:

- Develop quality web-based software modules on schedule with a focus on Ruby and Ruby on Rails applications.
- Explore and utilize the latest web-based technologies.
- Document design specifications, logic concepts and module description.
- Maintain and enhance existing web-based applications.

Required Skills:

- Experience in web-based programming/scripting is essential. Candidate must be able to explain clearly technical aspects of his/her past experiences and projects.
- Passion for programming and desire to learn new languages like Go.
- Good Diploma/Degree in Computer Science/Computer Engineering.
- · Able to work well in a team and be able to follow documentation and coding standards.
- Knowledge in any of the following would be an added advantage
 - Ruby and Ruby on Rails Framework
 - Javascript and jQuery library
 - Go
 - Perl

Application Developer (C++/STL) (1 vacancy)

Job Responsibilities

- Deliver quality software modules on schedule.
- Document design specifications, conceptions, module description.
- Maintain and enhance existing applications.

Required Skills:

- Passion for programming and desire to learn.
- Good Diploma/Degree in Computer Science/Computer Engineering.
- Skills in C++ is essential.
- Experience with Visual Studio, networking stack and Golang would be an advantage.
- Proactive, resourceful and self-motivated with strong analytical skills.
- Good interpersonal, written and communication skills.
- Able to work with little supervision.

Junior **Market** Data Support **Specialist** As a Junior Market Data Support Specialist, you will be involved in reviewing, analysing and collecting accurate and timely financial information on listed companies for our market data information services.

Job Responsibilities

- Collect, compute and analyse relevant financial data of listed companies, organise and present them on the company portal, in timely manner, for the consumption by our subscribers and our corporate clients
- Capture corporate events / actions and translate them to adjustments of impacted financial data
- Research, evaluate, propose new solutions or recommendations for adhoc project requirements that are related to the financial data or the financial fundamentals of listed companies
- Provide support to users' queries related to financial information displayed on our platforms
- Perform any other duties assigned from time to time, including rare occasions of working during weekends

Required Skills

- Minimum academic qualification: Diploma in any finance-related discipline
- Knowledge of basic accounting and financial terms is required
- Flair for data precision / accuracy / quality / thoroughness plus strict adherence to structured data process and timeline is a must
- Proficient in Microsoft Excel
- Team player with pleasant personality
- Proficient in English, oral and written.

Fresh graduates are welcome to apply.