A Weekly e-Publication by SHAREINVESTOR.com

FREE WEBINAR



SHOW ME THE MONEY
MARKET OUTLOOK 2H 2022

Getting Ready for the Next

BIGMANE

2 July 2022 | 9.30am to 12.30pm



Moderator
Roshan Kanesan
Jirnexu Advisory



Speaker
Ng Zhu Hann
CEO, Tradeview
Capital & Author



Speaker
Nixon Wong
CIO, Tradeview Capital

REGISTER HERE

A Weekly e-Publication by SHAREINVESTOR.com



- 03 LEADERBOARD
- 05 SHARIAH HOT STOCKS
- 06 COMPANY SPOTLIGHT
- O8 SHARIAH MOMENTUM UP STOCKS
- 10 NON SHARIAH HOT STOCKS
- 12 UP TRENDING STOCKS

- 14 GROWTH STOCKS
- 16 DIVIDEND STOCKS
- 17 BROKERS' CALL
- 18 LONG COMPANIES
- 20 MARKET SENTIMENTS
- 24 REGIONAL MARKETS

- 25 BEHIND THE ACTION
- 29 FROM THE OBSERVER
- 33 INSIDER ACTIVITY
- 37 INVESTOR RELATIONS
- 39 CAREERS AT SHAREINVESTOR



Invest with Knowledge

CORPORATE

Managing Director (Malaysia) & Publisher **Edward Stanislaus**

edward@shareinvestor.com

SALES & MARKETING

Director

Elizabeth Tan

elizabeth.tan@shareinvestor.com

Online IR

Manager

Letticia Wong

letticia.wong@shareinvestor.com

Advertising & Sponsorship Sales

Manager

Sharon Lee

sharon.lee@shareinvestor.com

MARKET DATA ANALYTICS

(marketdata.my@shareinvestor.com)

Account Manager

Heidee Ahmad

heidee.ahmad@shareinvestor.com

Coordinator

Watie Nordin

watie.nordin@shareinvestor.com

MARKET DATA ANALYTICS & EDITORIAL

Market Data & Media Coordinator

Silas Emmanuel Joseph

silas.joseph@shareinvestor.com

MARKET DATA ANALYTICS & EDITORIAL

Market Data Analyst

Nickson Aw

nickson.aw@shareinvestor.com

MARKETING COMMUNICATIONS

Marcomm Manager Danny Ng

CREATIVE & DESIGN

Manager Andric See Asst. Manager Ivy Yap Web Developer Nurul Atiqah Aiman Jasmin

Izwan Rusli

IT APPS

Project Manager Amir Yusoff Sr. Software Engineer | Mohd. Qasem Software Engineer Lian Kok Keong

FINANCE, ADMIN & HR

Manager | Shireen Goh Sn. Accounts Executive | Jessie Ho | Ng Jin Yng Accounts Assistant

SHAREINVESTOR HOLDINGS

Chairman I Patrick Daniel **Group CEO** | Christopher Lee Group COO Lim Dau Hee **Group CFO** Teo Siew May



FOR A DAY; TEACH A MAN TO FISH AND YOU FEED HIM FOR A LIFETIME

ShareInvestor Malaysia Sdn. Bhd. (200001023956) (526564-M) (Formerly known as SI Portal.com Sdn. Bhd.) Unit No. DF2-07-03A. Level 7,

Persoft Tower, 6B Persiaran Tropicana, 47410 Petaling Jaya, Selangor Darul Ehsan.

Hotline : 603 7803 1791 : 011 6343 8939 603 7803 1792

Website: www.ShareInvestor.com.my

www.ShareInvestorHoldings.com www.Facebook.com/ShareInvestorMalaysia

ADVERTISEMENT ENQUIRY





C² Chart is WebPro's new feature-packed technical analysis tool for the modern stock investor





Over 100 Indicators

Select your preferred indicators to best suit your technical strategies



Drawing Tools

Multiple drawing tools to easily identify chart patterns



Events Indicators

Key events can be pinned onto your charts for a better overview



Compare Tool

Conveniently compare multiple stock prices at the same time



Historical Data

Extract price data from over 30 years



Over 10 Chart Styles

Various charts to suit your preferred style



No App Needed

Access your charts from any computer or mobile



Easy Zoom

Intuitive zooming function on charts

www.shareinvestor.com - market data at your fingertips



ShareInvestor WebPro (www.shareinvestor.com/my) Prices > Stock Prices > Bursa > click Stocks tab

- 1. mouse over Ranking > select Top Active > all Shariah stocks are denoted with an [S] > mouse over Column Layout > select Edit Customs > select Name > select Volume > select Last Done Price > Mouse Over Column Layout > select Custom
- 2. mouse over Ranking > select Top Turnover > all Shariah stocks are denoted with an [S] > mouse over Column Layout > select Edit Customs > select Name > select Last Done Price > select Value > Mouse Over Column Layout > select Custom
- 3. mouse over Ranking > select Top Gainers (Over 5 Trading Days) > mouse over Column Layout > select Edit Customs > select Name > select Last Done Price > select 5 Days Change > select 5 Days % Change > Mouse Over Column Layout > select Custom
- 4. mouse over Ranking > select Top Losers (Over 5 Trading
- 5. mouse over Ranking > select Top % Gainers (Over 5 Trading Days)
- 6. mouse over Ranking > select Top % Losers (Over 5 Trading Days)

Shariah Top Actives (as at Yesterday)

Name	Price (RM)	Volume
TOPGLOV [S]	1.040	1,114,575
CYPARK [S]	0.345	820,684
WIDAD [S]	0.365	496,023
MQTECH [S]	0.035	443,256
NWP [S]	0.250	431,958
SUPERMX [S]	0.875	351,986
SEDANIA [S]	0.505	324,542
HARTA [S]	3.060	302,940
GPACKET [S]	0.060	270,049
AHB [S]	0.140	254,643

Shariah Top Turnover (as at Yesterday)

Name	Price (RM)	Value (RM)
PCHEM [S]	9.000	135,542,256
TOPGLOV [S]	1.040	118,238,641
HARTA [S]	3.060	88,665,951
DIGI [S]	3.500	41,965,152
TENAGA [S]	7.980	35,571,047
FRONTKN [S]	2.290	33,761,328
SUPERMX [S]	0.875	30,931,865
PMETAL [S]	4.760	29,304,082
CYPARK [S]	0.345	28,550,430
KLK [S]	21.940	28,412,424

Top Gainers (over 5 Trading days as at Yesterday)

Name	Price (RM)	Change (RM)
F&N	21.200	+1.260
MPI	28.000	+0.800
PPB	15.860	+0.720
AEONCR	13.880	+0.660
CARLSBG	22.480	+0.320
DIGI	3.500	+0.320
HARISON	6.030	+0.320
HARTA	3.060	+0.320
HENGYUAN	4.850	+0.310
AIRPORT	6.600	+0.300

Top % Gainers (over 5 Trading days as at Yesterday)

Name	Price (RM)	Change (%)
SERSOL	0.390	+87.50
KHEESAN	0.145	+81.25
NYLEX	0.275	+57.14
AT	0.015	+50.00
втм	0.135	+35.00
EMETALL	0.545	+32.93
CFM	1.100	+25.00
GOB	0.310	+21.57
KYM	0.525	+20.69
RALCO	0.850	+20.57

Top Losers (over 5 Trading days as at Yesterday)

Name	Price (RM)	Change (RM)
KLK	21.940	-0.900
HEIM	23.020	-0.880
SAM	3.050	-0.650
ORIENT	6.620	-0.470
BAT	10.800	-0.400
TAANN	3.980	-0.300
SOP	4.010	-0.240
FRONTKN	2.290	-0.230
NESTLE	132.600	-0.200
APOLLO	3.710	-0.180

Top % Losers (over 5 Trading days as at Yesterday)

Name	Price (RM)	Change (%)
VSOLAR	0.005	-50.00
TALAMT	0.015	-40.00
COMPUGT	0.010	-33.33
MYNEWS	0.400	-25.23
EDUSPEC	0.015	-25.00
PASUKGB	0.015	-25.00
BPURI	0.040	-20.00
IMPIANA	0.020	-20.00
MLAB	0.020	-20.00
SANICHI	0.020	-20.00

Disclaimer: The information on this page is provided as a service to readers. It does not constitute financial advice and/or any investment recommendations. Past performance is not indicative of future

↓ Deposit

FRIDAY JUL 01, 2022 BEAHEAD WITHKDI



KDI SAVE

ONE OF THE HIGHEST **RETURNS IN TOWN**



KDI INVEST

ACCESS INVESTMENT OPPORTUNITIES WITH GLOBAL ETFs



KDI SAVE

KDI INVEST

ZERO MANAGEMENT
FEES*

*T&C APPLY





SCAN THE QR CODE **TO SIGN UP TODAY**

WWW.DIGITALINVESTING.COM.MY





Price & Volume Distribution Charts (as at Yesterday)

Technical Analysis

DEFINITION: Shariah compliant stocks with Technical Analysis showing 5-days & 10-days Moving Average Price below Yesterday's Close over past 3 days and with Volume Spike.

CHART GUIDE: Volume Distribution Chart is a statistical interpretation of the current sentiment on each stock in graphical format. The highest bar categorized as >150k is likely to be traded by institutions or super dealers, while the lowest bar categorized as <15k usually represents retail investors. "Buy Up" refers to more buyers snatching up the lots queued at selling price. "Sell Down" refers to sellers selling their shares to the buying queue





ShareInvestor WebPro > Screener > Market Screener (FA &

TA)>select BURSA>add criteria

- > click Add Critoria
- Technical Analysis Conditions tab select (i) Moving Average Below Close (ii) Volume Spike
- Fundamental Analysis Conditions tab >select (iii) Revenue
 Prices & Other Conditions tab > select (iv) Is Shariah Compliant
- Prices & Other Conditions tab > select (iv) is Snarian Compilar
 Technical Analysis Conditions tab select (v) Moving Average
 Balow Clase
- Prices & Other Conditions tab > select (vi) Last Done Price
- Technical Analysis Conditions tab select (vii) Moving Average Below Close

B. Conditions (Criteria Filters)

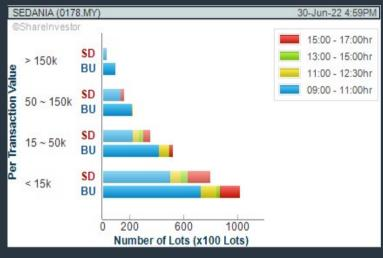
- 1. Moving Average Below Close select (MA) type (5) below close price for type (3) days
- 2. Volume Spike Volume type (1) greater than type (5) days average 3. Revenue ("000) select (more than) type (1) for the past select (1)
- 3. Revenue ("000) select (more than) type (1) for the past select (1) financial year(s)
- 4. Is Shariah Compliant select Yes
- Moving Average Below Close select (MA) type (10) below close price for type (3) days
- 6. Last Done Price select (more than) type (0.3)
- 7. Moving Average Below Close select (EMA) type (5) below close price for type (3) days
- > click Save Template > Create New Template type (Shariah Hot Stocks) > click Create
- > click Save Template as > select Shariah Hot Stocks >
- > click Screen Now (may take a few minutes)
- > Sort By: Select (Vol) Select (Desc)
- > Mouse over stock name > Charts > click C² Charts or Volume Distribution

SEDANIA INNOVATOR BERHAD (0178)

C² Chart



Analysis 🕦

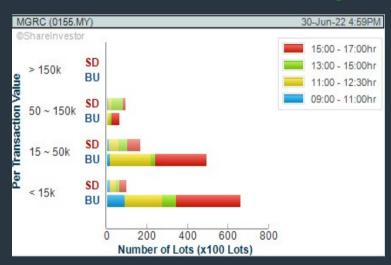


MSIAN GENOMICS RES CENTRE BERHD (0155)

C² Chart





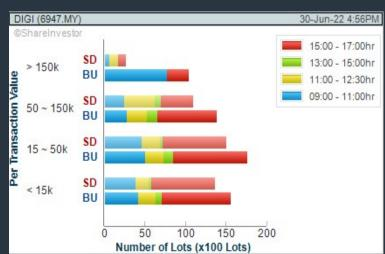


DIGI.COM BERHAD (6947.MY)

C² Chart







Disclaimer: The information on this page is provided as a service to readers. It does not constitute financial advice and/or any investment recommendations. Past performance is not indicative of future results. We assume no liability for damages resulting from or arising out of the use of such information. It would be best if you did your own research to make your personal investment decisions wisely or consult a licenced investment advisor.

COMPANY BACKGROUND

Long Term Return

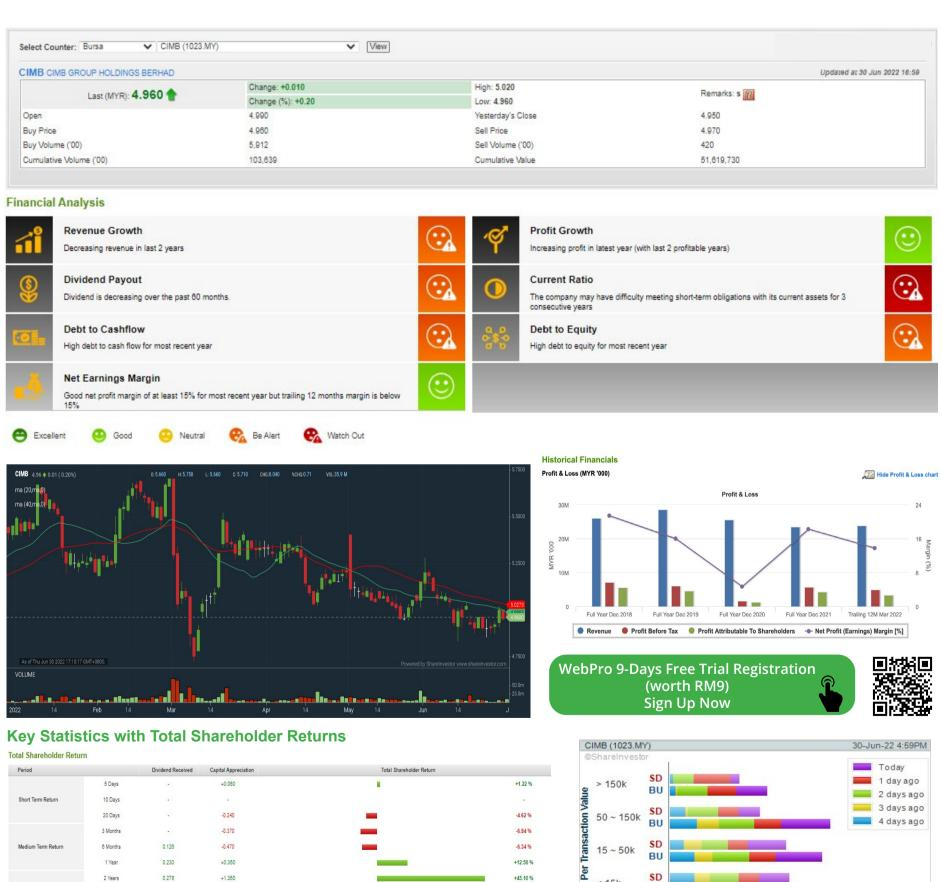
0.538

5 Years

-0.400

CIMB Group is a leading ASEAN universal bank and one of the region's foremost corporate advisors. The Group is headquartered in Kuala Lumpur, Malaysia, and offers consumer banking, commercial banking, wholesale banking, investment banking, Islamic banking and asset management products and services. It is the fifth largest banking group by assets in ASEAN. CIMB Group Holdings Berhad operates in Malaysia, Singapore, Indonesia, Hong Kong, Thailand, China, the United Kingdom, the United States, Brunei, Myanmar, Vietnam, Bahrain, and Cambodia.





Disclaimer: The information on this page is provided as a service to readers. It does not constitute financial advice and/or any investment recommendations. Past performance is not indicative of future results. We assume no liability for damages resulting from or arising out of the use of such information. It would be best if you did your own research to make your personal investment decisions wisely or consult a licenced investment advisor.

+2.57 % -7.86 % < 15k

BU

100

200 Number of Lots (x100 Lots)

300

400

PURNELL



ABSOLUTE SAPPHIRE

Purnell Asia

Tel.: +65.9817.3378

Email: sales.sg@purnellwatches.com

Purnell_Official

www.purnellwatches.com



Invest

Price & Volume Distribution Charts (as at Yesterday)

Technical Analysis

DEFINITION: Shariah compliant stocks with Technical Analysis showing Bullish Momentum and Price Uptrend. The share price closed at the highest price yesterday. The typical price was higher than the previous day's typical price.

CHART GUIDE: Volume Distribution Chart is a statistical interpretation of the current sentiment on each stock in graphical format. The highest bar categorized as >150k is likely to be traded by institutions or super dealers, while the lowest bar categorized as <15k usually represents retail investors. "Buy Up" refers to more buyers snatching up the lots queued at selling price. "Sell Down" refers to sellers selling their shares to the buying queue.

SHAREINVESTOR **WEBPR** step-by-step GUIDE

ShareInvestor WebPro > Screener > Market Screener (FA &

TA)>select BURSA>add criteria A. Criteria

- · Fundamental Analysis Conditions tab >select (i) Revenue Technical Analysis Conditions tab select (ii) Average Volume
- Prices & Other Conditions tab > select (iii) Last Done Price
- Prices & Other Conditions tab > select (iv) Is Shariah Compliant
- Technical Analysis Conditions tab select (v) RSI Overbought · Technical Analysis Conditions tab select (vi) Moving Average
- · Technical Analysis Conditions tab select (vii) CCI Overbought
- **B. Conditions (Criteria Filters)**
- 1. Revenue ("000) select (more than) type (1) for the past select (1) financial year(s)
- 2. Average Volume type (1) days average volume greater than type
- 3. Last Done Price select (more than) type (0.3)
- 4. Is Shariah Compliant select Yes
- 5. RSI Overbought select RSI 1 above 99 for 1 days
- 6. Moving Average Below Close select (MA) type (10) below close
- 7. CCI Overbought select CCI (2) above (0) for (1) days
- > click Save Template > Create New Template type
- (Shariah Momentum Up Stocks) > click Create click Save Template as > select Shariah Momentum Up Stocks > click Save
- > click Screen Now (may take a few minutes)

Sort By: Select (Vol) Select (Desc) Mouse over stock name > Charts > click C2 Charts tab

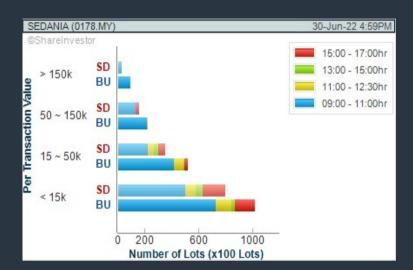
or Volume Distribution

Analysis

SEDANIA INNOVATOR BERHAD (0178)

C² Chart

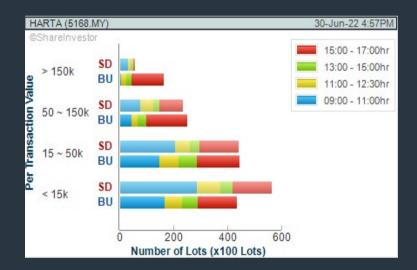




HARTALEGA HOLDINGS BERHAD (5168) C² Chart





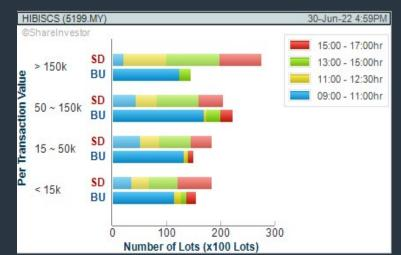


HIBISCUS PETROLEUM BERHAD (5199)

C² Chart







Disclaimer: The information on this page is provided as a service to readers. It does not constitute financial advice and/or any investment recommendations. Past performance is not indicative of future





Price & Volume Distribution Charts (as at Yesterday)

Technical Analysis

DEFINITION: Stocks with Technical Analysis showing 5-days & 10-days Moving Average Price below Close over past 1 days and with Volume Spike

CHART GUIDE: Volume Distribution Chart is a statistical interpretation of the current sentiment on each stock in graphical format. The highest bar categorized as >150k is likely to be traded by institutions or super dealers, while the lowest bar categorized as <15k usually represents retail investors. "Buy Up" refers to more buyers snatching up the lots queued at selling price. "Sell Down" refers to sellers selling their shares to the buying queue.



ShareInvestor WebPro > Screener > Market Screener (FA & TA) >

- > click Add Criteria
- Technical Analysis Conditions tab select (i) Moving Average Below Close (ii) Volume Spike
- · Fundamental Ánalysis Conditions tab >select (iii) Revenue · Prices & Other Conditions tab > select (iv) Is Shariah Compliant
- Technical Analysis Conditions tab select (v) Moving Average Relow Close
- · Prices & Other Conditions tab > select (vi) Last Done Price
- · Technical Analysis Conditions tab select (vii) Moving Average

B. Conditions (Criteria Filters)

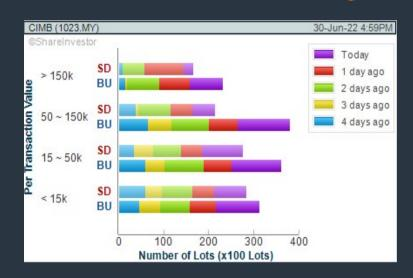
- . Moving Average Below Close select (MA) type (5) below close price for type (3) days
- 2. Volume Spike Volume type (1) greater than type (5) days average
- 3. Revenue ("000) select (more than) type (1) for the past select (1) financial year(s)
- 4. Is Shariah Compliant select NO
- 5. Moving Average Below Close select (MA) type (10) below close
- 6. Last Done Price select (more than) type (0.3)
 7. Moving Average Below Close select (EMA) type (5) below close
- > click Save Template > Create New Template type (Non-Shariah Hot Stocks) > click Create
- click Save Template as > select Non-Shariah Hot Stocks > click Save
- > click Screen Now (may take a few minutes)
- Sort By: Select (Vol) Select (Desc) Mouse over stock name > Charts > click C2 Charts tab

CIMB GROUP HOLDINGS BERHAD (1023)

C² Chart



Analysis

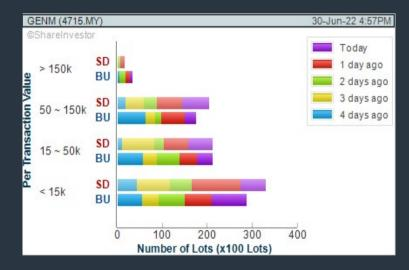


GENTING MALAYSIA BERHAD (4715)

C² Chart





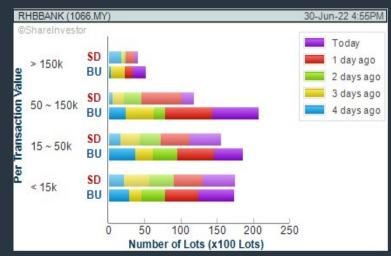


RHB BANK BERHAD (1066)

C² Chart







Disclaimer: The information on this page is provided as a service to readers. It does not constitute financial advice and/or any investment recommendations. Past performance is not indicative of future



Smiley Grid

Are you struggling to analyse financial information? Do you find financial data overwhelming?

Worry not, introducing our NEW feature, Smiley Grid

Smiley Grid makes the Factsheet fast and easy to understand.

It is a shortcut where key financial data have now been interpreted for you, and presented in easy-to-understand, colour coded icons.











With just a glance, you can easily identify strong or weak areas of a particular counter.

We do the analysis so you can make faster decisions.



Sign up for our 9 Days Free Trial and give it a try

9-Days FREE TRIAL WORTH (RM 9)



Price & Volume Distribution Charts (Over 5 trading days as at Yesterday)

Technical Analysis

DEFINITION: Stocks with Technical Analysis showing Bullish Momentum and Price Uptrend

CHART GUIDE: Volume Distribution Chart is a statistical interpretation of the current sentiment on each stock in graphical format. The highest bar categorized as >150k is likely to be traded by institutions or super dealers, while the lowest bar categorized as <15k usually represents retail investors. "Buy Up" refers to more buyers snatching up the lots queued at selling price. "Sell Down" refers to sellers selling their shares to the buying queue.

SHAREINVESTOR **WEBPR** step-by-step

ShareInvestor WebPro > Screener > Market Screener (FA & TA) > select BURSA > add criteria

- > click Add Criteria
- Fundamental Analysis Conditions tab >select (i) Revenue
- · Technical Analysis Conditions tab select (ii) Moving Average
- Technical Analysis Conditions tab select (iii) Average Volume Prices & Other Conditions tab > select (iv) Last Done Price
- Technical Analysis Conditions tab select (v) Moving Average
- Technical Analysis Conditions tab select (v) Moving Average

B. Conditions

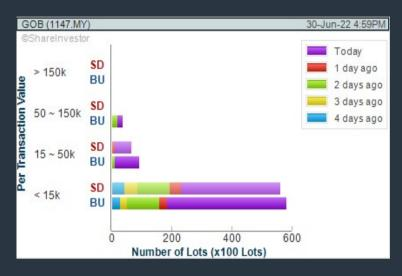
- 1. Revenue select (more than) type (1) for the past select (1) financial
- 2. Moving Average Below Close select (MA) type (20) below close price for type (1) days
- 3. Average Volume type (5) days average volume type (10000) lots
- 4. Last Done Price select (more than) type (0.3) 5. Moving Average Below Close - select (MA) type (10) below close
- 6. Moving Average Bullish Crossover select (MA) type (5) crossed above select (MA) type (10)
- > click Save Template > Create New Template type (Non-Shariah Up-Trending Stocks) > click Create Click Stocks > click Save
- > click Screen Now (may take a few minutes) Sort By: Select (Vol) Select (Desc)
- Mouse over stock name > Charts > click C2 Charts tab

GLOBAL ORIENTAL BERHAD (1147)

C² Chart



Analysis

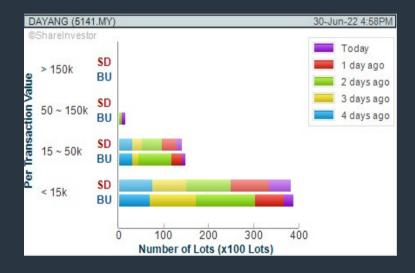


DAYANG ENTERPRISE HOLDINGS BERHAD (5141)

C² Chart







Disclaimer: The information on this page is provided as a service to readers. It does not constitute financial advice and/or any investment recommendations. Past performance is not indicative of future



Learn how to identify Hot Stocks using Technical Analysis (TA) and Fundamental Analysis (FA)

SIGN UP FOR Invest

Click here



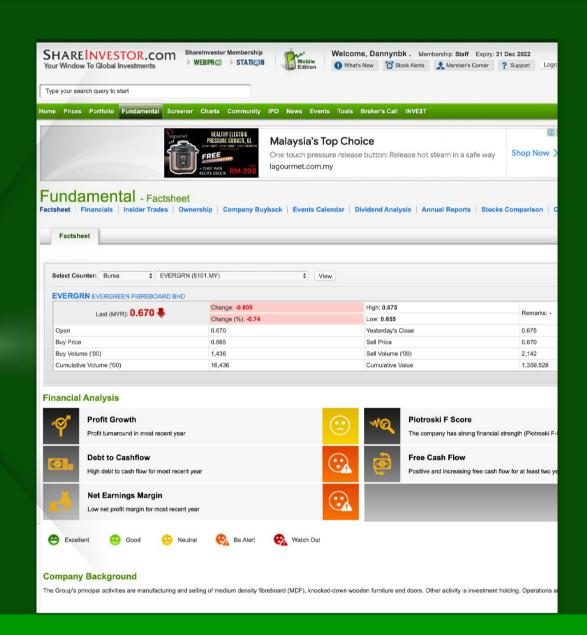
Via email, every Friday.

COMPANY ANALYSIS AT YOUR FINGERTIPS

Click the Analysis buttons to access the Factsheets of any company featured on the Hot Stocks, Momentum-Up, Up-Trending, Growth and Dividend Stocks pages.

Invest with knowledge





Company Background Candlestick Chart

Current Price

Key Statistics

Peer Comparison Total Shareholder Returns

Price Movements IPO performance

Financial Reports Historical Price Data

Latest News

More



Analysis





Price & Total Shareholder Return (as at Yesterday)

Fundamental Analysis

DEFINITION: Company revenue is growing and making good quality of earnings with positive Free Cash Flow.

CHART GUIDE: Total Shareholder Return (TSR) combines share price appreciation and distributions paid to show the total return to the shareholder expressed as a percentage.



ShareInvestor WebPro > Screener > Market Screener (FA & TA) > select BURSA > add criteria

- A.Criteria
- 1.Fundamental Analysis Conditions tab >select (i) Free Cash Flow, (ii) Revenue Growth, (iii) Gross Profit (Earnings) Margin, (iv) Quality of Earnings, (v) Total Shareholder Returns,
- > click Add Criteria
- 2. Fundamental Analysis Conditions tab > select (vi) Total Shareholder Returns
- > click Add Criteria

B.Conditions (Criteria Filters)

- 1.Free Cash Flow select (more than) type (1) for the past select (1) financial year(s)
- 2. Revenue Growth select (more than) type (1) for the past select (1) financial year(s)
- 3. Gross Profit (Earnings) Margin select (more than) type (30) % for the past select (1) financial year(s)
- 4.Quality of Earnings select (more than) type (1) for the past select (1) financial year(s) 5.Total Shareholder Return - - select (more than) type (5) % for the
- past select (3) financial year(s) 6.Total Shareholder Return – select (more than) type (5) % for the past select (5) financial year(s)
- > click Save Template > Create New Template type (Growth Companies) > click Create
- > click Save Template as > select Growth Companies > click Save
- > click Screen Now (may take a few minutes)
- > Sort By: Select (Revenue Growth) Select (Desc)
- > Mouse over stock name > Factsheet > looking for **Total Shareholder Return**

Analysis

PETRONAS CHEMICALS GROUP BERHAD (5183)



Period		Dividend Capital Received Appreciation		Total Shareholder Return	
	5 Days	0.00	-0.300	1	-3.23 9
Short Term Return	10 Days		-0.530	•	-5.56
	20 Days		-1.060		-10.54
	3 Months	-	-0.560	•	-5.86
Medium Term Return	6 Months	0.230	+0.110		+3.82
Return	1 Year	0.560	+1.036	_	+20.04
	2 Years	0.680	+2.824		+56.74
Long Term Return	3 Years	0.860	+0.502	_	+16.03
	5 Years	1.450	+1.974		+48.73
Annualised Return	Annualised	120	2	_	+8.26

TA ANN HOLDINGS BERHAD (5012)





Period		Dividend Capital Received Appreciation		Total Shareholder Return	
	5 Days		-0.290		-6.79 %
Short Term Return	10 Days		-0.500	-	-11.16 %
	20 Days	0.100	-0.980	_	-17.74 %
	3 Months	0.100	-1.120	_	-20.00 %
Medium Term Return	6 Months	0.350	+0.450		+22.66 %
Ketui ii	1 Year	0.450	+1.440		+74.41 %
	2 Years	0.600	+1.600		+92.44 %
Long Term Return	3 Years	0.650	+1.690		+102.18
	5 Years	0.800	+0.440		+35.03 %
Annualised Return	Annualised	10	5	()	+6.19 %

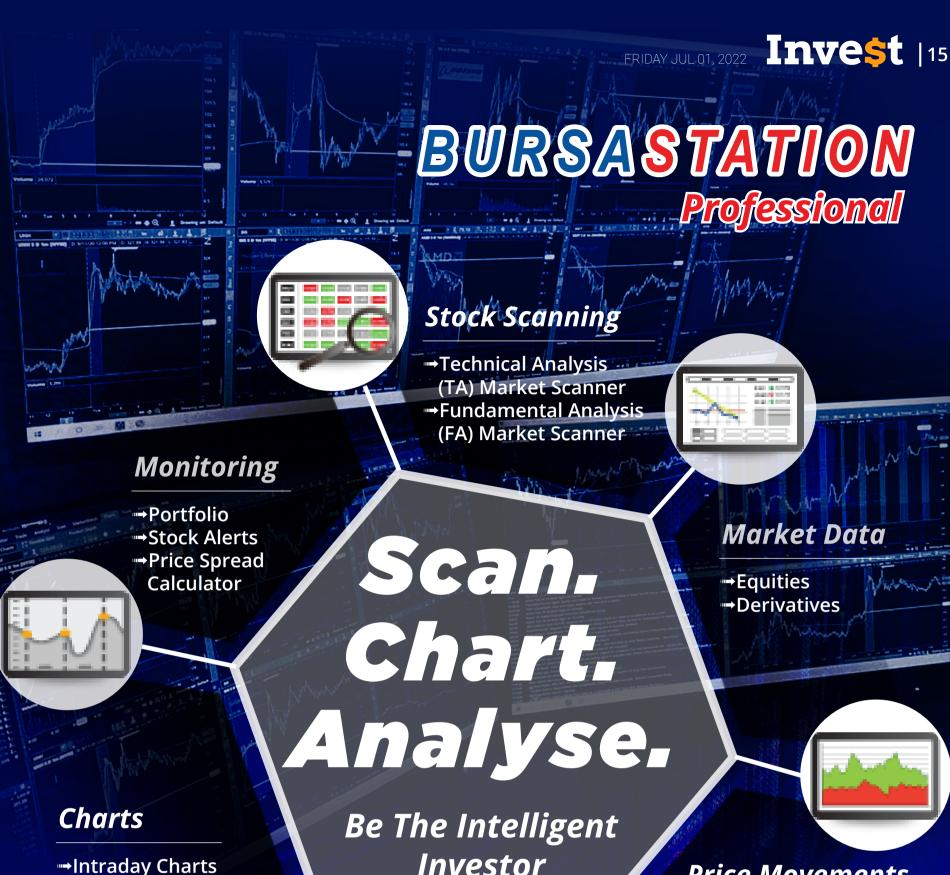
MENANG CORPORATION (M) BERHAD (1694)





MENANG (1694.MY)					
Period	Period		Capital Appreciation	Total Shareholder Return	
	5 Days	5.55	+0.090		+19.78 %
Short Term Return	10 Days		+0.060	1	+12.37 %
	20 Days		+0.035	/=	+6.86 %
	3 Months	-	-0.055	-	-9.17 %
Medium Term Return	6 Months	121	+0.035		+6.86 %
Return	1 Year		+0.153		+39.03 %
	2 Years	1/2/	+0.200		+57.97 %
Long Term Return	3 Years	100	+0.223		+69.25 %
	5 Years	5.5	+0.055		+11.22 %
Annualised Return	Annualised		2	l.	+2.15 %

Disclaimer: The information on this page is provided as a service to readers. It does not constitute financial advice and/or any investment recommendations. Past performance is not indicative of future



- **→Interactive Charts**
- → Historical Charts
- →Volume Distribution Charts



Investor

Fundamentals

- **→** Factsheets
- **→** Financials
- **→**Insider Trades



Price Movements

- **→**Streaming Prices
- **→**Time & Sales
- → Trade Summary Matrix
- **→Quote Movements**
- →5 Levels Market Depth
- →Historical Price Download

Brought to you as a collaborative effort by ShareInvestor and Bursa Malaysia, BursaStation Professional is designed with you, the user, in mind, as a user-friendly yet full of powerful features that will appeal to investors/traders who need instant access to fundamental, technical, and trading data, anytime, anywhere. BursaStation Professional is a state-of-the-art Stock Market Tracker with Charting Software that places in your hands the power to make better investment decisions.

CLICK HERE TO START YOUR 14-DAYS FREE TRIAL



Price & Total Shareholder Return (as at Yesterday)

Fundamental Analysis

DEFINITION: Company is paying out dividend with low or moderate leverage.

CHART GUIDE: Total Shareholder Return (TSR) combines share price appreciation and distributions paid to show the total return to the shareholder expressed as a percentage.





ShareInvestor WebPro > Screener > Market Screener (FA & TA) > select BURSA > add criteria

A. Criteria

- > click Add Criteria
- Fundamental Analysis Conditions tab >select (i) Dividend Yield Fundamental Analysis Conditions tab >select (ii) Dividend Payout
- (Historical) Fundamental Analysis Conditions tab >select (iii) Total Debt To
- Fundamental Analysis Conditions tab >select (iv) Total Shareholder Returns
- Fundamental Analysis Conditions tab >select (v) Total Shareholder Returns
- Fundamental Analysis Conditions tab / >select (vi) CAGR of Dividend Per Share
- Fundamental Analysis Conditions tab >select (vii) CAGR of Dividend Per Share

B. Conditions (Criteria Filters)

- 1. Dividend Yield select (more than) type (1) % for the past select (1)
- 2. Dividend Payout (Historical) select (between) type (0.5) to type (1) times for the past select (1) financial year(s)
- 3. Total Debt to Equity select (less than) type (1) for the past select
- 4. Total Shareholder Return - select (more than) type (5) % for the past select (3) financial year(s)
- 5. Total Shareholder Return - select (more than) type (5) % for the past select (5) financial year(s)
- (30) % for the past select (5) financial year(s)
 7. CAGR of Dividend Per Share – select (more than) type (1) % for the past select (5) financial year(s)
- > click Save Template > Create New Template type
- (Dividend Companies) > click Create > click Save Template as > select Dividend Companies >
- > click Screen Now (may take a few minutes)
- > Sort By: Select (Dividend Yield) Select (Desc)
- > Mouse over stock name > Factsheet > looking for Total Shareholder Return

Analysis

UNITED PLANTATIONS BERHAD (2089)

C² Chart



UTDPLT (2089.MY) Capital Appreciati Total Shareholder Retur -0.040 5 Days

	20 Days		-0.540		-3.71 %
	3 Months	0.850	-0.859		-0.06 %
Medium Term Return	6 Months	0.850	+0.287	-	+8.29 %
Keturn	1 Year	1.150	+0.465	_	+11.93 %
	2 Years	2.000	+1.446		+27.45 %
Long Term Return	3 Years	3.350	+1.778		+41.96 %
	5 Years	6.250	+2.198		+71.58 %
Annualisad					

FORMOSA PROSONIC INDUSTRIES (9172)

C² Chart



Analysis

PI (9172.MY)					
Period		Dividend Capital Received Appreciation		Total Shareholder Return	
	5 Days	1-	+0.010		+0.37 %
Short Term Return	10 Days	-	-0.120	II.	-4.21 %
	20 Days	14	-0.460		-14.42 %
	3 Months	0.200	-1.040	•	-22.28 %
Medium Term Return	6 Months	0.200	-0.840		-17.93 %
Return	1 Year	0.200	-0.100	l l	+3.53 %
	2 Years	0.340	+1.320		+117.73
Long Term Return	3 Years	0.450	+1.000		+83.82 %
	5 Years	0.630	+1.745		+241.12
Annualised Return	Annualised	-	2		+27.81

UCHI TECHNOLOGIES BERHAD (7100)

C² Chart





Period		Dividend Capital Received Appreciation		Total Shareholder Return	
	5 Days	0.110	-0.020		+3.00 %
Short Term Return	10 Days	0.110	-0.050	l I	+1,98 %
	20 Days	0.110	-0.140		-0.96 %
	3 Months	0.110	-0.020	1	+3.00 %
Medium Term Return	6 Months	0.200	-0.240		-1.24 %
Return	1 Year	0.200	-0.070		+4.26 %
	2 Years	0.370	+0.370		+28.35
Long Term Return	3 Years	0.530	+0.090		+21.45
	5 Years	0.920	+1.316		+134.38
Annualised Return	Annualised	12	29	_	+18.57

Disclaimer: The information on this page is provided as a service to readers. It does not constitute financial advice and/or any investment recommendations. Past performance is not indicative of future

BROKERS' CALL

Week: 24 Jun - 30 Jun 2022





APEX	See More	Call	Target Price	Release Date
Beshom Holdings Berhad (7668)		HOLD	RM1.66	27 Jun 2022
Aurelius Technologies Berhad (5302)		BUY	RM1.69	30 Jun 2022
AMINVESTMENT BANK	See More	Call	Target Price	Release Date
Tenaga Nasional Bhd (5347)		BUY	RM12.00	27 Jun 2022
Suria Capital Holdings Berhad (6521)		HOLD	RM1.05	28 Jun 2022
Mah Sing Group Berhad (8583)		BUY	RM0.87	29 Jun 2022
BIMB SECURITIES SDN BH	D See More	Call	Target Price	Release Date
Reservoir Link Energy Berhad (0219)		BUY	RM0.52	24 Jun 2022
Swift Haulage Berhad (5303)		BUY	RM0.71	30 Jun 2022
CGS CIMB	See More	Call	Target Price	Release Date
V.S. Industry Berhad (6963)		ADD	RM1.33	24 Jun 2022
Mynews Holdings Berhad (5275)		REDUCE	RM0.33	28 Jun 2022
KENANGA	See More	Call	Target Price	Release Date
Dayang Enterprise Holdings Berhad (5	141)	OUTPERFORM	RM1.25	28 Jun 2022
United Malacca Berhad (2593)		MARKET PERFORM	RM5.90	29 Jun 2022
Samaiden Group Berhad (0223)		OUTPERFORM	RM0.71	30 Jun 2022
MALACCA SECURITIES SDI	N BHD See More	Call	Target Price	Release Date
Kim Loong Resources Berhad (5027)		BUY	RM1.94	29 Jun 2022
MIDF	See More	Call	Target Price	Release Date
KKB Engineering Berhad (9466)		BUY	RM1.50	27 Jun 2022
Petronas Dagangan Berhad (5681)		BUY	RM23.88	29 Jun 2022
Suria Capital Holdings Berhad (6521)		BUY	RM1.24	30 Jun 2022
UOB KAYHIAN	See More	Call	Target Price	Release Date
Greatech Technology Berhad (0208)		BUY	RM4.49	27 Jun 2022
Revenue Group Berhad (0200)		BUY	RM1.22	28 Jun 2022
Westports Holdings Berhad (5246)		HOLD	RM3.85	29 Jun 2022

FRIDAY JUL 01, 2022



DEFINITION: Top 10 stocks with Technical Analysis plus Pattern Matching by 60 pre-defined indicators by the system showing a higher probability of bullish sentiment on the share price.



ShareInvestor WebPro > Screener > Predefined TA Screens > select market BURSA > Most Long Signals > click Scan Results or mouse over each company



MANFORCE GROUP BERHAD (03015.MY)

MFGROUP

Price updated at 29 Jun 2022 14:33

0.040	Change: -	Volume: -
Last: 0.240	Change (%): -	Range: 0.240 - 0.240

TA Scanner Results based on historical data up to 30 Jun 2022

Condition	Signal	Explanation
DM: Bullish Directional Movement	Long	-DI(14) crossed below +DI(14)
Donchian Channels: High Above Upper Donchian Channels	Long	High crossed above the upper Donchian Channel(14,4)
MA: Long Term Bullish Moving Average Crossover	Long	MA(50) crossed above MA(200) within the last 1 day.
MA: Medium Term Bullish Moving Average Crossover	Long	MA(25) crossed above MA(50) within the last 1 day.
MA: Short Term Bullish Moving Average Crossover	Long	MA(10) crossed above MA(15) within the last 1 day.
MACD: Bullish MACD Crossover	Long	"1. MACD(12,26) diff line crossed above the MACD(12,26) signal line. 2. MACD Histogram(12,26) is above 0."



MCE HOLDINGS BERHAD (7004.MY)

MCEHLDG

Price updated at 30 Jun 2022 16:16

1 000	Change: -	Volume: -	
	Last: 1.090	Change (%): -	Range: 1.090 - 1.090

TA Scanner Results based on historical data up to 30 Jun 2022

Condition	Signal	Explanation
CCI: Bearish CCI Overbought And Reversing	Short	1. CCI(26) above 100 and CCI(26) 1 day ago increasing for the last 3 days. 2. CCI(26) below CCI(26) 1 day ago
DM: Bullish Directional Movement	Long	-DI(14) crossed below +DI(14)
Donchian Channels: High Above Upper Donchian Channels	Long	High crossed above the upper Donchian Channel(14,4)
MA: Bullish Price Crossover	Long	Close price crossed above MA(40) within the last 1 day. Previous day close price is below the MA(10) for the last 5 days
MACD: Bullish MACD Crossover	Long	1. MACD(12,26) diff line crossed above the MACD(12,26) signal line. 2. MACD Histogram(12,26) is above 0.
Parabolic SAR: Bearish Parabolic SAR Reversal	Neutral	Parabolic SAR 1 day ago above close price 1 day ago for the last 5 days. Parabolic SAR below close price



DIGI.COM BERHAD (6947.MY)

DIGI

Price updated at 30 Jun 2022 16:57

'		
Last: 3.500	Change: +0.080	Volume: 119,593
Last: 3.300	Change (%): +2.34	Range: 3.420 - 3.570

TA Scanner Results based on historical data up to 30 Jun 2022

Condition	Signal	Explanation
Bollinger Band: High Above Upper Bollinger Band	Neutral	 High above upper bollinger band(20,2). Average volume(5) is above 100,000.
Candlestick: Indecision Doji	Neutral	Indecision: Doji
DM: Bullish Directional Movement	Long	-DI(14) crossed below +DI(14)
Donchian Channels: High Above Upper Donchian Channels	Long	High crossed above the upper Donchian Channel(14,4)
RSI: Short Term RSI 50 Bullish Crossover	Long	1. RSI(20) crossed above 50 within the last 1 day and RSI(20) 1 day ago below 50 for the last 5 days. 2. Volume above average volume(125). 3. Average volume(5) is above 100,000.
Volume: 5 Days large value Buy Up trade	Long	1. 150K value Buy Up greater than Sell Down by 20% for 5 days. 2. 50K-100K value Buy Up greater than Sell Down by 20% for 5 days. 3. Average volume(10) is above 1000000

HARTALEGA HOLDINGS BERHAD (5168.MY)

HARTA

Price updated at 30 Jun 2022 16:59

Last: 3.060	Change: +0.110	Volume: 302,940
Last: 3.000	Change (%): +3.73	Range: 2.730 - 3.080

TA Scanner Results based on historical data up to 30 Jun 2022

Condition	Signal	Explanation
Candlestick: Bullish Engulfing	Long	Bullish: Engulfing
MACD: Bullish MACD Crossover	Long	1. MACD(12,26) diff line crossed above the MACD(12,26) signal line. 2. MACD Histogram(12,26) is above 0.
Parabolic SAR: Bearish Parabolic SAR Reversal	Neutral	Parabolic SAR 1 day ago above close price 1 day ago for the last 5 days. Parabolic SAR below close price
Price: New 52 Week Low	Short	Stock reach a new 52 week low. Average volume(30) is above 50000.
RSI: Short Term RSI 30 Bullish Crossover	Long	1. RSI(20) crossed above 30 within the last 1 day and RSI(20) 1 day ago below 30 for the last 5 days. 2. Volume above average volume(125). 3. Average volume(5) is above 100,000.
Stochastic: Fast Stochastic Buy Signal	Long	1. Fast Stochastic(15,5) %K crossed above 20. 2. Fast Stochastic(15,5) %K 1 day ago was below 20 for the last 5 days. 3. Average volume(30) is above 50000
Volume: Consecutive Days Of Increasing Average Volume	Long	Average Volume(20) has been increasing over the last 2 weeks. Average volume(20) is above 100000



SEDANIA INNOVATOR BERHAD (0178.MY)

SEDANIA

Price updated at 30 Jun 2022 16:59

Last: 0.505	Change: +0.025	Volume: 324,542
Last: U.3U3	Change (%): +5.21	Range: 0.480 - 0.525

TA Scanner Results based on historical data up to 30 Jun 2022

Condition	Signal	Explanation
Bollinger Band: Bullish Long Term Volatility Breakout and Trending	Long	 Close price above upper bollinger band(33,1). Volume above average volume(50). Average volume(50) is above 300,000.
Bollinger Band: Bullish Short Term Volatility Breakout and Trending	Long	 Close price above upper bollinger band(33,1). Volume above average volume(10). Average volume(10) is above 300,000.
MACD: Bullish MACD Crossover	Long	1. MACD(12,26) diff line crossed above the MACD(12,26) signal line. 2. MACD Histogram(12,26) is above 0.
Parabolic SAR: Bearish Parabolic SAR Reversal	Neutral	Parabolic SAR 1 day ago above close price 1 day ago for the last 5 days. Parabolic SAR below close price
Volume: 10 Days large value Buy Up trade	Long	1. 150K value Buy Up greater than Sell Down by 20% for 10 days. 2. 50K-100K value Buy Up greater than Sell Down by 20% for 10 days. 3. Average volume(10) is above 1000000
Volume: 5 Days large value Buy Up trade	Long	1. 150K value Buy Up greater than Sell Down by 20% for 5 days. 2. 50K-100K value Buy Up greater than Sell Down by 20% for 5 days. 3. Average volume(10) is above 1000000
Williams %R: Bearish Williams %R	Short	1. Williams %R(26) between 0 and -20. 2. Average volume(5) is above 100,000.

Disclaimer

The information on this page is provided as a service to readers. It does not constitute financial advice and/or any investment recommendations. Past performance is not indicative of future results. We assume no liability for damages resulting from or arising out of the use of such information. It would be best if you did your own research to make your personal investment decisions wisely or consult a licenced investment advisor.





ATA IMS BERHAD (8176.MY)

ATAIMS

Price updated at 30 Jun 2022 16:59

Volume: **837** Change: -0.020 Last: 0.295 Range: 0.290 - 0.320 Change (%): **-6.35**

TA Scanner Results based on historical data up to 30 Jun 2022

Condition	Signal	Explanation
Candlestick: Indecision Doji	Neutral	Indecision: Doji
MA: Short Term Bullish Moving Average Crossover	Long	MA(10) crossed above MA(15) within the last 1 day.
MACD: Bullish MACD Divergence	Long	 Close price is decreasing for the last 3 days. MACD(12,26) diff line is increasing for the last 3 days.
Volume: 10 Days large value Buy Up trade	Long	1. 150K value Buy Up greater than Sell Down by 20% for 10 days. 2. 50K-100K value Buy Up greater than Sell Down by 20% for 10 days. 3. Average volume(10) is above 1000000
Volume: 5 Days large value Buy Up trade	Long	1. 150K value Buy Up greater than Sell Down by 20% for 5 days. 2. 50K-100K value Buy Up greater than Sell Down by 20% for 5 days. 3. Average volume(10) is above 1000000



SUPERMAX CORPORATION BERHAD (7106.MY)

SUPERMX

Price updated at 30 Jun 2022 16:59

Volume: **351,986** Change: -0.030 Last: **0.875** Range: **0.855 - 0.915** Change (%): -3.31

TA Scanner Results based on historical data up to 30 Jun 2022

Condition	Signal	Explanation
MACD: Bullish MACD Crossover	Long	1. MACD(12,26) diff line crossed above the MACD(12,26) signal line. 2. MACD Histogram(12,26) is above 0.
Parabolic SAR: Bearish Parabolic SAR Reversal	Neutral	Parabolic SAR 1 day ago above close price day ago for the last 5 days. Parabolic SAR below close price
Stochastic: Fast Stochastic Buy Signal	Long	1. Fast Stochastic(15,5) %K crossed above 20. 2. Fast Stochastic(15,5) %K 1 day ago was below 20 for the last 5 days. 3. Average volume(30) is above 50000
Volume: 10 Days large value Buy Up trade	Long	1. 150K value Buy Up greater than Sell Down by 20% for 10 days. 2. 50K-100K value Buy Up greater than Sell Down by 20% for 10 days. 3. Average volume(10) is above 1000000
Volume: 5 Days large value Buy Up trade	Long	1. 150K value Buy Up greater than Sell Down by 20% for 5 days. 2. 50K-100K value Buy Up greater than Sell Down by 20% for 5 days. 3. Average volume(10) is above 1000000



YINSON HOLDINGS BERHAD (7293.MY)

YINSON

Price updated at 30 Jun 2022 16:57

Last: 2.000	Change: +0.020	Volume: 58,317
Last: 2.000	Change (%): +1.01	Range: 1.950 - 2.100

TA Scanner Results based on historical data up to 30 Jun 2022

Condition	Signal	Explanation
Bollinger Band: Low Below Lower Bollinger Band	Neutral	 Low below lower bollinger band(20,2). Average volume(5) is above 100,000.
CCI: Bullish CCI Oversold And Reversing	Long	1. CCI(26) below -100 and CCI(26) 1 day ago decreasing for the last 3 days. 2. CCI(26) above CCI(26) 1 day ago
Candlestick: Bearish Engulfing	Short	Bearish: Engulfing
Chaikin Volatility: Increasing Chaikin Volatility	Neutral	Chaikin Volatility(10,10) has been increasing for 5 days

ANEKA JARINGAN HOLDINGS BERHAD (0226.MY)

ANEKA

Price updated at 30 Jun 2022 16:55

Volume: **5,061** Change: -0.010 Last: **0.170** Range: **0.170 - 0.190** Change (%): -5.56

TA Scanner Results based on historical data up to 30 Jun 2022

Condition	Signal	Explanation
Bollinger Band: Bullish Long Term Volatility Breakout and Trending	Long	Close price above upper bollinger band(33,1). Volume above average volume(50). Average volume(50) is above 300,000.
Bollinger Band: Bullish Short Term Volatility Breakout and Trending	Long	Close price above upper bollinger band(33,1). Volume above average volume(10). Average volume(10) is above 300,000.
Bollinger Band: High Above Upper Bollinger Band	Neutral	1. High above upper bollinger band(20,2). 2. Average volume(5) is above 100,000.
Donchian Channels: High Above Upper Donchian Channels	Long	High crossed above the upper Donchian Channel(14,4)
MACD: Bullish MACD Crossover	Long	1. MACD(12,26) diff line crossed above the MACD(12,26) signal line. 2. MACD Histogram(12,26) is above 0.
RSI: Short Term RSI 50 Bullish Crossover	Long	1. RSI(20) crossed above 50 within the last 1 day and RSI(20) 1 day ago below 50 for the last 5 days. 2. Volume above average volume(125). 3. Average volume(5) is above 100,000.
Volume: Volume Spike	Long	Nolume is more than 500% above average volume(10). Volume above 200000. Close price above 0.10



SILVER RIDGE HOLDINGS BERHAD (0129.MY)

SRIDGE

Price updated at 30 Jun 2022 15:44

. 0.145	Change: -	Volume: -
Last: 0.145	Change (%): -	Range: 0.145 - 0.145

TA Scanner Results based on historical data up to 30 Jun 2022

Condition	Signal	Explanation
DM: Bullish Directional Movement	Long	-DI(14) crossed below +DI(14)
MA: Short Term Bullish Moving Average Crossover	Long	MA(10) crossed above MA(15) within the last 1 day.
Parabolic SAR: Bearish Parabolic SAR Reversal	Neutral	 Parabolic SAR 1 day ago above close price 1 day ago for the last 5 days. Parabolic SAR below close price
RSI: Short Term RSI 50 Bullish Crossover	Long	1. RSI(20) crossed above 50 within the last 1 day and RSI(20) 1 day ago below 50 for the last 5 days. 2. Volume above average volume(125). 3. Average volume(5) is above 100,000.
Volume: Volume Spike	Long	 Volume is more than 500% above average volume(10). Volume above 200000. Close price above 0.10

The information on this page is provided as a service to readers. It does not constitute financial advice and/or any investment recommendations. Past performance is not indicative of future results. We assume no liability for damages resulting from or arising out of the use of such information. It would be best if you did your own research to make your personal investment decisions wisely or consult a licenced investment advisor.

Condition	Signal	Explanation
Volume: 10 Days large value Buy Up trade	Long	1. 150K value Buy Up greater than Sell Down by 20% for 10 days. 2. 50K-100K value Buy Up greater than Sell Down by 20% for 10 days. 3. Average volume(10) is above 1000000
Volume: 5 Days large value Buy Up trade	Long	1. 150K value Buy Up greater than Sell Down by 20% for 5 days. 2. 50K-100K value Buy Up greater than Sell Down by 20% for 5 days. 3. Average volume(10) is above 1000000
Williams %R: Bullish Williams %R	Long	1. Williams %R(26) between -80 and -100. 2. Average volume(5) is above 100.000.

MALAYSIA'S BANKING SYSTEM REMAINS WELL CAPITALISED TO SUPPORT **ECONOMIC** RECOVERY - BNM

ccording to Bank Negara Malaysia, Malaysia's banking system remains well capitalised to support economic recovery. The capital ratios rose marginally in May 2022, driven by valuation gains on available-for-sale financial instruments as bond yields eased temporarily during the period. As at end-May 2022, the banking system recorded RM121.5 billion in excess capital buffers. The overall gross and net impaired loans ratios remained broadly stable at 1.6% and 1% respectively, reflecting the marginal increase in impairments from the business and household segments, following the tapering of repayment assistance measures since the first quarter of 2022. Total provisions remained at a prudent level, accounting for 1.8% of total banking system loans and 109.1% of impaired loans. As of end-May 2022, total provisions and regulatory reserves stood at RM40.7 billion (end-April: RM40.2 billion). On the domestic financial market, market adjustments remained orderly, following a decrease in the 10-year Malaysian

Government Securities yield by 21 basis points (bps) during the month, supported by foreign portfolio inflows into the domestic bond market. By contrast, regional bond yields rose by 24.5bps on average. The local financial market was also driven by tighter global financial conditions due to expectations for faster and larger policy rate hikes by advanced economies, especially the US, amid higher and more prolonged inflationary pressures.

MALAYSIA'S ECONOMIC RECOVERY REMAINS IN SIGHT **AMID GLOBAL UNCERTAINTY - DOSM**

According to the Department of Statistics Malaysia Chief statistician Datuk Seri Dr Mohd Uzir Mahidin, economic recovery remains in sight with a better trend as signalled by Malaysia's macroeconomic performance in April 2022 amid global uncertainty. More than two years after an unprecedented global health crisis that profoundly altered the world's socioeconomic landscape, nations had started the recovery process with extensive exit strategy activities to boost economic viability and public health. While the public had started to adjust to endemicity, a new threat comes in the form of supply chain disruptions due to the ongoing geopolitical tension between Russia and Ukraine; uncertain weather conditions; and escalating demand following the easing of health restrictions in most countries. Based on Malaysia's macroeconomic performance in April 2022, the country is blessed with natural resources and commodities such as petroleum products and palm oil. As a net commodity exporter, Malaysia also benefits from higher commodity prices resulting in total trade chalking up a doubledigit annual growth of 21.3 per cent to RM231.4 billion. Exports rose 20.7 per cent to RM127.5 billion while imports went up 22.0 per cent to RM103.9 billion. The trade balance rose 15.7 per cent and continued to remain in surplus at RM23.5 billion. Malaysia's trade performance in May 2022 remained resilient, recording the fastest growth since November 2021, with total trade surpassing RM1 trillion. Going forward, Malaysia is expected to maintain a better economic recovery in the upcoming months. The Leading Index (LI) for April recorded 110.8



points with an improved negative growth of 0.5 per cent year-on-year compared to negative 1.4 per cent in March 2022. It is hoped that the economic recovery remains in sight with a better trend amid global uncertainty. In line with this, the S&P Global Ratings recently revised Malaysia's long-term sovereign credit ratings outlook to 'stable' from 'negative' as it believes Malaysia is on a strong economic recovery path compared to other countries at similar income levels.

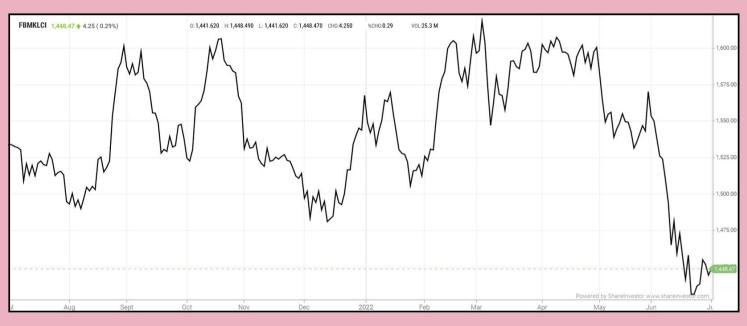
EPF OUTSOURCED RM167.63B TO FUND MANAGERS AS AT DEC 31,2021

According to the Employees Provident Fund (EPF) chairman Tan Sri Ahmad Badri Mohd Zahir, the fund outsourced RM167.63 billion to external fund managers as at Dec 31, 2021, representing an increase of 8%, compared with RM155.18 billion at end 2020. This allocation, invested across equity and fixed-income instruments, represented 16.66% of EPF's total investment assets. EPF's line of external fund managers fared well in 2021 and delivered commendable results that were within the fund's objectives and expectations for the year. The fund managers have been instrumental in enhancing the performance of EPF's assets and as the funds grow, EPF will continue with this diversification strategy and leverage on their insights and skillsets that complement EPF's own internal fund management capabilities. In conjunction with the EPF External Fund Managers Awards, EPF announced 22 awards presented to the top external fund managers in recognition of their performance in managing EPF's portfolios in 2021. For the financial year ended 2021, EPF delivered a dividend rate of 6.10% with a payout of RM50.45 billion for Simpanan Konvensional, and a rate of 5.65% with a payout of RM6.27 billion for Simpanan Shariah. Cumulatively, the total payout for 2021 was RM56.72 billion.

EYE ON THE MARKETS

This week, on Friday (1 July), the Ringgit opened at 4.4060

against the USD from 4.4010 on Monday (27June). Meanwhile, the Ringgit was 3.1684 to the Sing Dollar on Friday (1July). On Monday (27June), the FBM KLCI opened at 1438.82. As at Friday (1July) 10:00am, the FBM KLCI is up 9.95 points for the week at 1448.77. Over in US, the overnight Dow Jones Industrial Average closed down 253.88 points (+0.82%) to 30,775.43 whilst the NASDAQ shed 149.16 points (-1.33%) to 11,028.74.



KLCI 1 Year Chart



Invest |24

Over 5 trading days



- ShareInvestor WebPro (www.shareinvestor.com/my)
- Price > Stock Prices
 Select Market: NASDAQ / NYSE / IDX / SET / HKEX / SGX (One bourse at a time)
 select Stocks Tab

4. select Ranking Top Gainers or Top Losers (Over 5 Trading Days)
5. Mouse over Column Layout > select Edit Customs > select Name > select Last Done Price > select 5 Days Change > select 52 Weeks High > select 52 Weeks Low > Mouse Over Column Layout > select Custom

NASDAQ (USD)

Top Gainers						
Name	Last Done	Change Over 5 Days	52 Weeks High	52 Weeks Low		
COCA-COLA CONSOLIDATED INC	563.900	+42.470	656.110	378.150		
ELBIT SYSTEMS LTD	229.340	+30.080	238.970	122.850		
USA TRUCK INC	31.420	+16.840	31.668	13.010		
BIONTECH SE SPON ADS EACH REP 1 ORD SHS	149.100	+15.060	464.000	117.080		
ARGENX SE SPON ADR EACH REP 1 ORD SHS	378.880	+14.530	377.000	249.500		

Top Losers						
Name	Last Done	Change Over 5 Days	52 Weeks High	52 Weeks Low		
ALPHABET INC (GOOG.NQ)	2,187.450	-183.310	3,042.000	2,044.160		
BOOKING HOLDINGS INC	1,748.990	-182.060	2,715.660	1,760.000		
ALPHABET INC (GOOGL.NQ)	2,179.260	-180.240	3,030.932	2,037.694		
MERCADOLIBRE INC	636.870	-61.770	1,970.130	600.685		
ASML HOLDING NV EUR0.09 NY REGISTRY SHS 2012	475.880	-39.380	895.930	461.850		

NYSE (USD)

Top damers						
Name	Last Done	Change Over 5 Days	52 Weeks High	52 Weeks Low		
NVR INC	4,004.140	+62.320	5,982.445	3,576.010		
CONSTELLATION BRANDS INC	293.560	+37.840	300.000	209.900		
TEXAS PACIFIC LAND CORPORATION	1,488.020	+29.900	1,756.000	946.290		
CABLE ONE INC	1,289.320	+22.760	2,136.135	1,049.810		
MARKEL CORP	1,293.250	+22.660	1,519.245	1,175.350		

100 200010						
Name	Last Done	Change Over 5 Days	52 Weeks High	52 Weeks Low		
BERKSHIRE HATHAWAY INC	408,950.000	-8,451.440	544,389.260	396,500.000		
RH	212.260	-44.420	744.560	227.260		
BLACKROCK INC	609.040	-38.740	973.160	575.600		
BOSTON BEER CO INC	302.970	-38.320	1,017.320	287.000		
EPAM SYS INC	294.780	-32.940	725.400	168.593		

IDX (Rupiah)

10p duniers						
Name	Last Done	Change Over 5 Days	52 Weeks High	52 Weeks Low		
BAYAN RESOURCES TBK.	77,950.000	+13950.000	80,000.000	13,450.000		
DCI INDONESIA TBK.	36,750.000	+4775.000	59,000.000	31,975.000		
INTI BANGUN SEJAHTERA TBK.	8,275.000	+1625.000	10,300.000	3,420.000		
INDO-RAMA SYNTHETICS TBK.	10,750.000	+775.000	13,625.000	3,650.000		
LIPPO GENERAL INSURANCE TBK.	10,000.000	+700.000	10,800.000	3,450.000		

Top Losers											
Name	Last Done	Change Over 5 Days	52 Weeks High	52 Weeks Low							
SOLUSI TUNAS PRATAMA TBK.	36,700.000	-2,300.000	70,975.000	7,000.000							
DIAN SWASTATIKA SENTOSA TBK	35,050.000	-1,700.000	56,400.000	9,100.000							
INDO TAMBANGRAYA MEGAH TBK.	30,675.000	-1,525.000	37,000.000	13,800.000							
SUMBER GLOBAL ENERGY TBK.	1,300.000	-1,430.000	3,550.000	39.429							
UNITED TRACTORS TBK.	28,400.000	-875.000	33,375.000	18,525.000							

SET (Thai Baht)

Top Gainers											
Name	Last Done	Change Over 5 Days	52 Weeks High	52 Weeks Low							
SVH	474.000	+62.000	476.000	390.000							
DELTA	333.000	+20.000	790.000	287.000							
SCC	374.000	+8.000	436.000	355.000							
SFP	116.000	+7.000	149.000	100.000							
PTTEP	159.500	+5.500	178.500	100.500							

Top Losers											
Name	Last Done	Change Over 5 Days	52 Weeks High	52 Weeks Low							
JTS	140.000	-24.000	594.000	29.000							
INSURE	165.000	-15.000	287.000	22.000							
DTCI	26.500	-7.500	38.000	21.000							
сноті	118.500	-7.500	153.000	73.000							
BLA	40.250	-3.500	48.000	24.700							

HKEX (HKD)

Top Gainers											
Name	Last Done	Change Over 5 Days	52 Weeks High	52 Weeks Low							
YUM CHINA HOLDINGS INC	382.800	+51.800	517.000	281.000							
TRIP COM GROUP LTD	221.600	+40.300	278.400	123.300							
HONG KONG EXCHANGES & CLEARING	386.000	+26.600	544.000	314.000							
ASYMCHEM LABORATORIES (TIANJIN) CO	185.000	+19.900	388.000	139.000							
SUNNY OPTICAL TECHNOLOGY GROUP	127.900	+19.000	259.400	93.550							

Top Losers											
Name	Last Done	Change Over 5 Days	52 Weeks High	52 Weeks Low							
TENCENT HOLDINGS LIMITED	354.400	-20.600	580.742	297.000							
NIO INC	172.000	-12.200	199.200	100.800							
BILIBILI INC	201.000	-9.800	949.500	125.000							
ORIENT OVERSEAS INT	208.000	-8.400	284.800	111.300							
XD INC	20.450	-4.300	71.500	14.200							

SGX (SGD)

Top Gainers											
Name	Last Done	Change Over 5 Days	52 Weeks High	52 Weeks Low							
JMH USD	52.560	+0.890	65.270	49.980							
AMTD IDEA OV	12.800	+0.300	12.800	12.490							
LION-OSPL CHINA L CNY	9.081	+0.220	10.040	4.000							
ST ENGINEERING	4.080	+0.180	4.220	3.660							
PARKWAYLIFE REIT	4.870	+0.130	5.220	4.430							

	Top Losers							
Name	Last Done	Change Over 5 Days	52 Weeks High	52 Weeks Low				
NIO INC. USD OV	21.820	-1.630	25.350	14.200				
JARDINE C&C	28.290	-0.500	32.000	18.930				
GREAT EASTERN	19.600	-0.210	22.500	19.580				
UOB	26.250	-0.200	33.330	25.280				
DBS	29.680	-0.170	37.490	29.180				

Disclaimer: The information on this page is provided as a service to readers. It does not constitute financial advice and/or any investment recommendations. Past performance is not indicative of future results. We assume no liability for damages resulting from or arising out of the use of such information. It would be best if you did your own research to make your personal investment decisions wisely or consult a licenced investment advisor.

IT IS COUGH



Pankaj C Kumar

Pankaj is a former **CIO** and Head of Research, presently focused on economic, market and corporate analyses. The views expressed here are entirely the writer's own.

s inflation prints continue to scale new heights, with the latest June data out of Spain hitting a new record high of 10%, the work of any central banker is not an easy one, a point recognized by Jerome Powell, the Federal Reserve (Fed) Chair. While the Fed acknowledges the "strong shape" of the US economy and the Fed believes that it can reduce inflation to the targeted 2% rate, it is getting tougher to do so in recent months. Meanwhile, the International Monetary Fund (IMF) believes that the US will likely avoid recession this year and in 2023 on the back of the Fed's aggressive interest rate hike stance in tackling inflation pressure.

Domestically, Malaysia got a boost from S&P Global Ratings as the rating agency revised upwards Malaysia's long-term sovereign credit rating to stable from negative. The agency was also rather bullish in its projections for Malaysia's GDP growth outlook with a forecast of 6.1% this year as Malaysia stands to gain from firm commodity prices.

ECONOMY

Out of the US, the final June University of Michigan Consumer Sentiment Index fell to a record low of just 50.0 from the preliminary reading of 50.2. It was also the same story for the Conference Board's Consumer Confidence indicator, which came in at just 98.7 against the market forecast of a 100.0 print. In other news, the May 2022 New Home Sales leap-frogged by 10.7% m-o-m to a seasonally adjusted annual rate of 696,000 units, flatly beating market expectations of 590,000 units. Pending Home Sales rose by 0.7% m-o-m but were still down 13.6% y-o-y, while Durable Goods Order surged 0.7% m-o-m in May, beating market expectations of just a 0.2% increase.

More importantly, the headline and core Personal Consumption Expenditure for May surged by 6.3% and 4.7% y-o-y, which was a tad slower than the market expectations of a 6.4% and 4.8% gain, giving some room for investors to believe that we may have seen peak inflation prints but remain elevated for now.

Meanwhile, China's June official manufacturing and non-manufacturing Purchasing Managers' Index (PMI) rose above the 50 threshold mark to 50.2 and 54.7, well above last month's print of 49.6 and 47.8 respectively. However, the manufacturing PMI was slightly below the market forecast of a 50.5 reading while the non-manufacturing PMI for June was ahead of the market forecast of 50.5.

Down south, Singapore's inflation rate accelerated in May with the headline Consumer Price Index (CPI) hitting 5.6% y-o-y, spiking higher from the 5.4% y-o-y jump in the preceding month, while core inflation expanded by 3.6% y-o-y, the highest in 13 years, from 3.3% gain in April. Meanwhile, Vietnam was the first to present the 2Q 2022 GDP report card with a growth of 7.72%, well above the market estimate of 5.9% expansion and an acceleration from the revised 5.1% GDP growth in the preceding quarter.

Locally, Malaysia's May headline and core CPI too surged, with the former rising by 2.8% y-o-y while the latter increasing by 2.4% y-o-y. In other news, the May 2022 Producer Price Index-Local Production surged 11.2% y-o-y, mainly driven by a 20.6% jump in the mining index,



while the banking sector saw loans growth expanding by 5.0% y-o-y, the same as in April. Meanwhile, due to a surge in fuel cost, the government is expected to spend some RM5.8bil in electricity subsidies, of which some RM2.3bil is for domestic consumers. The subsidy is equivalent to 11.81 sen/KWh, which would have been otherwise charged to consumers under the imbalance cost pass-through (ICPT) surcharge.

CORPORATE

Inari Amertron is expected to invest RM283.3mil to take up a 54.5% stake in a joint venture with China Fortune-Tech Capital Co. Ltd (CFTC), which will undertake Outsourced Semiconductor Assembly and Test (OSAT) in China. Reach Energy has proposed a debt settlement exercise involving some RM206.5mil owed to Super Racer Ltd via the issuance of some 1.03bil new shares at RM0.20 each. Meanwhile, the Malaysian Communications and Multimedia Commission has issued a notice of no objection to the proposed merger between Digi and Celcom Axiata. In related news, six local telcos have agreed to take up a combined 70% equity stake in Digital National, the special purpose vehicle set up by the government to roll out the 5G network and related infrastructure.

EQUITY

Global markets were firmer on what is seen as a technical bounce from the recent selling pressure. Except for a 1.2% and 2.3% fall on the Jakarta Stock Exchange Composite Index and Taiwan Stock Exchange Weighted Index respectively, major markets saw gains of between 0.6% to as much as 2.8% on the Hang Seng Index. Stocks on Bursa Malaysia too rallied led by gains in the telco sector. The 30-stock KLCI added 13.17 pts or 0.9% to close at 1,444.22 pts

For the week ended June 29, retail market participants and local institutions slowed with an even smaller net inflow of just RM92.3mil and RM6.7mil respectively, leaving the foreign market participants as sole net sellers in the market with an outflow of RM99mil. With one day to go for the June monthly tally, net foreign selling of RM1.086bil recorded up to yesterday is the first monthly net outflow this year.

Year-to-date, foreigners and local retail market participants remain net buyers with an inflow of RM6.28bil and RM1.68bil respectively, leaving local institutions as net sellers with an outflow of RM7.96bil.

EYE ON WEEK AHEAD

Later today, a slew of S&P Global Manufacturing PMI for June is expected to be out and this includes those for the Eurozone, ASEAN, Malaysia, the JPMorgan Global Manufacturing PMI, and the US Institute for Supply Management (ISM) Manufacturing PMI, which is expected to ease to 55.0 from 56.1 in May. On Tuesday, July 5, the S&P Global Eurozone Composite PMI is due while the JPMorgan Global Composite PMI and the US ISM Services PMI are scheduled to be released on Wednesday, July 6.

As for interest rate, the Reserve Bank of Australia will make its rate decision on Tuesday, July 5, which consensus is expecting another 25bps hike in the Cash Rate, while the Federal Open Market Committee (FOMC) is expected to raise its Fed Fund Rate by 75bps to between 2.25-2.5% on Wednesday, July 6. The market watchers will also pay close attention to Jerome Powell's press statement following the FOMC meeting.

Locally, the key event to watch will be the Monetary Policy Statement to be released on Wednesday, July 6, as Bank Negara Malaysia (BNM) is likely to raise the Overnight Policy Rate by 25bps to 2.25% from 2.00% currently. The next day, all eyes will again be on BNM too as Malaysia's international reserves as at June 30 will be released. The 2Q-ended international reserves position will also see adjustments made to the ringgit value of Malaysia's reserves as BNM typically makes the translation adjustment every quarter.

On Thursday, July 7, the Department of Statistics will be releasing the May employment data, which will see further improvement in employed persons as the unemployment rate will likely hold steady at 3.9%, as in the preceding month.

INVESTING IN INFLATIONARY CHALLENGING **ECONOMIC** ENVIRONMENT



Devanesan Evanson

Chief Executive Officer, Minority **Shareholders Watch** Group

hat the US Federal Reserve (Fed) has gone on an overdrive to stem inflation by rising interest rate has sent Wall Street into a bear market or a situation whereby an index like the S&P 500, the Dow Jones Industrial Average (DJIA), Nasdaq Composite or even an individual stock has fallen 20% or more from their recent high. In the week ended 17 June, the S&P 500 dropped 5.8%, its biggest weekly loss since March 2020 – dipping deeper into bear market territory. Meanwhile, the blue-chip DJIA slid 4.8% to fall below 30,000 for the first time since January 2021. During the same period, the techheavy Nasdaq slipped 4.8%, down 33% from its record high. The market retreat at Wall Street is in tandem with the Fed's hawkish measure of raising its benchmark interest rates by 0.75% in its most



aggressive hike since 1994. This came about after the US consumer price index (CPI) rose 8.6% in May from a year ago, the highest increase since December 1981. Core inflation excluding food and energy rose 6%. Both were higher than expected. Having brought the level of its benchmark funds rate to a range of 1.5%-1.75% – the highest since just before the COVID-19 pandemic began in March 2020 - the Federal Open Market Committee (FOMC) now is expected to further hike existing rate to 3.40% by end-2022 which is higher than the initial expectation of 1.90% forecasted in March 2022.

THE RIPPLE EFFECTS

The Fed's incessant stance of tightening the interest rate rather than normalisation will create considerable pressure on Asian central banks to accelerate their rate hikes, especially in the context of recent portfolio investment outflows across the region. US Fed chairman Jerome Powell had also indicated a 50 to 75 basis points (bps) rate hike for the next FOMC meeting on 26th to 27th July. Back home, Bank Negara Malaysia (BNM) is expected to increase the overnight policy rate (OPR) by 25bps in its next Monetary Policy Committee (MPC) meeting from 5th to 6th July after the 25bps hike at the previous 10th and 11th May meeting. Economists expect "hawkish" pivots among ASEAN central banks after the Fed's frontloading its interest rate hikes. They now projected another 25bps hike by end-2022 to raise the OPR to 2.5% versus the previous view of another 25bps hike later in 2H 2022 to 2.25%.

INFLATIONARY IMPACT ON INVESTORS

The above chain of events has resulted in Bursa Malaysia being shrouded in volatility as investors recalibrate risks around (i) elevated inflation, (ii) potential capital outflows amidst an aggressive Fed, (iii) protracted Russia-Ukraine war, (iv) heightened US-China conflict and (v) political fluidity amid speculation of 15th General Election in 2H22. Briefly, inflation diminishes the purchasing power of consumers while



inflating input prices resulting in manufacturers having to pass their higher production cost to consumers. Unless their incomes rise in tandem and adequate measures are put in place to contain inflation and preserve employment, consumers may see an erosion in their purchasing power.

When the purchasing power of consumers goes down, they are only able to purchase less with the same amount of money. Such development is normally negative for consumer-driven stocks like FMCG (fast moving consumer goods) or consumer durables as the ability of consumers to spend goes down. These companies may have to absorb higher production costs or even reduce their profits if they are unable to pass the increased costs to consumers. When inflation goes up and the interest rates also go up, the cost of capital will also move up in tandem. Cost of capital is a combination of cost of equity and the cost of debt. When the bond yields go up, the cost of capital goes up, too, hence the future cash flows of the company will be valued lower. Given that discounting future cash flows is one of the equity valuation methods, whenever the rate of discounting goes up obviously equity valuations go down.

GROWTH VS VALUE STOCK

Although there is no perfect inflation hedge, historical data shows that value investing strategies have performed very well - on average during inflationary periods but generally do not fare that well during periods of low inflation. As its name implies, growth investing values companies on their future earnings as opposed to their past or present earnings while inflation is the process by which money in the future becomes less valuable in the present. Therefore, in high inflation periods, future earnings become less valuable and current earnings become correspondingly more valuable. Since "value stocks" are valued on their current earnings, it has been said that inflationary periods are better for value stocks (e.g., banks) than for growth stocks (e.g., tech companies) and vice versa.

In a calm economic climate, investors expect growth stocks to earn substantial capital gains because of strong growth in the underlying company. This expectation can result in these stocks appearing overvalued because of their generally high price-to-earnings (PE) ratios. On the contrary, value stocks are often under-rated or ignored by the market, but they may eventually gain value. Investors also attempt to profit from the dividends they typically pay. Value stocks tend to trade at a low PE ratio.

BEST STOCKS FOR INFLATIONARY PERIODS

More broadly, stocks are expected to take a hit when inflation spikes, but inflation can also mean that the economy is growing. Since inflation increases the cost of goods, businesses with less reliance on raw materials could be expected to perform better than those with costintensive products. Blue-chip stocks may also perform better than growth stocks during inflationary periods because they generally carry less debt. Also, any rise in interest rates will increase financing costs for a company that depends on debt-fueled growth. Banks are on the other end of that equation – their profit on loans increases when interest rates rise. However, higher interest rate may also suppress credit demand from consumers. While theoretically inflation may be negative for bonds and equities, a certain degree of rising inflation is synonymous with growth in gross domestic product (GDP). Even in major economies like the US and Japan, efforts are being placed to revive inflation back to the 2% level. That is supposed to be the cut-off level which will spur growth. Looking back at world growth over the last 20 years, one would notice that GDP has never grown substantially when the inflation was at very low level. While obscenely high inflation can wreak havoc on economy, certain threshold of inflation is required to incentivise producers and businesses. Henceforth, rising inflation has certain downside risks, but it is also essential for growth.

Striking this delicate balance is essential to keep the macro economy on a right footing.

INSIDER ACTIVITY

FRIDAY JUL 01, 2022 Invest | 33

DEFINITION: Insider Activity shows the trades made by substantial shareholders or directors of the company. Purchases by the directors and company share buyback may indicate the share price is undervalued and brings confidence to the price trend of the share price.



ShareInvestor WebPro > Fundamental > Insider Trades > click Search tab > Select Bursa > click Stock name > scroll up and leave at <Select Counter> Type Date Range for Announcement Date > click Search

Notice Period is 19 June 2	2022 – 25 Ju	ne 2022			
Effective Change Date	Stock Name	Buyer/ Seller Name [Classification]	Bought / (Sold) ['000]	No. of S After T ['00	rade 0]
			Total	Total	% Held
21 Jun 2022 - 21 Jun 2022	3A	MR TEO KWEE HOCK [SSH]	9	48,475	9.913
22 Jun 2022 - 22 Jun 2022	ABLEGLOB	MR NG KENG HOE (HUANG QINGHE) [DIR/CEO]	141	37,443	12.174
22 Jun 2022 - 22 Jun 2022	ABLEGLOB	MR NG KENG HOE (HUANG QINGHE) [SSH]	141	37,443	12.174
22 Jun 2022 - 22 Jun 2022	ABLEGLOB	LAI SHIN LIN [SSH]	141	37,443	12.174
22 Jun 2022 - 22 Jun 2022 20 Jun 2022 - 20 Jun 2022	ABLEGLOB	DATUK KAMALUDIN BIN YUSOFF [DIR/CEO]	100 -230	13,601	4.422
17 Jun 2022 - 17 Jun 2022	ABMB	EMPLOYEES PROVIDENT FUND BOARD [SSH] EMPLOYEES PROVIDENT FUND BOARD [SSH]	-36	175,167 175,397	11.315
16 Jun 2022 - 16 Jun 2022	ABMB	EMPLOYEES PROVIDENT FUND BOARD [SSH]	-14	175,434	11.332
15 Jun 2022 - 15 Jun 2022	ABMB	EMPLOYEES PROVIDENT FUND BOARD [SSH]	-18	175,448	11.333
17 Jun 2022 - 17 Jun 2022	ADVCON	MR PHAM SOON KOK [SSH]	320	27,613	5.72
17 Jun 2022 - 20 Jun 2022	ADVPKG	MR LIEW KIT [SSH]	-0.1	1,821	9.258
17 Jun 2022 - 20 Jun 2022	ADVPKG	KSL CAPITAL SDN BHD [SSH]	104	1,820	9.253
20 Jun 2022 - 21 Jun 2022	ADVPKG	MR PETER LING EE KONG [SSH]	-15	2,066	10.505
20 Jun 2022 - 21 Jun 2022	ADVPKG	MR PETER LING EE KONG [DIR/CEO]	-15	2,066	10.505
20 Jun 2022 - 21 Jun 2022	ADVPKG	MR ANDREW LING YEW CHUNG [DIR/CEO]	15	60	0.305
21 Jun 2022 - 21 Jun 2022	AEON	EMPLOYEES PROVIDENT FUND BOARD [SSH]	223	144,213	10.272
20 Jun 2022 - 20 Jun 2022	AEON	EMPLOYEES PROVIDENT FUND BOARD [SSH]	297	143,972	10.254
17 Jun 2022 - 17 Jun 2022	AEON	EMPLOYEES PROVIDENT FUND BOARD [SSH]	-90	143,623	10.23
16 Jun 2022 - 16 Jun 2022	AEON	EMPLOYEES PROVIDENT FUND BOARD [SSH]	-202	143,505	10.221
15 Jun 2022 - 15 Jun 2022	AEON	EMPLOYEES PROVIDENT FUND BOARD [SSH]	-192	143,707	10.236
23 Jun 2022 - 23 Jun 2022	AIRPORT	KUMPULAN WANG PERSARAAN (DIPERBADANKAN) [SSH]	77	94,107	5.672
21 Jun 2022 - 21 Jun 2022	AIRPORT	EMPLOYEES PROVIDENT FUND BOARD [SSH]	517	254,425	15.334 5.667
22 Jun 2022 - 22 Jun 2022 17 Jun 2022 - 17 Jun 2022	AIRPORT	KUMPULAN WANG PERSARAAN (DIPERBADANKAN) [SSH] EMPLOYEES PROVIDENT FUND BOARD [SSH]	317	94,030 254,366	15.331
20 Jun 2022 - 20 Jun 2022	AIRPORT	KUMPULAN WANG PERSARAAN (DIPERBADANKAN) [SSH]	35	93,513	5.636
16 Jun 2022 - 16 Jun 2022	AIRPORT	EMPLOYEES PROVIDENT FUND BOARD [SSH]	40	254,049	15.312
17 Jun 2022 - 17 Jun 2022	AIRPORT	KUMPULAN WANG PERSARAAN (DIPERBADANKAN) [SSH]	235	93,479	5.634
15 Jun 2022 - 15 Jun 2022	AIRPORT	EMPLOYEES PROVIDENT FUND BOARD [SSH]	80	254,009	15.309
20 Jun 2022 - 21 Jun 2022	AJIYA	DATO' YAP KUAK FONG [SSH]	-4,190	15,673	5.524
21 Jun 2022 - 21 Jun 2022	ALLIANZ	EMPLOYEES PROVIDENT FUND BOARD [SSH]	3	11,975	6.729
20 Jun 2022 - 23 Jun 2022	AME	MR CHANG TIAN KWANG [DIR/CEO]	30	255	0.04
21 Jun 2022 - 23 Jun 2022	ANCOMNY	DATO SIEW KA WEI [DIR/CEO]	161	184,020	21.444
21 Jun 2022 - 23 Jun 2022	ANCOMNY	DATO' SIEW KA WEI [SSH]	161	184,020	21.444
17 Jun 2022 - 21 Jun 2022	ANCOMNY	MR LEE CHEUN WEI [SSH]	205	50,950	5.934
17 Jun 2022 - 21 Jun 2022	ANCOMNY	MR LEE CHEUN WEI [DIR/CEO]	205	50,950	5.934
16 Jun 2022 - 20 Jun 2022	ANCOMNY	DATO SIEW KA WEI [DIR/CEO]	-1,068	183,859	21.416
16 Jun 2022 - 20 Jun 2022	ANCOMNY	DATO SIEW KA WEI [SSH]	-1,068	183,859	21.416
16 Jun 2022 - 16 Jun 2022 21 Jun 2022 - 21 Jun 2022	ANCOMNY ANEKA-WA	DATO SIEW KA WEI [DIR/CEO]	6	42,317	26.637 16.821
23 Jun 2022 - 23 Jun 2022	ANNJOO	MR LOKE KIEN TUCK [DIR/CEO] MR LIM SENG QWEE [SSH]	40	49,783 270,790	48.506
22 Jun 2022 - 22 Jun 2022	ANNJOO	MR LIM SENG QWEE [SSH]	20	270,750	48.499
20 Jun 2022 - 20 Jun 2022	ANNJOO	MR LIM SENG QWEE [SSH]	20	270,730	48.495
17 Jun 2022 - 17 Jun 2022	ANNJOO	MR LIM SENG QWEE [SSH]	20	270,710	48.492
21 Jun 2022 - 21 Jun 2022	AXIATA	EMPLOYEES PROVIDENT FUND BOARD [SSH]	-492	1,550,798	16.899
20 Jun 2022 - 20 Jun 2022	AXIATA	EMPLOYEES PROVIDENT FUND BOARD [SSH]	-418	1,551,289	16.904
15 Jun 2022 - 15 Jun 2022	AXIATA	EMPLOYEES PROVIDENT FUND BOARD [SSH]	-714	1,551,708	16.909
21 Jun 2022 - 21 Jun 2022	AXREIT	EMPLOYEES PROVIDENT FUND BOARD [SSH]	-605	263,486	16.056
17 Jun 2022 - 17 Jun 2022	AXREIT	EMPLOYEES PROVIDENT FUND BOARD [SSH]	-99	264,091	16.093
22 Jun 2022 - 23 Jun 2022	BAUTO	DATO' AMER HAMZAH BIN AHMAD [SSH]	250	172,517	14.844
22 Jun 2022 - 23 Jun 2022	BAUTO	DATO' SRI YEOH CHOON SAN [DIR/CEO]	250	171,604	14.766
22 Jun 2022 - 23 Jun 2022	BAUTO	DATO' SRI YEOH CHOON SAN [SSH]	250	171,604	14.766
22 Jun 2022 - 23 Jun 2022	BAUTO	DATO' LEE KOK CHUAN [DIR/CEO]	300	171,594	14.765
22 Jun 2022 - 23 Jun 2022	BAUTO	DATO' LEE KOK CHUAN [SSH] DYNAMIC MILESTONE SDN BHD [SSH]	300	171,594	14.765 14.462
22 Jun 2022 - 23 Jun 2022 22 Jun 2022 - 22 Jun 2022	BAUTO	PRUDENTIAL PLC [SSH]	250 170	168,073 61,634	5.3
21 Jun 2022 - 21 Jun 2022	BAUTO	PRUDENTIAL PLC [SSH]	-170	61,464	5.28
21 Jun 2022 - 21 Jun 2022	BAUTO	KUMPULAN WANG PERSARAAN (DIPERBADANKAN) [SSH]	-700	62,818	5.406
20 Jun 2022 - 21 Jun 2022	BAUTO	DATO' AMER HAMZAH BIN AHMAD [SSH]	350	172,267	14.822
20 Jun 2022 - 21 Jun 2022	BAUTO	DATO' SRI YEOH CHOON SAN [SSH]	350	171,354	14.744
20 Jun 2022 - 21 Jun 2022	BAUTO	DATO' SRI YEOH CHOON SAN [DIR/CEO]	350	171,354	14.744
20 Jun 2022 - 21 Jun 2022	BAUTO	DATO' LEE KOK CHUAN [DIR/CEO]	500	171,294	14.739
20 Jun 2022 - 21 Jun 2022	BAUTO	DATO' LEE KOK CHUAN [SSH]	500	171,294	14.739
20 Jun 2022 - 21 Jun 2022	BAUTO	DYNAMIC MILESTONE SDN BHD [SSH]	350	167,823	14.44
20 Jun 2022 - 20 Jun 2022	BAUTO	ABRDN PLC (FORMERLY KNOWN AS STANDARD LIFE ABER-	548	71,330	6.138
00.1000	BALLET	DEEN PLC) [SSH]	F.40	74.000	
20 Jun 2022 - 20 Jun 2022	BAUTO	ABERDEN ASSET MANAGEMENT PLC [SSH]	548	71,330	6.138
20 Jun 2022 - 20 Jun 2022	BAUTO	ABRDN MALAYSIA SDN BHD (FORMERLY KNOWN AS ABER- DEEN STANDARD INVESTMENTS (MALAYSIA) SDN BHD) [SSH]	548	69,766	6.003
20 Jun 2022 - 20 Jun 2022	BAUTO	KUMPULAN WANG PERSARAAN (DIPERBADANKAN) [SSH]	548	63,518	5.466
16 Jun 2022 - 17 Jun 2022	BAUTO	DATO' AMER HAMZAH BIN AHMAD [SSH]	100	171,917	14.792
16 Jun 2022 - 17 Jun 2022	BAUTO	DATO' SRI YEOH CHOON SAN [DIR/CEO]	100	171,004	14.714
16 Jun 2022 - 17 Jun 2022	BAUTO	DATO' SRI YEOH CHOON SAN [SSH]	100	171,004	14.714
16 Jun 2022 - 17 Jun 2022	BAUTO	DATO' LEE KOK CHUAN [DIR/CEO]	100	170,794	14.696
16 Jun 2022 - 17 Jun 2022	BAUTO	DATO' LEE KOK CHUAN [SSH]	100	170,794	14.696
16 Jun 2022 - 17 Jun 2022	BAUTO	DYNAMIC MILESTONE SDN BHD [SSH]	100	167,473	14.41
21 Jun 2022 - 21 Jun 2022	ВІМВ	EMPLOYEES PROVIDENT FUND BOARD [SSH]	500	289,319	13.424
20 Jun 2022 - 20 Jun 2022	ВІМВ	EMPLOYEES PROVIDENT FUND BOARD [SSH]	392	288,819	13.401
17 Jun 2022 - 17 Jun 2022	BIMB	EMPLOYEES PROVIDENT FUND BOARD [SSH]	437	288,426	13.382
16 Jun 2022 - 16 Jun 2022	RIMR	EMPLOYEES PROVIDENT FLIND ROARD [SSH]	-42	287 989	13 362

EMPLOYEES PROVIDENT FUND BOARD [SSH]

N: B : 1: 401		****			
Notice Period is 19 June :	Stock Name	ne 2022 Buyer/ Seller Name [Classification]	Bought / (Sold) ['000]	No. of S After T ['00	rade
	, tunic		Total	Total	% Held
15 Jun 2022 - 15 Jun 2022	BIMB	EMPLOYEES PROVIDENT FUND BOARD [SSH]	866	288,031	13.364
23 Jun 2022 - 23 Jun 2022	BINTAI	ENCIK NOOR AZRI BIN DATO' SRI NOOR AZERAI [DIR/CEO]	500	11,300	1.324
22 Jun 2022 - 22 Jun 2022	BJFOOD	DATO' SYDNEY LAWRANCE QUAYS [DIR/CEO]	-30	850	0.236
21 Jun 2022 - 21 Jun 2022	BJFOOD	TAN SRI DATO' SERI VINCENT TAN CHEE YIOUN [SSH]	-3,200	205,129	56.895
20 Jun 2022 - 21 Jun 2022 20 Jun 2022 - 21 Jun 2022	BOILERM	DR CHIA SONG KUN [DIR/CEO] DR CHIA SONG KUN [SSH]	238	270,651 270,651	52.45 52.45
20 Jun 2022 - 21 Jun 2022	BOILERM	CBG (L) PTE LTD [SSH]	238	270,051	52.43
20 Jun 2022 - 21 Jun 2022	BOILERM	QL GREEN RESOURCES SDN. BHD. [SSH]	238	270,251	52.37
20 Jun 2022 - 21 Jun 2022	BOILERM	QL RESOURCES BERHAD [SSH]	238	270,251	52.37
20 Jun 2022 - 21 Jun 2022	BOILERM	CBG (L) FOUNDATION [SSH]	238	270,251	52.37
17 Jun 2022 - 17 Jun 2022	BOILERM	DR CHIA SONG KUN [DIR/CEO]	177	270,412	52.41
17 Jun 2022 - 17 Jun 2022 17 Jun 2022 - 17 Jun 2022	BOILERM	DR CHIA SONG KUN [SSH] QL RESOURCES BERHAD [SSH]	177	270,412 270,012	52.41 52.33
17 Jun 2022 - 17 Jun 2022	BOILERM	CBG (L) PTE LTD [SSH]	177	270,012	52.33
17 Jun 2022 - 17 Jun 2022	BOILERM	CBG (L) FOUNDATION [SSH]	177	270,012	52.33
17 Jun 2022 - 17 Jun 2022	BOILERM	QL GREEN RESOURCES SDN. BHD. [SSH]	177	270,012	52.33
21 Jun 2022 - 21 Jun 2022	BONIA	MR CHIANG SANG SEM [DIR/CEO]	6,219	144,500	71.892
21 Jun 2022 - 21 Jun 2022	BONIA	MR CHIANG SANG SEM [SSH]	6,219	132,969	66.155
24 Jun 2022 - 24 Jun 2022 24 Jun 2022 - 24 Jun 2022	BORNOIL	DATUK JOSEPH LEE YOK MIN @ AMBROSE [DIR/CEO] MT 23 RESOURCES LTD [SSH]	250 752,536	1,430,097 752,536	19.099 9.14
24 Jun 2022 - 24 Jun 2022	BORNOIL	JANE BINTI RANJAH [SSH]	752,536	752,536	9.14
24 Jun 2022 - 24 Jun 2022	BORNOIL	DATO AWANG BIN AHMAD @ AWANG ARIFFIN [SSH]	752,536	752,536	9.14
24 Jun 2022 - 24 Jun 2022	BORNOIL	AA DAMAI SENTRAL SDN BHD [SSH]	752,536	752,536	9.14
24 Jun 2022 - 24 Jun 2022	BORNOIL	AA DAMAI SENTRAL SDN BHD [SSH]	677,282	677,282	8.226
23 Jun 2022 - 23 Jun 2022	BORNOIL	DATUK JOSEPH LEE YOK MIN @ AMBROSE [DIR/CEO]	150	1,429,847	19.095
22 Jun 2022 - 22 Jun 2022 21 Jun 2022 - 21 Jun 2022	BORNOIL	DATUK JOSEPH LEE YOK MIN @ AMBROSE [DIR/CEO] DATUK JOSEPH LEE YOK MIN @ AMBROSE [DIR/CEO]	50	1,429,697	19.093 19.093
20 Jun 2022 - 20 Jun 2022	BORNOIL	DATUK JOSEPH LEE YOK MIN @ AMBROSE [DIR/CEO]	100	1,429,597	19.093
21 Jun 2022 - 21 Jun 2022	CAREPLS	MADAM YEW YEE PENG [DIR/CEO]	-600	7,679	1.352
20 Jun 2022 - 20 Jun 2022	CCB	JARDINE CYCLE & CARRIAGE LIMITED [SSH]	70	90,664	89.994
20 Jun 2022 - 20 Jun 2022	CCB	JMH INVESTMENTS LIMITED [SSH]	70	90,664	89.994
20 Jun 2022 - 20 Jun 2022	CCB	JARDINE STRATEGIC SINGAPORE PTE LTD [SSH]	70	90,664	89.994
20 Jun 2022 - 20 Jun 2022 20 Jun 2022 - 20 Jun 2022	CCB	JARDINE STRATEGIC LIMITED [SSH] JSH ASIAN HOLDINGS LIMITED [SSH]	70	90,664	89.994 89.994
20 Jun 2022 - 20 Jun 2022	CCB	JARDINE MATHESON HOLDINGS LIMITED [SSH]	70	90,664	89.994
21 Jun 2022 - 22 Jun 2022	CGB	MR CHEW HIAN TAT [DIR/CEO]	320	29,948	25.743
21 Jun 2022 - 22 Jun 2022	CGB	MR CHEW HIAN TAT [SSH]	320	26,948	25.743
17 Jun 2022 - 17 Jun 2022	CGB	MR CHEW HIAN TAT [SSH]	400	29,628	25.468
17 Jun 2022 - 17 Jun 2022	CGB	MR CHEW HIAN TAT [DIR/CEO]	400 17	29,628	25.468
23 Jun 2022 - 23 Jun 2022 21 Jun 2022 - 21 Jun 2022	CIHLDG	DATO' SUKUMARAN S/O RAMASAMY [DIR/CEO] DATO' SUKUMARAN S/O RAMASAMY [DIR/CEO]	22	3,523 3,506	2.175
20 Jun 2022 - 20 Jun 2022	CIHLDG	DATO' SUKUMARAN S/O RAMASAMY [DIR/CEO]	10	3,483	2.15
22 Jun 2022 - 22 Jun 2022	CIMB	KUMPULAN WANG PERSARAAN (DIPERBADANKAN) [SSH]	-362	703,883	6.72
21 Jun 2022 - 21 Jun 2022	CIMB	KUMPULAN WANG PERSARAAN (DIPERBADANKAN) [SSH]	1,417	704,245	6.72
20 Jun 2022 - 20 Jun 2022	CIMB	EMPLOYEES PROVIDENT FUND BOARD [SSH]	3,000	1,718,141	16.4
17 Jun 2022 - 17 Jun 2022 20 Jun 2022 - 20 Jun 2022	CIMB	EMPLOYEES PROVIDENT FUND BOARD [SSH] KUMPULAN WANG PERSARAAN (DIPERBADANKAN) [SSH]	1,600 -1,064	1,715,141 702,828	16.37 6.71
16 Jun 2022 - 16 Jun 2022	CIMB	EMPLOYEES PROVIDENT FUND BOARD [SSH]	107	1,713,541	16.36
17 Jun 2022 - 17 Jun 2022	CIMB	KUMPULAN WANG PERSARAAN (DIPERBADANKAN) [SSH]	1,450	703,892	6.72
15 Jun 2022 - 15 Jun 2022	CIMB	EMPLOYEES PROVIDENT FUND BOARD [SSH]	366	1,713,399	16.36
16 Jun 2022 - 16 Jun 2022	CITAGLB	DATO' SRI TENGKU UZIR BIN TENGKU DATO' UBAIDILLAH [DIR/ CEO]	-3,200	38,859	3.661
20 Jun 2022 - 20 Jun 2022	CJCEN	MR YEAP KHOO SOON EDWIN [DIR/CEO]	89	3,571	0.613
21 Jun 2022 - 21 Jun 2022	CLMT	EMPLOYEES PROVIDENT FUND BOARD [SSH]	23	291,526	13.527
23 Jun 2022 - 23 Jun 2022 23 Jun 2022 - 23 Jun 2022	COASTAL	MR NG CHIN HENG [DIR/CEO] MADAM PANG FONG THAU [SSH]	400	246,331 245,626	46.783 46.649
23 Jun 2022 - 23 Jun 2022	COASTAL	MR NG CHIN HENG [SSH]	400	245,626	46.649
23 Jun 2022 - 23 Jun 2022	CRG	DATO' SRI CHIANG FONG YEE [DIR/CEO]	6	272,857	33.868
23 Jun 2022 - 23 Jun 2022	CRG	DATO' SRI CHIANG FONG YEE [SSH]	6	199,218	24.728
20 Jun 2022 - 22 Jun 2022	CRG	DATO' SRI CHIANG FONG YEE [DIR/CEO]	276	272,851	33.867
20 Jun 2022 - 22 Jun 2022	CRG	DATO' SRI CHIANG FONG YEE [SSH]	276	199,212	24.727
17 Jun 2022 - 17 Jun 2022 17 Jun 2022 - 17 Jun 2022	CRG	DATO' SRI CHIANG FONG YEE [DIR/CEO] DATO' SRI CHIANG FONG YEE [SSH]	158 158	272,575 198,936	33.833 24.693
23 Jun 2022 - 24 Jun 2022	CTOS	CREADOR II LLC [SSH]	860	700,592	30.329
23 Jun 2022 - 24 Jun 2022	CTOS	INODES LIMITED [SSH]	860	700,592	30.329
22 Jun 2022 - 22 Jun 2022	CTOS	CREADOR II LLC [SSH]	650	699,732	30.291
22 Jun 2022 - 22 Jun 2022	CTOS	INODES LIMITED [SSH]	650	699,732	30.291
21 Jun 2022 - 21 Jun 2022	CTOS	INODES LIMITED [SSH]	150	699,082	30.263
21 Jun 2022 - 21 Jun 2022 23 Jun 2022 - 23 Jun 2022	CTOS	CREADOR II LLC [SSH] MR WONG THEAN SOON [SSH]	150 30,000	699,082 119,808	30.263 12.68
23 Jun 2022 - 23 Jun 2022 16 Jun 2022 - 16 Jun 2022	DATAPRP	DATO MOHD RIZAL BIN MOHD JAAFAR [DIR/CEO]	100	2,100	0.311
23 Jun 2022 - 23 Jun 2022	DBHD	JOHOR CORPORATION [SSH]	29	272,647	83.435
23 Jun 2022 - 23 Jun 2022	DBHD	JLAND GROUP SDN. BHD. (FORMERLY KNOWN AS ABSOLUTE AMBIENT SDN. BHD.) [SSH]	29	228,683	69.981
22 Jun 2022 - 22 Jun 2022	DBHD	JOHOR CORPORATION [SSH]	7	272,618	83.426
22 Jun 2022 - 22 Jun 2022	DBHD	JLAND GROUP SDN. BHD. (FORMERLY KNOWN AS ABSOLUTE AMBIENT SDN. BHD.) [SSH]	7	228,654	69.972
21 Jun 2022 - 21 Jun 2022 21 Jun 2022 - 21 Jun 2022	DBHD	JOHOR CORPORATION [SSH] JLAND GROUP SDN. BHD. (FORMERLY KNOWN AS ABSOLUTE AMBIENT SDN. BHD.) [SSH]	197 197	272,611 228,646	83.424 69.97

Disclaimer: The Information in Insider Activity is extracted from www.shareinvestor.com/fundamental/insider_trades. The information on this page is provided as a service to readers. It does not constitute financial advice and/or any investment recommendations. We assume no liability for damages resulting from or arising out of the use of such information. Whilst every effort is made to ensure accuracy, the information presented is not the official record of shareholder fillings. Readers are advised to read the original fillings on the Bursa Malaysia website at www.bursamalaysia.com







StromWatch Asia Tele:+65.9817.3378 Email: ll.stromasia@gmail.com WWW.STROMWATCH.SWISS

Mathematical	Notice Period is 19 June 2	2022 – 25 Ju	ne 2022				Notice Period is 19 June	2022 - 25 Ju	ne 2022			
Manus Ambie Manus Manu	Effective Change Date		Buyer/ Seller Name [Classification]	/ (Sold) ['000]	After T ['00	rade 0]	Effective Change Date		Buyer/ Seller Name [Classification]	/ (Sold) ['000]	After T ['000	rade 0]
1.00 1.00	20 Jun 2022 - 20 Jun 2022	DBHD	JOHOR CORPORATION [SSH]				20 Jun 2022 - 20 Jun 2022	HARTA	EMPLOYEES PROVIDENT FUND BOARD [SSH]			
March Marc			JLAND GROUP SDN. BHD. (FORMERLY KNOWN AS ABSOLUTE									
The Part Section 19	17 Jun 2022 - 17 Jun 2022	DBHD		6	272,413	83.363						
1.00	17 Jun 2022 - 17 Jun 2022	DBHD		6	228,449	69.909	21 Jun 2022 - 22 Jun 2022	HEXTAR	DATO' ONG CHOO MENG [SSH]	-6,614	837,669	64.356
Page 19				-								
Page 19							21 Jun 2022 - 22 Jun 2022	HEXTAR	DATO' ONG SOON HO [DIR/CEO]	-6,614	722,615	55.517
Section Control Cont												
Part								HIBISCS		20,000	214,359	10.652
Mathematical Math												
1966 1966								HLBANK	EMPLOYEES PROVIDENT FUND BOARD [SSH]	-184	206,680	9.905
1985 1985												
1967 1967 1968										-0.1		0.321
1967 1967 1967 1967 1968 1968 1968 1969												
The content of the							21 Jun 2022 - 21 Jun 2022	HTPADU	DATO' SRI MOHD HILMEY BIN MOHD TAIB [DIR/CEO]	59	17,800	17.584
1968	22 Jun 2022 - 22 Jun 2022	DLADY	AMANAHRAYA TRUSTEES BERHAD - AMANAH SAHAM	5		7.552						
1966 1966	21 Jun 2022 - 21 Jun 2022	DLADY	AMANAHRAYA TRUSTEES BERHAD - AMANAH SAHAM	6	4,828	7.544						
Marie Mari	17 Jun 2022 - 17 Jun 2022	DLADY		4	4,823	7.535			1 11 1			
1966 1966	15 Jun 2022 - 15 Jun 2022	DLADY		8	4.818	7.529						
1966 1966			BUMIPUTERA [SSH]									
								-				
								-				
1968 1968 1969								-				
1965 1965	22 Jun 2022 - 22 Jun 2022		LEE SU HUI-FEN ALSO KNOWN AS FLORA SU [SSH]	103	51,822							
Page					- ,							
1965 1966	20 Jun 2022 - 20 Jun 2022	DUFU	PRUDENTIAL PLC [SSH]	102	26,548	5.017				,		
19.1 19.1												
1.00 1.00			DATO LIM KIAN ONN [SSH]						MADAM KOK CHIN SEOW [SSH]			
1.00 1.00			1 1			-						
Manuary Automation Manuary M							16 Jun 2022 - 22 Jun 2022		LEGACY TRUST COMPANY LIMITED [SSH]	-,	32,805	10.001
Manuface				-								
Mathematical Math							16 Jun 2022 - 16 Jun 2022	JADEM	DATO SRI CHONG WEI CHUAN [SSH]	-100	21,507	6.557
1.00 1.00												
Part						_		JIANKUN				
Manuface												
Part												
1.												
19th												
Part						_						
Mar				-								
Page 22 Page 32 Page 34 Page						_						
Part												
1.												
1.												
Mark						_						
Part										-		
1						_						
1.0 1.0												
Authority Company Co												
Second S												
1	23 Jun 2022 - 23 Jun 2022	GAMUDA		1,000	205,890	8.06						
Part												
1												
Part		_										
1												
Start Star							16 Jun 2022 - 17 Jun 2022		ESTATE OF LATE MR LIM KWAN HWA [SSH]		1,215,298	
22 Jun 2022 2. Jun 2022 CR An MARY @SAFIAH MARY [SH] 600 51.50 51.50 41.50 20 Jun 2022 - 2 Jun 2022 KPOWED CK SARAH AZEREN BINT IABUL SAMM [TIRCH (DIR COLOR)] 41.00												
2 Jun 2022 - 2 Jun 2022 GENP MPULAN WANG PERSARAN (DIPERBADANKAN) [SSH] 20 d 7.481 20 Jun 2022 - 20 Jun 2022 8SSC MR YAP CHEE KHENG [SIRCI] 90 9.80 8.291 1.5 Jun 2022 - 1.5 Jun 2022 6ENP MEMOVEES PROVIDENT FUND BOARD [SSH] 50 1.1 Jun 2022 - 1.5 Jun 2022 6ENP MEMOVEES PROVIDENT FUND BOARD [SSH] 50 1.1 Jun 2022 - 1.5 Jun 2022 6ENP MEMOVEES PROVIDENT FUND BOARD [SSH] 50 1.1 Jun 2022 - 1.5 Jun 2022 6ENP MEMOVEES PROVIDENT FUND BOARD [SSH] 50 1.1 Jun 2022 - 1.5 Jun 2022 6TRONIC MR NG KWENG CHONG [DIR/CCO] 12 Jun 2022 - 1.5 Jun 2022 - 1.5 Jun 2022 6TRONIC MR NG KWENG CHONG [DIR/CCO] 12 Jun 2022 - 1.5 Jun 2022 - 1.5 Jun 2022 - 2.5 Jun 2022 - 2.5 Jun 2022 4ANDAL ANDAL MISCHING MEMORIAN [SSH] 300 1.2 Jun 2022 - 2.5 Jun 2022 4ANDAL MISCHING MEMORIAN [SSH] 300 4.3 Jun 2022 - 2.5 Jun 2022 4ANDAL MISCHING MEMORIAN [SSH] 300 4.5 Jun 2022 - 2.5 Jun 2022 4ANDAL MISCHING MEMORIAN [SSH] 300 4.5 Jun 2022 - 2.5 Jun 2022 4ANDAL MISCHING MEMORIAN [SSH] 300 4.5 Jun 2022 - 3.5 Jun 2022 4ANDAL MISCHING MEMORIAN [SSH] 300 4.5 Jun 2022 - 3.5 Jun 2022 - 3.5 Jun 2022 - 3.5 Jun 2022 4ANDAL MISCHING MEMORIAN [SSH] 300 4.5 Jun 2022 - 3.5 Jun 2022 4ANDAL 4AND			-				20 Jun 2022 - 20 Jun 2022			-15,560	24,120	4.444
2												
A	20 Jun 2022 - 20 Jun 2022		EMPLOYEES PROVIDENT FUND BOARD [SSH]		111,853		20 Jun 2022 - 20 Jun 2022	KSSC	MR YAP CHEE KHENG [SSH]	90	9,480	8.229
2 2 2 2 2 2 2 2 2 2												
2 2 2 2 2 2 2 2 2 2	20 Jun 2022 - 22 Jun 2022	GTRONIC	MR NG KWENG CHONG [DIR/CEO]		39,510	5.9	15 Jun 2022 - 15 Jun 2022	KUB	ANCHORSCAPE SDN BHD [SSH]	-70	52,404	9.417
AD					<u> </u>							
20 Jun 2022 - 20 Jun 2022 HANDAL ENCIK YAMANI HAFEZ BIN MUSA [SSH] 300 51,598 22.36	20 Jun 2022 - 20 Jun 2022	HANDAL	MR SUNILDEEP SINGH DHALIWAL [SSH]	300	70,180	30.42						
20 Jun 2022 - 20 Jun 2022 HANDAL SEAOFFSHORE EQUITIES SDN BHD [SSH] 300 51,598 22.36									UBS AG [SSH]			
20 Jun 2022 - 20 Jun 2022 HANDAL SEAOFFSHORE CAPITAL SDN BHD [SSH] 300 51,598 2.3 d 20 Jun 2022 - 20 Jun 2022 HANDAL SEAOFFSHORE PRODUCTION SOLUTIONS SDN BHD [SSH] 300 51,598 2.3 d 22 Jun 2022 - 20 Jun 2022 HARBOUR SAMRANG UCITS - SAMARANG ASIAN PROSPERITY [SSH] 114 2.447 5.632 21 Jun 2022 - 21 Jun 2022 HARBOUR SAMRANG UCITS - SAMARANG ASIAN PROSPERITY [SSH] 79 2.333 5.603 20 Jun 2022 - 20 Jun 2022 HARBOUR SAMARANG UCITS - SAMARANG ASIAN PROSPERITY [SSH] 79 2.324 5.583 21 Jun 2022 - 17 Jun 2022 HARBOUR SAMARANG UCITS - SAMARANG ASIAN PROSPERITY [SSH] 21 2.224 5.583 17 Jun 2022 - 17 Jun 2022 HARBOUR SAMARANG UCITS - SAMARANG ASIAN PROSPERITY [SSH] 21 2.224 5.583 17 Jun 2022 - 17 Jun 2022 HARBOUR MARPAC SAMARANG UCITS - SAMARANG ASIAN PROSPERITY [SSH] 21 2.224 5.583 17 Jun 2022 - 17 Jun 2022 HARBOUR MARPAC MR LIM HONG LIANG [SSH] 45 19.018 2.538 17 Jun 2022 - 21 Jun 2022 M	20 Jun 2022 - 20 Jun 2022	HANDAL	SEAOFFSHORE EQUITIES SDN BHD [SSH]	300	51,598	22.36						
22 Jun 2022 - 22 Jun 2022 HARBOUR SAMARANG LITS - SAMARANG SAIAN PROSPERITY [SH] 114 22,447 5.632 21 Jun 2022 - 21 Jun 2022 HARBOUR SAMARANG LITS - SAMARANG ASIAN PROSPERITY [SH] 79 22,333 5.603 20 Jun 2022 - 20 Jun 2022 HARBOUR SAMARANG LITS - SAMARANG ASIAN PROSPERITY [SH] 213 22,254 5.583 21 Jun 2022 - 17 Jun 2022 HARBOUR SAMARANG UITS - SAMARANG ASIAN PROSPERITY [SH] 215 22,041 5.53 21 Jun 2022 - 21 Jun 2022 HARBOUR SAMARANG UITS - SAMARANG ASIAN PROSPERITY [SH] 205 22,041 5.53 21 Jun 2022 - 21 Jun 2022 HARBOUR SAMARANG UITS - SAMARANG ASIAN PROSPERITY [SH] 205 24,041 5.53 21 Jun 2022 - 21 Jun 2022 MALPAC MR LIM HONG LIANG [DIR/CEO] 45 19,018 25,358 21 Jun 2022 - 21 Jun 2022 MALPAC MR LIM HONG LIANG [DIR/CEO] 45 19,018 25,358 21 Jun 2022 - 21 Jun 2022 MALPAC MR LIM HONG LIANG [DIR/CEO] 45 19,018 25,358 21 Jun 2022 - 21 Jun 2022 MALPAC MR LIM HONG LIANG [DIR/CEO] 45 19,018 25,358 25 Jun 2022 - 21 Jun 2022 MALPAC MR LIM HONG LIANG [DIR/CEO] 45 19,018 25,358 25 Jun 2022 - 21 Jun 2022 MALPAC MR LIM HONG LIANG [DIR/CEO] 45 19,018 25,358 25 Jun 2022 - 21 Jun 2022 MALPAC MR LIM HONG LIANG [DIR/CEO] 45 19,018 25,358 25 Jun 2022 - 21 Jun 2022 MALPAC MR LIM HONG LIANG [DIR/CEO] 45 19,018 25,358 25 Jun 2022 - 21 Jun 2022 MALPAC MR LIM HONG LIANG [DIR/CEO] 45 19,018 25,358 25 Jun 2022 - 21 Jun 2022 MALPAC MR LIM HONG LIANG [DIR/CEO] 45 19,018 25,358 25 Jun 2022 - 21 Jun 2022 MALPAC MR LIM HONG LIANG [DIR/CEO] 45 19,018 25,358 25 Jun 2022 - 21 Jun 2022 MALPAC MR LIM HONG LIANG [DIR/CEO] 45 19,018 25,358 25 Jun 2022 - 21 Jun 2022 MALPAC MR LIM HONG LIANG [DIR/CEO] 45 19,018 25,358 25 Jun 2022 - 21 Jun 2022 MALPAC MR LIM HONG LIANG [DIR/CEO] 45 19,018 25,358 25 Jun 2022 - 21 Jun 2022 MALPAC MR LIM HONG LIANG [DIR/CEO] 45 19,018 25,358 25 Jun 2022 - 21 Jun 2022 MALPAC MR											32,527	
21 Jun 2022 - 21 Jun 2022 HARBOUR SAMARANG UCITS - SAMARANG SIAN PROSPERITY [SH] 79 2,33 5.603 20 Jun 2022 - 20 Jun 2022 HARBOUR SAMARANG UCITS - SAMARANG SIAN PROSPERITY [SH] 213 2,254 5.584 2,583 2.594 <t< td=""><td></td><td></td><td></td><td></td><td></td><td></td><td></td><td></td><td></td><td></td><td></td><td></td></t<>												
17 Jun 2022 - 17 Jun 2022 HARBOUR SAMARANG UCITS - SAMARANG ASIAN PROSPERITY [SSH] 205 22,041 5.53 21 Jun 2022 - 21 Jun 2022 MALPAC MR LIM HONG LIANG [DIR/CEO] 45 19,018 25.358 21 Jun 2022 - 21 Jun 2022 MALPAC MR LIM HONG LIANG [DIR/CEO] 43 18,973 25.298							09 Jun 2022 - 09 Jun 2022	LKL	MR ANG KIAN YOU [SSH]	1,000	53,818	5.539
21 Jun 2022 - 21 Jun 2022 HARTA EMPLOYEES PROVIDENT FUND BOARD [SSH] - 2,682 249,027 7.265 17 Jun 2022 - 17 Jun 2022 MALPAC MR LIM HONG LIANG [DIR/CEO] 43 18,973 25.298												
	21 Jun 2022 - 21 Jun 2022	HARTA	EMPLOYEES PROVIDENT FUND BOARD [SSH]	-2,682	249,027	7.265	17 Jun 2022 - 17 Jun 2022	MALPAC	MR LIM HONG LIANG [DIR/CEO]			

1. 1. 1. 1. 1. 1. 1. 1.												
Charles Char	Notice Period is 19 June 2022 - 25 June 2022		ne 2022	Bought No.		hares	Notice Period is 19 June 2	2022 – 25 Ju	ne 2022	Bought	No. of S	hares
The color The	Effective Change Date		Buyer/ Seller Name [Classification]				Effective Change Date		Buver/ Seller Name [Classification]			
Section Column		Name	- Jayon Jones name (Jassandanon)	Total	Total		Income change succ	Name	- Joyen Jenes Hame (chassineation)	Total	Total	
The color The	17 Jun 2022 - 17 Jun 2022	MALPAC	MR LIM HONG LIANG [SSH]	43	18,973		16 Jun 2022 - 16 Jun 2022	PAVREIT	EMPLOYEES PROVIDENT FUND BOARD [SSH]	400	306,551	
Appell March Mar					_	-						
1. 1. 1. 1. 1. 1. 1. 1.												
Company	21 Jun 2022 - 21 Jun 2022 20 Jun 2022 - 20 Jun 2022											
				-220						126		
Description Column												
Manual Property Manual Pro												_
Mathematical					_							_
Part			AMANAHRAYA TRUSTEES BERHAD - AMANAH SAHAM					PCCS		173		48.095
19. May 19.	21 Jun 2022 - 21 Jun 2022	MAYBANK	AMANAHRAYA TRUSTEES BERHAD - AMANAH SAHAM	607	3,969,042	33.158						
1965 1966	21 Jun 2022 - 21 Jun 2022	MAYBANK		284	1,661,461	13.88	17 Jun 2022 - 17 Jun 2022	PCCS	MR CHAN WEE KIANG [SSH]	173	94,434	44.431
Marie Mari					-							
Margin M			AMANAHRAYA TRUSTEES BERHAD - AMANAH SAHAM				21 Jun 2022 - 21 Jun 2022		EMPLOYEES PROVIDENT FUND BOARD ("EPF BOARD") [SSH]			
March Marc	16 Jun 2022 - 16 Jun 2022	MAYBANK		6,736	3,967,369	33.144						
			BUMIPUTERA [SSH]				16 Jun 2022 - 16 Jun 2022			530	617,816	7.723
Month Mont												
Manufact							21 Jun 2022 - 21 Jun 2022		MR LIM PAY CHUAN [SSH]	96	191,207	19.421
March Marc												
Among Amon							20 Jun 2022 - 20 Jun 2022	PESTECH	MR LIM PAY CHUAN [DIR/CEO]			_
2 Among 2 Am				-								
March Marc							21 Jun 2022 - 21 Jun 2022	PETGAS	EMPLOYEES PROVIDENT FUND BOARD [SSH]	-388	277,046	14.001
March Marc			JAMAAH SDN BHD (1)-IC [SSH]							-		
			JAMAAH SDN BHD (1)-IC [SSH]									
MATERIAN					- ,							
1.00 1.00	20 Jun 2022 - 22 Jun 2022		MR MONTEIRO GERARD CLAIR [DIR/CEO]	442	32,094							-
Section												
1	23 Jun 2022 - 23 Jun 2022	MISC	KUMPULAN WANG PERSARAAN (DIPERBADANKAN) (KWAP)									
19. 19.	21 Jun 2022 - 21 Jun 2022	MISC		794	564,629	12.65						
Packer P												
			KUMPULAN WANG PERSARAAN (DIPERBADANKAN) (KWAP)							,	-,,	-
15.00 15.0	16 Jun 2022 - 16 Jun 2022	MISC		331	563,771	12.63						_
19												
20. 20.									FAME PACK HOLDINGS SDN BHD [SSH]			
2 2 2 2 2 2 2 2 2 2												
1												_
20 mm 22 m												
20.00000000000000000000000000000000000												
24.0.0000												
2	23 Jun 2022 - 23 Jun 2022 23 Jun 2022 - 23 Jun 2022			-								
2 mm 22 mm												_
2 man 2012 2 ma												_
21 Am 2012 1 A												
20 Jan 2012 - John 2012 - M MSMAL S MORNO MAN HORNE DISTICAL 9 45 14 17 18 18 18 19 19 19 19 19 19 19 19 19 19 19 19 19					-							
20 mm 20 m										-		
7.1 Am 2012 1 Jun 2012					 							_
1.				-								
17.1												_
14. man 12. mag 12.	17 Jun 2022 - 20 Jun 2022 20 Jun 2022 - 20 Jun 2022											
2 Jun 2012 - 2 Jun	14 Jun 2022 - 14 Jun 2022	NESTLE	EMPLOYEES PROVIDENT FUND BOARD [SSH]	-31	21,917	9.346						_
2 Jun 2022 2 Jun 2022 2 Jun 2022 0 JUN MISS MOS MANN NED RECKES 57 444 782							17 Jun 2022 - 17 Jun 2022	PWROOT	KUMPULAN WANG PERSARAAN(DIPERBADANKAN) [SSH]	27	29,268	7.031
17.1.mm 200222 20.1.mm 20022 20.1.mm 20022 20.1.mm 200222 20.1.mm 20.1.m	21 Jun 2022 - 23 Jun 2022	NIHSIN	MISS KHOO WUAN RU [DIR/CEO]	88	94,580	17.846						_
2 Jun 2022 - 2 Jun 2022 NOTION MR CHOO WING HONG [SIPICEO] 41							17 Jun 2022 - 17 Jun 2022	QL	EMPLOYEES PROVIDENT FUND BOARD [SSH]	764	166,081	6.824
20. Jun 2022 - 20. Ju	22 Jun 2022 - 23 Jun 2022	NOTION	MR CHOO WING HONG [DIR/CEO]	141	38,220	7.412						_
19. Jun 2022 7. Jun 2022							22 Jun 2022 - 22 Jun 2022	RCECAP	AMCORP GROUP BERHAD [SSH]	34	391,556	53.479
16 Jun 2022 - 17 Jun 2022 OKC MR CHOO WING HONG ISSH 54 37698 736			MR CHOO WING HONG [DIR/CEO]									_
22 Jun 2022 - 23 Jun 2022 24 Jun 2022 - 20 Jun 2022 25 Jun 2022 - 20 J	16 Jun 2022 - 17 Jun 2022 22 Jun 2022 - 23 Jun 2022						20 Jun 2022 - 20 Jun 2022	RCECAP	TAN SRI AZMAN HASHIM [SSH]	175	426,918	58.308
22 Jun 2022 - 23 Jun 2022 OCK ALRAN ARMADA SON BHD [SSH] 54,8 36,432 34,552 23 Jun 2022 - 24 Jun 2022 OCK EMPLOYEES PROVIDENT FUND BOADD [SSH] 668 75,141 7.126	22 Jun 2022 - 23 Jun 2022	оск	MR OOI CHIN KHOON [DIR/CEO]	543	365,797	34.689						_
20 Jun 2022 - 20 Jun 2022 OCK EMPLOYEES PROVIDENT FUND BOARD [SSH] -668 75,141 7.126								RCECAP	CLEAR GOAL SDN BHD [SSH]	175	391,522	53.474
20 Jun 2022 - 21 Jun 2022 OCK MR OOI CHIN KHOON [DIR/CEQ] 1,722 365,254 34.638 16 Jun 2022 - 16 Jun 2022 RECAP CLEAR GOAL SDN BHD [SSH] 110 391,347 33.45 34.50 34	20 Jun 2022 - 20 Jun 2022	оск	EMPLOYEES PROVIDENT FUND BOARD [SSH]	-668	75,141	7.126						_
20 Jun 2022 - 17 Jun 2022 OCK							16 Jun 2022 - 16 Jun 2022		CLEAR GOAL SDN BHD [SSH]		391,347	53.45
17 Jun 2022 - 17 Jun 2022 OCK MR OOI CHIN KHOON [SSH] 425 363,532 34.474 17 Jun 2022 - 17 Jun 2022 OCK ALIRAN ARMADA SON BHD [SSH] 425 362,363 34.474 18 Jun 2022 - 17 Jun 2022 OCK ALIRAN ARMADA SON BHD [SSH] 425 362,363 34.474 18 Jun 2022 - 18 Jun 2022 OCK ALIRAN ARMADA SON BHD [SSH] 425 362,363 34.474 18 Jun 2022 - 18 Jun 2022 OCK MR OOI CHIN KHOON [DIR/CEO] 40 138,037 52.929 18 Jun 2022 - 17 Jun 2022 OCKASH MR TAN SIEW CHIN [DIR/CEO] 40 138,037 52.929 18 Jun 2022 - 17 Jun 2022 OCKASH MR TAN SIEW CHIN [DIR/CEO] 40 138,037 52.929 18 Jun 2022 - 17 Jun 2022 OCKASH MR TAN SIEW CHIN [DIR/CEO] 40 138,037 52.929 19 Jun 2022 - 22 Jun 2022 ADINI OCHONG CHIN LIN [DIR/CEO] 3 30,0801 45.721 22 Jun 2022 - 22 Jun 2022 ADINI OKOR CHAUN [DIR/CEO] 3 30,0801 45.721 22 Jun 2022 - 22 Jun 2022 ADINI OKOR CHAUN [DIR/CEO] 3 30,0801 45.721 22 Jun 2022 - 22 Jun 2022 ADINI OKOR CHIN LIN [SSH] 3 30,0801 45.721 22 Jun 2022 - 22 Jun 2022 ADINI OKOR CHIN LIN [SSH] 3 30,0801 45.721 22 Jun 2022 - 22 Jun 2022 ADINI OKOR CHIN LIN [SSH] 3 30,0801 45.721 22 Jun 2022 - 22 Jun 2022 ADINI OKOR CHIN LIN [SSH] 3 30,0801 45.721 23 Jun 2022 - 22 Jun 2022 ADINI OKOR CHIN LIN [SSH] 3 30,0801 45.721 23 Jun 2022 - 22 Jun 2022 ADINI OKOR CHIN LIN [SSH] 3 30,0801 45.721 23 Jun 2022 - 22 Jun 2022 ADINI OKOR CHIN LIN [SSH] 3 30,0801 45.721 23 Jun 2022 - 22 Jun 2022 ADINI OKOR CHIN LIN [SSH] 3 3 30,0801 45.721 23 Jun 2022 - 22 Jun 2022 ADINI OKOR CHIN LIN [SSH] 3 3 30,0801 45.721 23 Jun 2022 - 22 Jun 2022 ADINI OKOR CHIN LIN [SSH] 3 3 3 3 3 3 3 3 3			ALIRAN ARMADA SDN BHD [SSH]	1,722	363,789							_
17 Jun 2022 - 17 Jun 2022 OCK ALRAN ARMADA SN BHD ISSH] 425 362,067 34.335 15 Jun 2022 - 17 Jun 2022 OCK ALRAN ARMADA SN BHD ISSH] -500 75.809 7.189 15 Jun 2022 - 17 Jun 2022 OCK ART AN ISEW CHIN [DIR/CEO] 40 138.037 52.929 15 Jun 2022 - 17 Jun 2022 OCKCASH MR TAN SIEW CHIN [SSH] 40 138.037 52.929 15 Jun 2022 - 17 Jun 2022 OCKCASH MR TAN SIEW CHIN [SSH] 40 138.037 52.929 15 Jun 2022 - 22 Jun 2022 PADINI CHONG CHIN LIN [DIR/CEO] 3 30.0801 45.721 22 Jun 2022 - 22 Jun 2022 PADINI CHONG CHIN LIN [DIR/CEO] 3 30.0801 45.721 22 Jun 2022 - 22 Jun 2022 PADINI CHONG CHIN LIN [SSH] 3 30.0801 45.721 22 Jun 2022 - 22 Jun 2022 PADINI CHONG CHIN LIN [SSH] 3 30.0801 45.721 22 Jun 2022 - 22 Jun 2022 PADINI CHONG CHIN LIN [SSH] 3 30.0801 45.721 22 Jun 2022 - 22 Jun 2022 PADINI CHONG CHIN LIN [SSH] 3 3 30.0801 45.721 22 Jun 2022 - 22 Jun 2022 PADINI CHONG CHIN LIN [SSH] 3 3 30.0801 45.721 22 Jun 2022 - 22 Jun 2022 PADINI CHONG CHIN LIN [SSH] 3 3 30.0801 45.721 22 Jun 2022 - 22 Jun 2022 PADINI CHONG CHIN LIN [SSH] 3 3 30.0801 45.721 22 Jun 2022 - 22 Jun 2022 PADINI CHONG CHIN LIN [SSH] 3 3 30.0801 45.721 22 Jun 2022 PADINI CHONG CHIN LIN [SSH] 3 3 30.0801 45.721 22 Jun 2022 - 22 Jun 2022 PADINI CHONG CHIN LIN [SSH] 3 3 30.0801 45.721 22 Jun 2022 - 22 Jun 2022 PADINI CHONG CHIN LIN [SSH] 3 3 30.0801 45.721 22 Jun 2022 - 22 Jun 2022 PADINI CHONG CHIN LIN [SSH] 3 3 30.0801 45.721 22 Jun 2022 - 22 Jun 2022 PADINI CHONG CHIN LIN [SSH] 3 3 30.0801 45.721 22 Jun 2022 - 22 Jun 2022 PADINI CHONG CHIN LIN [SSH] 3 3 3 3 3 3 3 3 3 3 3 3 3 3 3 3 3 3 3												_
15 Jun 2022 - 17 Jun 2022 OCNCASH MR TAN SIEW CHIN [DIR/CEO] 40 18,037 52,929 15 Jun 2022 - 17 Jun 2022 OCNCASH MISS CHEN LEE CHEW [SSH] 40 18,037 52,929 15 Jun 2022 - 17 Jun 2022 OCNCASH MR TAN SIEW CHIN [SSH] 40 18,037 52,929 15 Jun 2022 - 17 Jun 2022 OCNCASH MR TAN SIEW CHIN [SSH] 40 18,037 52,929 15 Jun 2022 - 23 Jun 2022 PA DATUK SERI LAU KUAN KAM [DIR/CEO] 945 56,461 4.36 22 Jun 2022 - 22 Jun 2022 PADINI CHONG CHIN LIN [DIR/CEO] 3 30,081 45,721 22 Jun 2022 - 22 Jun 2022 PADINI ONG PANG CHAUN [SSH] 3 30,081 45,721 22 Jun 2022 - 22 Jun 2022 PADINI CHONG CHIN LIN [SSH] 3 30,081 45,721 22 Jun 2022 - 22 Jun 2022 PADINI CHONG CHIN LIN [SSH] 3 30,081 45,721 22 Jun 2022 - 22 Jun 2022 PADINI CHONG CHIN LIN [SSH] 3 30,081 45,721 22 Jun 2022 - 22 Jun 2022 PADINI CHONG CHIN LIN [SSH] 3 30,081 45,721 22 Jun 2022 - 22 Jun 2022 PADINI CHONG CHIN LIN [SSH] 3 30,081 45,721 22 Jun 2022 - 22 Jun 2022 PADINI CHONG CHIN LIN [SSH] 3 30,081 45,721 23 Jun 2022 - 22 Jun 2022 PADINI CHONG CHIN LIN [SSH] 3 30,081 45,721 24 Jun 2022 - 17 Jun 2022 PADINI CHONG CHIN LIN [SSH] 5 40,000 24 Jun 2022 - 17 Jun 2022 PADINI CHONG CHIN LIN [SSH] 5 5 25 Jun 2022 - 22 Jun 2022 PADINI CHONG CHIN LIN [SSH] 5 5 5 25 Jun 2022 - 22 Jun 2022 PADINI CHONG CHIN LIN [SSH] 5 5 5 25 Jun 2022 - 22 Jun 2022 PADINI CHONG CHIN LIN [SSH] 5 5 5 5 25 Jun 2022 - 22 Jun 2022 PADINI CHONG CHIN LIN [SSH] 5 5 5 5 25 Jun 2022 - 22 Jun 2022 PADINI CHONG CHIN LIN [SSH] 5 5 5 5 25 Jun 2022 - 22 Jun 2022 PADINI CHONG CHIN LIN [SSH] 5 5 5 5 25 Jun 2022 - 22 Jun 2022 PADINI CHONG CHIN LIN [SSH] 5 5 5 5 25 Jun 2022 - 22 Jun 2022 PADINI CHONG CHIN LIN [SSH] 5 5 5 5 25 Jun 2022 - 22 Jun 2022 PADINI CHONG CHIN LIN [SSH] 5 5 5	17 Jun 2022 - 17 Jun 2022											
15 Jun 2022 - 17 Jun 2022 OCNCASH MISS CHEN LEE CHEW [SSH] 40 138,037 52.929 15 Jun 2022 - 23 Jun 2022 PA DATUK SERI LAU KUAN KAM [DIR/CEO] 945 56,461 4.36 22 Jun 2022 - 22 Jun 2022 PADINI CHONG CHIN LIN [DIR/CEO] 3 300,801 45.72 22 Jun 2022 - 22 Jun 2022 PADINI VORG PANG CHAUN [SSH] 3 300,801 45.72 22 Jun 2022 - 22 Jun 2022 PADINI CHONG CHIN LIN [SSH] 3 300,801 45.72 22 Jun 2022 - 22 Jun 2022 PADINI CHONG CHIN LIN [SSH] 3 300,801 45.72 22 Jun 2022 - 22 Jun 2022 PADINI CHONG CHIN LIN [SSH] 3 300,801 45.72 22 Jun 2022 PADINI CHONG CHIN LIN [SSH] 3 300,801 45.72 22 Jun 2022 - 22 Jun 2022 PADINI CHONG CHIN LIN [SSH] 3 300,801 45.72 22 Jun 2022 - 22 Jun 2022 PADINI CHONG CHIN LIN [SSH] 3 300,801 45.72 22 Jun 2022 - 22 Jun 2022 PADINI CHONG CHIN LIN [SSH] 3 300,801 45.72 22 Jun 2022 - 22 Jun 2022 PADINI CHONG CHIN LIN [SSH] 3 300,801 45.72 22 Jun 2022 - 22 Jun 2022 PADINI CHONG CHIN LIN [SSH] 3 300,801 45.72 22 Jun 2022 - 22 Jun 2022 PADINI CHONG CHIN LIN [SSH] 3 300,801 45.72 22 Jun 2022 - 22 Jun 2022 PADINI CHONG CHIN LIN [SSH] 3 300,801 45.72 22 Jun 2022 - 22 Jun 2022 PADINI CHONG CHIN LIN [SSH] 3 300,801 45.72 22 Jun 2022 - 22 Jun 2022 PADINI CHONG CHIN LIN [SSH] 400 45.72 48.64 5.688 45.							16 Jun 2022 - 17 Jun 2022				77,002	52.811
22 Jun 2022 - 23 Jun 2022 PADINI CHONG CHIN LIN [DIR/CEO] 3 3 30,801 45.72 22 Jun 2022 - 22 Jun 2022 PADINI CHONG CHIN LIN [DIR/CEO] 3 3 30,801 45.72 22 Jun 2022 - 22 Jun 2022 PADINI YONG PANG CHAUN [DIR/CEO] 3 3 30,801 45.72 22 Jun 2022 - 22 Jun 2022 PADINI YONG PANG CHAUN [SSH] 3 30,801 45.72 22 Jun 2022 - 22 Jun 2022 PADINI YONG PANG CHAUN [SSH] 3 30,801 45.72 22 Jun 2022 - 22 Jun 2022 PADINI CHONG CHIN LIN [SSH] 3 30,801 45.72 22 Jun 2022 - 22 Jun 2022 PADINI WAR ANDREW YONG TZE HOW [DIR/CEO] 3 3 30,801 45.72 22 Jun 2022 PADINI WAR ANDREW YONG TZE HOW [DIR/CEO] 3 3 30,801 45.72 22 Jun 2022 PADINI WAR ANDREW YONG TZE HOW [DIR/CEO] 3 3 30,801 45.72 22 Jun 2022 PADINI WAR ANDREW YONG TZE HOW [DIR/CEO] 3 3 30,801 45.72 22 Jun 2022 PADINI WAR ANDREW YONG TZE HOW [DIR/CEO] 3 3 30,801 45.72 22 Jun 2022 PADINI WAR ANDREW YONG TZE HOW [DIR/CEO] 3 3 30,801 45.72 22 Jun 2022 PADINI WAR ANDREW YONG TZE HOW [DIR/CEO] 500 459,063 29.743 20 Jun 2022 - 17 Jun 2022 PADINI WAR ANDREW YONG TZE HOW [DIR/CEO] 500 459,063 29.743 20 Jun 2022 - 17 Jun 2022 PADINI WAR ANDREW YONG TZE HOW [DIR/CEO] 500 458,662 29.717 30 Jun 2022 PADINI WAR ANDREW YONG TZE HOW [DIR/CEO] 500 458,662 29.717 30 Jun 2022 PADINI WAR ANDREW YONG TZE HOW [DIR/CEO] 500 458,662 29.717 30 Jun 2022 PADINI WAR ANDREW YONG TZE HOW [DIR/CEO] 500 458,662 29.717 30 Jun 2022 PADINI WAR ANDREW YONG TZE HOW [DIR/CEO] 500 458,662 29.717 30 Jun 2022 PADINI WAR ANDREW YONG TZE HOW [DIR/CEO] 500 458,662 29.717 30 Jun 2022 PADINI WAR ANDREW YONG TZE HOW [DIR/CEO] 500 458,662 29.717 30 Jun 2022 PADINI WAR ANDREW YONG TZE HOW [DIR/CEO] 500 458,662 29.717 30 Jun 2022 PADINI WAR ANDREW YONG TZE HOW [DIR/CEO] 500 458,662 29.717 30 Jun 2022 PADINI WAR ANDREW YONG TZE HOW [DIR/CEO] 500 458,662 29.717 30 Jun 2022 PADINI WAR ANDREW YONG TZE HOW [DIR/CEO] 500 458,662 29.717 30 Jun 2022 PADINI WAR ANDREW YONG TZE HOW [DIR/CEO] 500 458,662 29.717 30 Jun 2022 PADINI WAR ANDREW YONG TZE HOW [DIR/CEO] 500 458,662 29.717 30 Jun 2022 PADINI WAR ANDREW YONG TZE HOW [DIR/CEO] 500 458,662 29.7	15 Jun 2022 - 17 Jun 2022		MISS CHEN LEE CHEW [SSH]									
22 Jun 2022 - 22 Jun 2022 PADINI CHONG CHIN LIN [DIR/CEO] 3 30,801 45.72 22 Jun 2022 - 22 Jun 2022 PADINI YONG PANG CHAUN [DIR/CEO] 3 30,801 45.72 22 Jun 2022 - 22 Jun 2022 PADINI YONG PANG CHAUN [SSH] 3 30,801 45.72 22 Jun 2022 - 22 Jun 2022 PADINI CHONG CHIN LIN [SSH] 3 30,801 45.72 22 Jun 2022 - 22 Jun 2022 PADINI PADINI CHONG CHIN LIN [SSH] 3 30,801 45.72 22 Jun 2022 - 22 Jun 2022 PADINI												
22 Jun 2022 - 22 Jun 2022 PADINI VONG PANG CHAUN [SSH] 3 300,801 45.72 22 Jun 2022 - 22 Jun 2022 PADINI CHONG CHIN LIN [SSH] 3 300,801 45.72 22 Jun 2022 - 22 Jun 2022 PADINI CHONG CHIN LIN [SSH] 3 300,801 45.72 22 Jun 2022 - 22 Jun 2022 PADINI MR ANDREW YONG TZE HOW [DIR/CEO] 3 3 0.001 17 Jun 2022 - 17 Jun 2022 PARLO YAN FOONG SDN. BHD. [SSH] 1,000 24,846 5.688 17 Jun 2022 - 17 Jun 2022 PARLO MR YAP FUFAH [SSH] 1,000 24,846 5.688 18 Jun 2022 - 22 Jun 2022 PARLO MR YAP FUFAH [SSH] 1,000 24,846 5.688 24 Jun 2022 - 23 Jun 2022 PARLO MR YAP FUFAH [SSH] 1,173 226,845 5.885 25 Jun 2022 - 23 Jun 2022 PARLO MR YAP FUFAH [SSH] 1,173 226,845 5.885 26 Jun 2022 - 23 Jun 2022 PARLO MR YAP FUFAH [SSH] 1,173 226,845 5.885 27 Jun 2022 - 23 Jun 2022 PARLO MR YAP FUFAH [SSH] 1,173 226,845 5.885 28 Jun 2022 - 23 Jun 2022 PARLO MR YAP FUFAH [SSH] 1,173 226,845 5.885 28 Jun 2022 - 23 Jun 2022 PARLO MR YAP FUFAH [SSH] 1,173 226,845 5.885 28 Jun 2022 - 23 Jun 2022 PARLO MR YAP FUFAH [SSH] 1,173 226,845 5.885 28 Jun 2022 - 23 Jun 2022 PARLO MR YAP FUFAH [SSH] 1,173 226,845 5.885 28 Jun 2022 - 23 Jun 2022 PARLO MR YAP FUFAH [SSH] 1,173 226,845 5.885 28 Jun 2022 - 23 Jun 2022 PARLO MR YAP FUFAH [SSH] 1,173 226,845 5.885 28 Jun 2022 - 23 Jun 2022 PARLO MR YAP FUFAH [SSH] 1,173 226,845 5.885 28 Jun 2022 - 23 Jun 2022 PARLO MR YAP FUFAH [SSH] 1,173 226,845 5.885 28 Jun 2022 - 23 Jun 2022 PARLO MR YAP FUFAH [SSH] 1,173 226,845 5.885 28 Jun 2022 - 23 Jun 2022 PARLO MR YAP FUFAH [SSH] 1,173 226,845 5.885 28 Jun 2022 - 23 Jun 2022 PARLO MR YAP FUFAH [SSH] 1,173 226,845 5.885 28 Jun 2022 - 23 Jun 2022 PARLO MR YAP FUFAH [SSH] 1,173 226,845 5.885 28 Jun 2022 - 23 Jun 2022 PARLO MR YAP FUFAH [SSH] 1,173 226,845 5.885 28 Jun 2022 - 23 Jun 2022 PARLO MR YAP FUFAH [SSH] 1,173 226,845 5.885 28 Jun 2022 - 23 Jun 2022 PARLO MR YAP FUFAH [SSH] 1,173 226,845 5.885 28 Jun 2022 - 23 Jun 2022 PARLO MR YAP FUFAH [SSH] 1,173 226,845 5.885 28 Jun 2022 - 23 Jun 2022 PARLO MR YAP FUFAH [SSH] 1,173 226,	22 Jun 2022 - 22 Jun 2022		· · · · · · · · · · · · · · · · · · ·						1 1			
22 Jun 2022 - 22 Jun 2022 PADINI CHONG CHIN LIN [SSH] 3 300,801 45.72 22 Jun 2022 - 22 Jun 2022 PADINI MR ANDREW YONG TZE HOW [DIR/CE0] 3 3 3 0.011 7 Jun 2022 - 17 Jun 2022 - 17 Jun 2022 PARLO YAN FOONG SDN. BHD. [SSH] - 1,000 24,846 5.688 17 Jun 2022 - 17 Jun 2022 PARLO WRY YOR TZE HOW [DIR/CE0] - 1,000 24,846 5.688 18 Jun 2022 - 23 Jun 2022 PARLO WRY YOR TZE HOW [DIR/CE0] - 500 459,063 29.743 20 Jun 2022 - 20 Jun 2022 RGB DATO' SERI CHUAH KIM SEAH [DIR/CE0] - 500 458,662 29.717 21 Jun 2022 - 17 Jun 2022 PARLO WRY YOR TZE HOW [DIR/CE0] - 500 458,662 29.717 22 Jun 2022 - 17 Jun 2022 PARLO WRY YOR TZE HOW [DIR/CE0] - 500 459,063 29.743 23 Jun 2022 - 23 Jun 2022 RGB DATO' SERI CHUAH KIM SEAH [DIR/CE0] - 500 459,063 29.743 24 Jun 2022 - 23 Jun 2022 RGB DATO' SERI CHUAH KIM SEAH [DIR/CE0] - 500 459,063 29.743 25 Jun 2022 - 23 Jun 2022 RGB DATO' SERI CHUAH KIM SEAH [DIR/CE0] - 500 459,063 29.743 26 Jun 2022 - 23 Jun 2022 RGB DATO' SERI CHUAH KIM SEAH [DIR/CE0] - 500 459,063 29.743 27 Jun 2022 - 17 Jun 2022 RGB DATO' SERI CHUAH KIM SEAH [DIR/CE0] - 500 459,063 29.743 28 Jun 2022 - 23 Jun 2022 RGB DATO' SERI CHUAH KIM SEAH [DIR/CE0] - 500 459,063 29.743 29 Jun 2022 - 23 Jun 2022 RGB DATO' SERI CHUAH KIM SEAH [DIR/CE0] - 500 459,063 29.743 20 Jun 2022 - 23 Jun 2022 RGB DATO' SERI CHUAH KIM SEAH [DIR/CE0] - 500 459,063 29.743 20 Jun 2022 - 23 Jun 2022 RGB DATO' SERI CHUAH KIM SEAH [DIR/CE0] - 500 459,063 29.743 20 Jun 2022 - 23 Jun 2022 RGB DATO' SERI CHUAH KIM SEAH [DIR/CE0] - 500 459,063 29.743 20 Jun 2022 - 23 Jun 2022 RGB DATO' SERI CHUAH KIM SEAH [DIR/CE0] - 500 459,063 29.743 20 Jun 2022 - 23 Jun 2022 RGB DATO' SERI CHUAH KIM SEAH [DIR/CE0] - 500 459,063 29.743 20 Jun 2022 - 23 Jun 2022 RGB DATO' SERI CHUAH KIM SEAH [DIR/CE0] - 500 459,063 29.743 20 Jun 2022 - 23 Jun 2022 RGB DATO' SERI CHUAH KIM SEAH [DIR/CE0] - 500 459,063 29.743 20 Jun 2022 - 23 Jun 2022 RGB DATO' SERI CHUAH KIM SEAH [DIR/CE0] - 500 459,063 29.743 20 Jun 2022 - 23 Jun 2022 RGB DATO' SERI CHUAH KIM SEAH [DIR/CE0] - 500 459,063 29.743 20 Jun 2022	22 Jun 2022 - 22 Jun 2022 22 Jun 2022 - 22 Jun 2022											
17. Jun 2022 - Jun 2												_
17. Jun 2022 - 17. Jun 2022 PARLO MR YAP FU FAH ISSH -1.000 24.846 5.688					24,846				1 1			
	17 Jun 2022 - 17 Jun 2022	PARLO	MR YAP FU FAH [SSH]	-1,000	24,846	5.688						

INSIDER ACTIVITY

FRIDAY JUL 01, 2022 Invest | 36

Notice Period is 19 June 2	2022 – 25 Jul	110 2022	<u> </u>		1			ne 2022			
	Stock		Bought / (Sold)	No. of S After T	rade		Stock		Bought / (Sold)	No. of S After T	Trade
Effective Change Date	Name	Buyer/ Seller Name [Classification]	['000]	['00	0] %	Effective Change Date	Name	Buyer/ Seller Name [Classification]	['000]	['00)0] %
			Total	Total	Held				Total	Total	Held
22 Jun 2022 - 22 Jun 2022 20 Jun 2022 - 20 Jun 2022	RHBBANK RHBBANK	KUMPULAN WANG PERSARAAN (DIPERBADANKAN) [SSH] EMPLOYEES PROVIDENT FUND BOARD [SSH]	-246 1,372	228,018 1,784,674	5.413 42.37	22 Jun 2022 - 22 Jun 2022 22 Jun 2022 - 22 Jun 2022	SYF	DATO' SRI CHEE HONG LEONG JP [DIR/CEO] DATO' SRI CHEE HONG LEONG JP [SSH]	300	40,857	7.182 7.182
21 Jun 2022 - 21 Jun 2022	RHBBANK	KUMPULAN WANG PERSARAAN (DIPERBADANKAN) [SSH]	33	228,264	5.419	22 Jun 2022 - 23 Jun 2022	T7GLOBAL	TAN SRI DATUK SERI TAN KEAN SOON [SSH]	410	141,862	19.178
17 Jun 2022 - 17 Jun 2022	RHBBANK	EMPLOYEES PROVIDENT FUND BOARD [SSH]	597	1,783,302	42.338	22 Jun 2022 - 23 Jun 2022	T7GLOBAL	TAN SRI DATUK SERI TAN KEAN SOON [DIR/CEO]	410	141,862	19.178
08 Jun 2022 - 08 Jun 2022	RHBBANK	YELLOW ROCK (L) FOUNDATION [SSH] YELLOW ROCK (L) FOUNDATION [SSH]	250,729 25,719	421,716 421,716	10.18	22 Jun 2022 - 23 Jun 2022	T7GLOBAL TAANN	PUAN SRI SHIRLEY LAW SIONG HIONG [SSH]	410	37,774	5.107 33.99
08 Jun 2022 - 08 Jun 2022 08 Jun 2022 - 08 Jun 2022	RHBBANK	YELLOW ROCK (L) FOUNDATION [SSH]	13,742	421,716	10.18	21 Jun 2022 - 21 Jun 2022 21 Jun 2022 - 21 Jun 2022	TAANN	DATUK AMAR ABDUL HAMED BIN HAJI SEPAWI [DIR/CEO] DATUK AMAR ABDUL HAMED BIN HAJI SEPAWI [SSH]	5	149,712 149,712	33.99
08 Jun 2022 - 08 Jun 2022	RHBBANK	YELLOW ROCK (L) FOUNDATION [SSH]	131,525	421,716	10.18	20 Jun 2022 - 20 Jun 2022	TAANN	DATUK AMAR ABDUL HAMED BIN HAJI SEPAWI [SSH]	25	149,707	33.988
20 Jun 2022 - 20 Jun 2022	RHBBANK	KUMPULAN WANG PERSARAAN (DIPERBADANKAN) [SSH]	-337	228,231	5.418	20 Jun 2022 - 20 Jun 2022	TAANN	DATUK AMAR ABDUL HAMED BIN HAJI SEPAWI [DIR/CEO]	25	149,707	33.988
16 Jun 2022 - 16 Jun 2022 16 Jun 2022 - 16 Jun 2022	RHBBANK	EMPLOYEES PROVIDENT FUND BOARD [SSH] KUMPULAN WANG PERSARAAN (DIPERBADANKAN) [SSH]	1,109 -220	1,749,063 228,568	42.218 5.426	17 Jun 2022 - 17 Jun 2022 17 Jun 2022 - 17 Jun 2022	TAANN	DATUK AMAR ABDUL HAMED BIN HAJI SEPAWI [SSH] DATUK AMAR ABDUL HAMED BIN HAJI SEPAWI [DIR/CEO]	10	149,682	33.983
15 Jun 2022 - 15 Jun 2022	RHBBANK	EMPLOYEES PROVIDENT FUND BOARD [SSH]	1,505	1,747,954	42.191	21 Jun 2022 - 21 Jun 2022	TAKAFUL	EMPLOYEES PROVIDENT FUND BOARD [SSH]	33	92,547	11.053
20 Jun 2022 - 20 Jun 2022	RL	MR THIEN CHIET CHAI [SSH]	1,000	95,705	32.951	20 Jun 2022 - 20 Jun 2022	TAKAFUL	EMPLOYEES PROVIDENT FUND BOARD [SSH]	303	92,514	11.049
17 Jun 2022 - 17 Jun 2022	SALUTE	MR CHIA CHEE HOONG [DIR/CEO]	250	1,450	0.342	17 Jun 2022 - 17 Jun 2022	TAKAFUL	EMPLOYEES PROVIDENT FUND BOARD [SSH]	167	92,211	11.013
22 Jun 2022 - 22 Jun 2022 21 Jun 2022 - 21 Jun 2022	SAPIND	MR KOH KOK HOOI [SSH] MR KOH KOK HOOI [SSH]	78	5,017 5,013	6.893	16 Jun 2022 - 16 Jun 2022 15 Jun 2022 - 15 Jun 2022	TAKAFUL TAKAFUL	EMPLOYEES PROVIDENT FUND BOARD [SSH] EMPLOYEES PROVIDENT FUND BOARD [SSH]	200	92,044 91,844	10.993
20 Jun 2022 - 20 Jun 2022	SAPIND	MR KOH KOK HOOI [SSH]	66	4,935	6.781	21 Jun 2022 - 21 Jun 2022	TALIWRK	LEMBAGA TABUNG HAJI [SSH]	-30	157,669	7.822
17 Jun 2022 - 17 Jun 2022	SAPIND	MR KOH KOK HOOI [SSH]	4	4,869	6.69	21 Jun 2022 - 21 Jun 2022	TASHIN	DATO' TOH YEW PENG [DIR/CEO]	-40	126,184	36.157
16 Jun 2022 - 16 Jun 2022	SAPIND	MR KOH KOK HOOI [SSH]	122	4,865	6.684	21 Jun 2022 - 21 Jun 2022	TENAGA	EMPLOYEES PROVIDENT FUND BOARD [SSH]	-657	910,428	15.9
22 Jun 2022 - 22 Jun 2022 22 Jun 2022 - 22 Jun 2022	SASBADI	LEE SWEE HANG [DIR/CEO] MR LEE SWEE HANG [SSH]	105	111,812	26.334	20 Jun 2022 - 20 Jun 2022 17 Jun 2022 - 17 Jun 2022	TENAGA	EMPLOYEES PROVIDENT FUND BOARD [SSH] EMPLOYEES PROVIDENT FUND BOARD [SSH]	-1,175 -499	910,851 913,026	15.91 15.95
20 Jun 2022 - 20 Jun 2022	SCICOM	DATO' SRI LEO SURESH ARIYANAYAKAM [DIR/CEO]	100	91,946	25.867	16 Jun 2022 - 16 Jun 2022	TENAGA	EMPLOYEES PROVIDENT FUND BOARD [SSH]	-454	913,418	15.95
20 Jun 2022 - 20 Jun 2022	SCICOM	DATO' SRI LEO SURESH ARIYANAYAKAM [SSH]	100	91,946	25.867	15 Jun 2022 - 15 Jun 2022	TENAGA	EMPLOYEES PROVIDENT FUND BOARD [SSH]	-702	913,821	15.96
20 Jun 2022 - 22 Jun 2022	SCIENTX	MR LIM PENG JIN [DIR/CEO]	991	879,869	56.729	17 Jun 2022 - 17 Jun 2022	TEXCHEM	TAN SRI DATO' SERI (DR.) FUMIHIKO KONISHI [DIR/CEO]	120	59,062	49.92 49.92
20 Jun 2022 - 22 Jun 2022 20 Jun 2022 - 22 Jun 2022	SCIENTX	MR LIM PENG JIN [SSH] MR LIM PENG CHEONG [DIR/CEO]	991 1,011	879,777 833,375	56.723 53.732	17 Jun 2022 - 17 Jun 2022 21 Jun 2022 - 21 Jun 2022	TEXCHEM	TAN SRI DATO' SERI (DR.) FUMIHIKO KONISHI [SSH] EMPLOYEES PROVIDENT FUND BOARD [SSH]	120 366	59,062	10.977
20 Jun 2022 - 22 Jun 2022	SCIENTX	MR LIM PENG CHEONG [SSH]	1,011	826,167	53.267	20 Jun 2022 - 20 Jun 2022	TIMECOM	EMPLOYEES PROVIDENT FUND BOARD [SSH]	136	200,027	10.957
20 Jun 2022 - 22 Jun 2022	SCIENTX	SCIENTEX INFINITY SDN BHD [SSH]	991	695,758	44.859	16 Jun 2022 - 16 Jun 2022	TIMECOM	EMPLOYEES PROVIDENT FUND BOARD [SSH]	-21	199,892	10.949
20 Jun 2022 - 20 Jun 2022	SDRED	MR LOONG CHING HONG [DIR/CEO]	14 58	2,576	0.6 44.863	15 Jun 2022 - 15 Jun 2022	TIMECOM	EMPLOYEES PROVIDENT FUND BOARD [SSH]	-14	199,913	10.95
17 Jun 2022 - 17 Jun 2022 17 Jun 2022 - 17 Jun 2022	SHCHAN	TAN SRI DATO' SERI VINCENT TAN CHEE YIOUN [SSH] MR CHOO KIN CHOONG [SSH]	62	505,306 60,651	20.711	22 Jun 2022 - 22 Jun 2022 21 Jun 2022 - 21 Jun 2022	TM	KUMPULAN WANG PERSARAAN (DIPERBADANKAN) [SSH] KUMPULAN WANG PERSARAAN (DIPERBADANKAN) [SSH]	20	397,258 397,239	10.527
17 Jun 2022 - 17 Jun 2022	SHCHAN	DATO' CHOO KENG WENG [SSH]	62	60,651	20.701	20 Jun 2022 - 20 Jun 2022	ТМ	KUMPULAN WANG PERSARAAN (DIPERBADANKAN) [SSH]	-60	396,992	10.52
17 Jun 2022 - 17 Jun 2022	SHCHAN	DATO CHOO KENG WENG [DIR/CEO]	62	60,651	20.701	17 Jun 2022 - 17 Jun 2022	ТМ	KUMPULAN WANG PERSARAAN (DIPERBADANKAN) [SSH]	-161	397,052	10.522
17 Jun 2022 - 17 Jun 2022 21 Jun 2022 - 21 Jun 2022	SHCHAN	MR CHOO KIN CHOONG [DIR/CEO] KUMPULAN WANG PERSARAAN (DIPERBADANKAN) [SSH]	100	60,651 519,474	7.628	22 Jun 2022 - 22 Jun 2022 22 Jun 2022 - 22 Jun 2022	TOPGLOV	TAN SRI DR LIM WEE CHAI [DIR/CEO] PUAN SRI TONG SIEW BEE [SSH]	1,000	2,886,035 2,886,035	36.043 36.043
17 Jun 2022 - 20 Jun 2022	SIME	EMPLOYEES PROVIDENT FUND BOARD [SSH]	1,553	614,124	9.018	22 Jun 2022 - 22 Jun 2022	TOPGLOV	MR LIM HOOI SIN [DIR/CEO]	1,000	2,885,835	36.041
16 Jun 2022 - 16 Jun 2022	SIME	EMPLOYEES PROVIDENT FUND BOARD [SSH]	1,192	612,571	8.996	22 Jun 2022 - 22 Jun 2022	TOPGLOV	MR LIM HOOI SIN [SSH]	1,000	2,885,835	36.041
23 Jun 2022 - 23 Jun 2022	SIMEPLT	KUMPULAN WANG PERSARAAN (DIPERBADANKAN) [SSH]	-200	453,902	6.563	22 Jun 2022 - 22 Jun 2022	TOPGLOV	MR LIM JIN FENG [SSH]	1,000	2,785,973	34.793
22 Jun 2022 - 22 Jun 2022 21 Jun 2022 - 21 Jun 2022	SIMEPLT	KUMPULAN WANG PERSARAAN (DIPERBADANKAN) [SSH] KUMPULAN WANG PERSARAAN (DIPERBADANKAN) [SSH]	700 1,000	454,102 453,402	6.566 6.556	20 Jun 2022 - 20 Jun 2022 20 Jun 2022 - 20 Jun 2022	TOPGLOV	TAN SRI DR LIM WEE CHAI [SSH] TAN SRI DR LIM WEE CHAI [SSH]	1,000	2,886,035 2,885,035	36.043 36.031
20 Jun 2022 - 20 Jun 2022	SIMEPLT	KUMPULAN WANG PERSARAAN (DIPERBADANKAN) [SSH]	488	452,402	6.542	20 Jun 2022 - 20 Jun 2022	TOPGLOV	PUAN SRI TONG SIEW BEE [SSH]	1,300	2,885,035	36.031
17 Jun 2022 - 17 Jun 2022	SIMEPLT	EMPLOYEES PROVIDENT FUND BOARD [SSH]	-344	933,102	13.492	20 Jun 2022 - 20 Jun 2022	TOPGLOV	TAN SRI DR LIM WEE CHAI [DIR/CEO]	1,300	2,885,035	36.031
17 Jun 2022 - 17 Jun 2022	SIMEPLT	KUMPULAN WANG PERSARAAN (DIPERBADANKAN) [SSH]	1,188	451,914	6.535	20 Jun 2022 - 20 Jun 2022	TOPGLOV	MR LIM HOOI SIN [DIR/CEO]	1,300	2,884,835	36.028
15 Jun 2022 - 15 Jun 2022 23 Jun 2022 - 23 Jun 2022	SIMEPLT	KUMPULAN WANG PERSARAAN (DIPERBADANKAN) [SSH] KUMPULAN WANG PERSARAAN (DIPERBADANKAN) [SSH]	1,000 -34	450,726 142,157	6.517 9.098	20 Jun 2022 - 20 Jun 2022 20 Jun 2022 - 20 Jun 2022	TOPGLOV	MR LIM HOOI SIN [SSH] MR LIM JIN FENG [SSH]	1,300	2,884,835 2,784,973	36.028 34.78
22 Jun 2022 - 22 Jun 2022	SKPRES	KUMPULAN WANG PERSARAAN (DIPERBADANKAN) [SSH]	-25	142,190	9.101	21 Jun 2022 - 21 Jun 2022	TRC	DATO RICHARD KHOO TENG SAN [DIR/CEO]	100	10,805	2.29
17 Jun 2022 - 17 Jun 2022	SKPRES	EMPLOYEES PROVIDENT FUND BOARD [SSH]	887	82,915	5.307	24 Jun 2022 - 24 Jun 2022	TSH	TAN AIK PEN [DIR/CEO]	500	274,649	19.9
15 Jun 2022 - 15 Jun 2022	SKPRES	EMPLOYEES PROVIDENT FUND BOARD [SSH]	150	82,028	5.25	23 Jun 2022 - 23 Jun 2022	TSH	TAN AIK PEN [SSH]	500	274,149	19.863
21 Jun 2022 - 21 Jun 2022 21 Jun 2022 - 21 Jun 2022	SMCAP	MR TOH HONG CHYE [DIR/CEO] MR TOH HONG CHYE [SSH]	12,700 12,700	30,700	9.093	23 Jun 2022 - 23 Jun 2022 22 Jun 2022 - 22 Jun 2022	TSH	TAN AIK PEN [DIR/CEO] TAN AIK PEN [SSH]	500	274,149 273,649	19.863 19.827
16 Jun 2022 - 16 Jun 2022	SNC	DATO' SRI (DR) SOW CHIN CHUAN [SSH]	3,089	20,560	8.873	22 Jun 2022 - 22 Jun 2022	TSH	TAN AIK PEN [DIR/CEO]	500	273,649	19.827
16 Jun 2022 - 16 Jun 2022	SNC	EDMUND SOW YONG MING [SSH]	3,089	20,560	8.872	21 Jun 2022 - 21 Jun 2022	TSH	TAN AIK PEN [SSH]	500	273,149	19.791
16 Jun 2022 - 16 Jun 2022	SNC	EUGENE SOW CHUAN SHENG [SSH]	3,089	20,560	8.873	21 Jun 2022 - 21 Jun 2022	TSH	TAN AIK PEN [CIL]	500	273,149	19.791
16 Jun 2022 - 16 Jun 2022 16 Jun 2022 - 16 Jun 2022	SNC	ERIC SOW YONG SHING [SSH] EMILY SOW MEI CHET [SSH]	3,089	20,560	8.872 8.873	20 Jun 2022 - 20 Jun 2022 20 Jun 2022 - 20 Jun 2022	TSH	TAN AIK PEN [SSH] TAN AIK PEN [DIR/CEO]	500	272,649 272,649	19.755 19.755
16 Jun 2022 - 16 Jun 2022	SNC	EDWARD SOW YUEN SENG [SSH]	3,089	20,560	8.873	17 Jun 2022 - 17 Jun 2022	TSH	TAN AIK PEN [SSH]	500	272,149	19.718
16 Jun 2022 - 16 Jun 2022	SNC	DATIN' SRI CHU KIM GUEK [SSH]	3,089	20,560	8.873	21 Jun 2022 - 21 Jun 2022	UMW	EMPLOYEES PROVIDENT FUND BOARD [SSH]	-80	144,907	12.403
22 Jun 2022 - 22 Jun 2022 22 Jun 2022 - 22 Jun 2022	SOP	LING LU KUANG [DIR/CEO] TAN SRI DATUK LING CHIONG HO [SSH]	2,854 5,708	65,254 45,756	11.17 35.68	21 Jun 2022 - 21 Jun 2022	UTDPLT	EMPLOYEES PROVIDENT FUND BOARD [SSH]	77 195	37,672 37,595	9.082
21 Jun 2022 - 23 Jun 2022	SPRITZER	DATO' LIM A HENG @ LIM KOK CHEONG [DIR/CEO]	39	105,993	50.481	20 Jun 2022 - 20 Jun 2022 17 Jun 2022 - 17 Jun 2022	UTDPLT	EMPLOYEES PROVIDENT FUND BOARD [SSH] DATO' MOHAMAD NASIR BIN AB. LATIF [DIR/CEO]	2	41	0.01
21 Jun 2022 - 23 Jun 2022	SPRITZER	DATIN CHUA SHOK TIM @ CHUA SIOK HOON [SSH]	39	105,993	50.481	17 Jun 2022 - 17 Jun 2022	UTDPLT	EMPLOYEES PROVIDENT FUND BOARD [SSH]	116	37,400	9.017
21 Jun 2022 - 23 Jun 2022	SPRITZER	DATO' LIM A HENG @ LIM KOK CHEONG DPMP JSM JP [SSH]	39	105,993	50.481	16 Jun 2022 - 16 Jun 2022	UTDPLT	EMPLOYEES PROVIDENT FUND BOARD [SSH]	17	37,233	8.977
21 Jun 2022 - 23 Jun 2022 21 Jun 2022 - 23 Jun 2022	SPRITZER SPRITZER	YEE LEE ORGANIZATION BHD. [SSH] YOUNG WEI HOLDINGS SDN. BHD. [SSH]	39	89,430 89,430	42.592 42.592	15 Jun 2022 - 15 Jun 2022 17 Jun 2022 - 17 Jun 2022	UTDPLT	EMPLOYEES PROVIDENT FUND BOARD [SSH] EMPLOYEES PROVIDENT FUND BOARD [SSH]	-300	37,216 76,818	8.972 6.975
21 Jun 2022 - 23 Jun 2022	SPRITZER	YELETA HOLDINGS SDN. BHD. [SSH]	39	89,430	42.592	22 Jun 2022 - 23 Jun 2022	WIDAD	TAN SRI MUHAMMAD IKMAL OPAT BIN ABDULLAH [SSH]	-4,350	1,410,924	51.26
21 Jun 2022 - 23 Jun 2022	SPRITZER	UNIYELEE SDN. BHD. [SSH]	39	89,430	42.592	22 Jun 2022 - 22 Jun 2022	WIDAD	WIDAD BUSINESS GROUP SDN. BHD. [SSH]	-4,150	1,243,177	45.165
21 Jun 2022 - 23 Jun 2022	SPRITZER	UNIKAMPAR CREDIT AND LEASING SDN. BHD. [SSH]	39	89,430	42.592	20 Jun 2022 - 21 Jun 2022	WIDAD	TAN SRI MUHAMMAD IKMAL OPAT BIN ABDULLAH [SSH]	-200	1,415,274	51.418
21 Jun 2022 - 23 Jun 2022 21 Jun 2022 - 23 Jun 2022	SPRITZER SPRITZER	YEE LEE CORPORATION BHD. [SSH] LANGIT MAKMUR SDN. BHD. [SSH]	39	66,619	31.728	17 Jun 2022 - 17 Jun 2022 17 Jun 2022 - 17 Jun 2022	WIDAD	TAN SRI MUHAMMAD IKMAL OPAT BIN ABDULLAH [SSH] WIDAD BUSINESS GROUP SDN. BHD. [SSH]	-1,100 -1,100	1,415,474	51.425 45.316
17 Jun 2022 - 17 Jun 2022	SPRITZER	DATO' LIM A HENG @ LIM KOK CHEONG [DIR/CEO]	28	105,954	50.462	23 Jun 2022 - 23 Jun 2022	WONG	MR YONG LOY HUAT [DIR/CEO]	76	48,000	19.037
17 Jun 2022 - 17 Jun 2022	SPRITZER	DATIN CHUA SHOK TIM @ CHUA SIOK HOON [SSH]	28	105,954	50.462	23 Jun 2022 - 23 Jun 2022	WONG	MR YONG LOY HUAT [SSH]	76	48,000	19.037
17 Jun 2022 - 17 Jun 2022	SPRITZER	DATO' LIM A HENG @ LIM KOK CHEONG DPMP JSM JP [SSH]	28	105,954	50.462	22 Jun 2022 - 22 Jun 2022	WONG	MR YONG LOY HUAT [SSH]	50	47,924	19.007
17 Jun 2022 - 17 Jun 2022 17 Jun 2022 - 17 Jun 2022	SPRITZER SPRITZER	YEE LEE ORGANIZATION BHD. [SSH] YOUNG WEI HOLDINGS SDN. BHD. [SSH]	28	89,391 89,391	42.574 42.574	22 Jun 2022 - 22 Jun 2022 21 Jun 2022 - 21 Jun 2022	WONG	MR YONG LOY HUAT [DIR/CEO] MR YONG LOY HUAT [DIR/CEO]	50 154	47,924 47,874	19.007 18.987
17 Jun 2022 - 17 Jun 2022	SPRITZER	YELETA HOLDINGS SDN. BHD. [SSH]	28	89,391	42.574	21 Jun 2022 - 21 Jun 2022	WONG	MR YONG LOY HUAT [SSH]	154	47,874	18.987
17 Jun 2022 - 17 Jun 2022	SPRITZER	UNIYELEE SDN. BHD. [SSH]	28	89,391	42.574	20 Jun 2022 - 20 Jun 2022	WONG	MR YONG LOY HUAT [SSH]	187	47,720	18.926
17 Jun 2022 - 17 Jun 2022	SPRITZER	UNIKAMPAR CREDIT AND LEASING SDN. BHD. [SSH]	28	89,391	42.574	20 Jun 2022 - 20 Jun 2022	WONG	MR YONG LOY HUAT [DIR/CEO]	187	47,720	18.926
17 Jun 2022 - 17 Jun 2022 17 Jun 2022 - 17 Jun 2022	SPRITZER SPRITZER	YEE LEE CORPORATION BHD. [SSH] LANGIT MAKMUR SDN. BHD. [SSH]	28	66,580 66,580	31.709 31.709	15 Jun 2022 - 15 Jun 2022 23 Jun 2022 - 23 Jun 2022	WONG	MADAM YONG KWEE LIAN [SSH] KUMPULAN WANG PERSARAAN (DIPERBADANKAN) [SSH]	100 176	59,327 225,244	23.529 6.605
21 Jun 2022 - 21 Jun 2022	SPSETIA	EMPLOYEES PROVIDENT FUND BOARD [SSH]	418	246,130	6.05	21 Jun 2022 - 21 Jun 2022	WPRTS	EMPLOYEES PROVIDENT FUND BOARD [SSH]	75	262,713	7.704
20 Jun 2022 - 20 Jun 2022	SPSETIA	EMPLOYEES PROVIDENT FUND BOARD [SSH]	912	244,317	6.006	20 Jun 2022 - 20 Jun 2022	WPRTS	EMPLOYEES PROVIDENT FUND BOARD [SSH]	151	261,837	7.678
17 Jun 2022 - 17 Jun 2022	SPSETIA	EMPLOYEES PROVIDENT FUND BOARD [SSH]	230	243,404	5.983	16 Jun 2022 - 16 Jun 2022	WPRTS	EMPLOYEES PROVIDENT FUND BOARD [SSH]	500	263,686	7.733
16 Jun 2022 - 16 Jun 2022 15 Jun 2022 - 15 Jun 2022	SPSETIA SPSETIA	EMPLOYEES PROVIDENT FUND BOARD [SSH] EMPLOYEES PROVIDENT FUND BOARD [SSH]	771 1,492	242,618 241,847	5.964 5.945	15 Jun 2022 - 15 Jun 2022 21 Jun 2022 - 22 Jun 2022	WPRTS YEWLEE	EMPLOYEES PROVIDENT FUND BOARD [SSH] MR ANG LEE LEONG [DIR/CEO]	383 8,000	263,186 382,205	7.718
17 Jun 2022 - 22 Jun 2022	STRAITS	ANG TUN YOUNG [SSH]	671	70,417	7.982	21 Jun 2022 - 22 Jun 2022	YEWLEE	MR ANG LEE LEONG [SSH]	8,000	382,205	71.784
17 Jun 2022 - 17 Jun 2022	SUNREIT	EMPLOYEES PROVIDENT FUND BOARD [SSH]	-500	521,634	15.23	21 Jun 2022 - 22 Jun 2022	YEWLEE	MADAM CHEE WAI YING [DIR/CEO]	8,000	338,261	63.531
	SUNREIT	EMPLOYEES PROVIDENT FUND BOARD [SSH]	-102 760	521,948	15.24	21 Jun 2022 - 22 Jun 2022	YEWLEE	MADAM CHEE WAI YING [SSH]	8,000	338,261	63.531
15 Jun 2022 - 15 Jun 2022 21 Jun 2022 - 21 Jun 2022	SUNREIT	EMPLOYEES PROVIDENT FUND BOARD [SSH] MR LOO HOOI KEAT [SSH]	760 40	522,050 341,642	15.24 38.395	21 Jun 2022 - 22 Jun 2022 21 Jun 2022 - 22 Jun 2022	YEWLEE	MR ANG LEE SENG [DIR/CEO] MR ANG LEE SENG [SSH]	8,000	336,761 336,761	63.249
21 Jun 2022 - 21 Jun 2022	SWIFT	MR LOO HOOI KEAT [DIR/CEO]	40	341,642	38.395	22 Jun 2022 - 22 Jun 2022	YOCB	DATUK KAMALUDIN BIN YUSOFF [DIR/CEO]	26	104	0.07
21 Jun 2022 - 21 Jun 2022	SWIFT	DATO' GOPIKRISHNAN A/L N.S. MENON [DIR/CEO]	150	650	0.073	20 Jun 2022 - 20 Jun 2022	YOCB	DATUK KAMALUDIN BIN YUSOFF [DIR/CEO]	4	78	0.049
23 Jun 2022 - 23 Jun 2022	SYF	DATO: SRI CHEE HONG LEONG UP [SCHI	300	41,157	7.235	16 Jun 2022 - 17 Jun 2022	ZECON	DATUK HAJI ZAINAL ABIDIN BIN HAJI AHMAD [DIR/CEO]	7	63,353	42.982
23 Jun 2022 - 23 Jun 2022	SYF	DATO' SRI CHEE HONG LEONG JP [SSH]	300	41,157	7.235	16 Jun 2022 - 17 Jun 2022	ZECON	DATUK HAJI ZAINAL ABIDIN BIN HAJI AHMAD [SSH]	7	63,353	42.979





AXIATA GROUP BERHAD DIGI.COM BERHAD

The Board of Directors of Axiata Group Berhad (AXIATA) and Digi.Com Berhad (DIGI) announced in filings to Bursa Malaysia today that the parties have received a Notice of No Objection from the Malaysian Communications and Multimedia Commission to proceed with

the proposed merger of Celcom's and Digi's telco operations. The merger application for Celcom and Digi was submitted to MCMC in July 2021. The issuance of the Notice follows a substantive assessment of the proposed merger application, and due consideration of Axiata's and Digi's response to MCMC's Statement of Issues released earlier in April 2022.





The Notice signifies that MCMC does not object the proposed merger and that the parties to advance to the next phase of the proposed transaction.





CAPITALAND MALAYSIA REIT MANAGEMENT SDN. BHD.

The Board of Directors of CapitaLand Malaysia REIT Management Sdn. Bhd. (formerly known as CapitaLand Malaysia Mall REIT Management Sdn. Bhd.), the manager of CapitaLand Malaysia Trust (CLMT), wishes to announce that CapitaLand Malaysia Mall REIT Management Sdn Bhd has obtained approval from the Securities Commission Malaysia for the proposed change of shareholders/ shareholdings in CapitaLand Malaysia Mall REIT Management Sdn Bhd in which CapitaLand Investment Limited, currently holds 70% equity interest in the Company, will exercise a call option to acquire the remaining 30% equity interest in CMRM from Malaysian Industrial Development Finance Bhd. Upon completion of the Call Option, CMRM will become a whollyowned subsidiary of CapitaLand Investment Limited.



ELK-DESA RESOURCES BERHAD

The Board of Directors of ELK-Desa Resources Berhad (ELKDESA) wishes to announce that an indirect wholly owned subsidiary company, ELK-Desa Furniture Marketing Sdn Bhd had on 28 June 2022 entered into a Sale and Purchase Agreement to acquire a piece of freehold industrial land together with buildings erected thereon from Zhongxin Realty Sdn Bhd.

Upcoming IPO

5th July 2022	ORGABIO HOLDINGS BERHAD (ACE MARKET)
7th July 2022	SENG FONG HOLDINGS BERHAD (MAIN MARKET)
13th July 2022	INFOLINE TEC GROUP BERHAD (ACE MARKET)
18th July 2022	ECOSCIENCE INTERNATIONAL BERHAD (ACE MARKET)
5th Aug 2022	UNIQUE FIRE HOLDINGS BERHAD (ACE MARKET)

The information in the Investor Relations page is extracted from individual companies' announcements in www.bursamalaysia.com. The information on this page is provided as a service to readers. We assume no liability for damages resulting from or arising out of the use of such information. Whilst every effort is made to ensure accuracy, the information presented has been simplified for your reading pleasure. Readers are advised to read the original and complete filings on the Bursa Malaysia website at https://www.bursamalaysia.com/market_information/announcements/company_announcement

CAREER WITH US



ShareInvestor is a technology based company with a focus on Internet media and we have operations in Malaysia, Singapore and Thailand.

We are the market leader in providing a combination of market data, analysis and news on various platforms to traders and investors.

Our websites include <u>www.shareinvestor.com</u> and <u>www.bursastation.com</u>. More information about our products and services can be found at <u>www.shareinvestorholdings.com</u>

We're looking for Drupal Developers who will be in charge of front-end development and back-end/module development. This role requires expertise in PHP, HTML, CSS, JS, and an eye for design aesthetics. The candidates should be familiar and have a passion working with content management systems.

Interested candidates are encouraged to apply with full resume, present and expected salary and a recent photograph.

Please send these to hr.my@shareinvestor.com for processing. ShareInvestor regrets that only shortlisted candidates shall be notified.

Drupal Developers (2 vacancies)

Job Responsibilities:

- Active participation in all UI / UX decisions
- Contribute actively to the continuous development and maintenance of development projects
- Enhance Drupal development quality
- Provide solutions to issues and suggestions for improvements.
- Designing and implementing new features to the system
- Ensuring optimal performance

Required Skills:

- At least 3 years of Drupal Theming and Front-End Development experience
- Proficient in PHP, HTML5/XHTML, CSS, Javascript, jQuery, AJAX, XML, Ison
- Good Diploma/Degree in Computer Science/Computer Engineering.
- Experience working with Drupal's main modules, such as CTools, Views, Rules, Webform, and so on
- Ability to create custom Drupal modules
- Strong troubleshooting skills to fix bugs

Benefits:

- Career & growth opportunities
- Interesting projects
- Medical Insurance
- Incentives



CAREER WITH US

FRIDAY JUL 01, 2022 **Inveșt** | 40

ShareInvestor is a technology based company with a focus on Internet media and we have operations in Malaysia, Singapore and Thailand.

We are the market leader in providing a combination of market data, analysis and news on various platforms to traders and investors.

Our websites include <u>www.shareinvestor.com</u> and <u>www.bursastation.com</u>. More information about our products and services can be found at <u>www.shareinvestorholdings.com</u>

We are looking for Developers to join our team, in a challenging, yet fun and fulfilling environment. The successful applicants will leverage on the latest Internet technologies to help create financial applications and platforms for investors, listed companies and financial institutions. Fresh graduates are welcome to apply.

Interested candidates are encouraged to apply with full resume, present and expected salary and a recent photograph.

Please send these to hr.my@shareinvestor.com for processing. ShareInvestor regrets that only shortlisted candidates shall be notified.

Ruby on Rails Developer (1 vacancy)

Responsibilities:

- Develop quality web-based software modules on schedule with a focus on Ruby and Ruby on Rails applications.
- Explore and utilize the latest web-based technologies.
- Document design specifications, logic concepts and module description.
- Maintain and enhance existing web-based applications.

Requirements:

- Experience in web-based programming/scripting is essential.
 Candidate must be able to explain clearly technical aspects of his/her past experiences and projects.
- Passion for programming and desire to learn new languages like Go.
- Good Diploma/Degree in Computer Science/Computer Engineering.
- Able to work well in a team and be able to follow documentation and coding standards.
- Knowledge in any of the following would be an added advantage
 - Ruby and Ruby on Rails Framework
 - Javascript and jQuery library
 - Go
 - Perl

Application Developer (C++/STL) (1 vacancy)

Responsibilities:

- Deliver quality software modules on schedule.
- Document design specifications, conceptions, module description.
- Maintain and enhance existing applications.

Requirements:

- Passion for programming and desire to learn.
- Good Diploma/Degree in Computer Science/Computer Engineering.
- Skills in C++ is essential.
- Experience with Visual Studio, networking stack and Golang would be an advantage.
- Proactive, resourceful and self-motivated with strong analytical skills.
- Good interpersonal, written and communication skills.
- Able to work with little supervision.